




Journey in Grants Financial Management Essentials



Charting Your Pathway to Success

Session One Resource Packet

This resource packet contains practical tools, such as templates and planning sheets to help you get started on your grant financial management journey. Take notes using these resources to apply the concepts you learn during session one.



Tip: The DOJ Grants Financial Guide serves as the primary reference manual to assist OJP, award recipients in fulfilling their fiduciary responsibility to safeguard grant funds and ensure funds are used for the purposes for which they were awarded. Please also refer to this reference when you have questions.

Contents

Training and Technical Assistance Resource Centers	3
Additional Training Resources	
Grants Financial Management: Establish Your Backup System for Documentation	
Grant Financial Management: Key Terms to Know	9
Entity Planning: Internal Roles and Responsibilities	10
Federal Systems Roles and Responsibilities	11
Notes and Key Takeaways From Session One	



Training and Technical Assistance Resource Centers

We are here to support you (at no-cost) throughout your grant financial management journey.



Additional Training Resources

For additional information and resources, please visit the microsite listed below.

Office for Victims of Crime Financial Management Resource Center (OVC FMRC) ojp.gov/fmrc



Grants Financial Management: Establish Your Backup System for Documentation

This worksheet is designed to record examples of documentation that you may want to include in your entity's grants financial management folder. Use the tables as shown or document your own ideas.

Application Submission Phase				
Section Name	Document List			

Learn more about application submission at <u>justicegrants.usdoj.gov/training/training-application-submission</u>.



Budget Review Phase				
Section Name	Document List			

The Office of Justice Programs (OJP) provides a user-friendly, fillable Budget Detail Worksheet. The last tab on the tool includes a helpful example: ojp.gov/funding/apply/forms/ojp-budget-detail-worksheet.



Award Phase		
Section Name	Document List	

Learn more about award acceptance at justicegrants.usdoj.gov/training/training-award-acceptance.



Grant Administration Phase			
Section Name	Document List		

Learn more about award management at <u>justicegrants.usdoj.gov/training/training-award-management</u>.



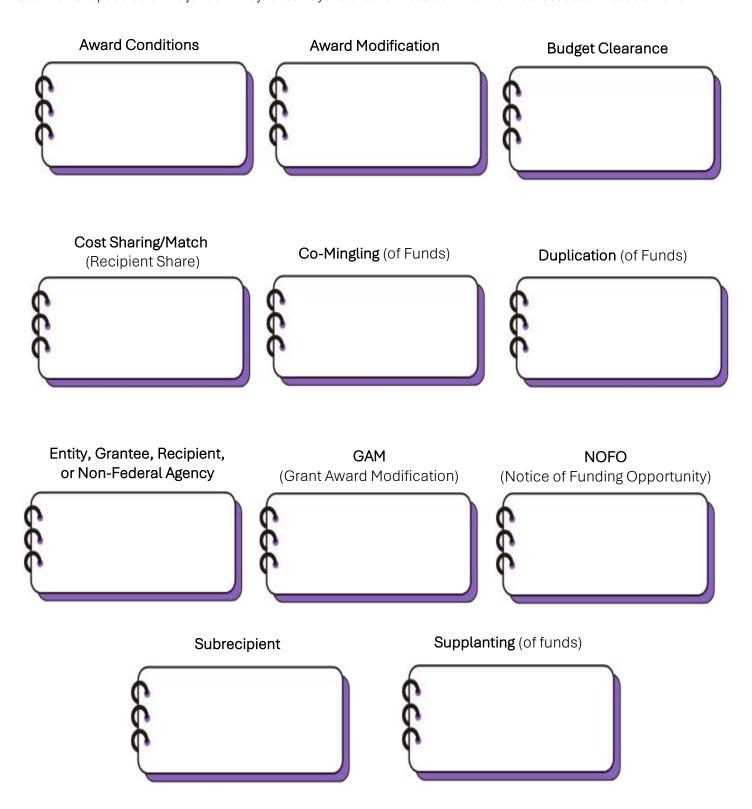
Closeout Phase		
Section Name	Document List	

Learn more about closeout at justicegrants.usdoj.gov/training/training-closeout.



Grant Financial Management: Key Terms to Know

Establishing a common language fosters meaningful conversations as the team collaborates on managing the grant. Use the note pads below to jot down key takeaways related to these common terms discussed in session one.



Entity Planning: Internal Roles and Responsibilities

There are three main classifications for internal roles when managing federal grants. Identification of ownership for these responsibilities is integral when developing internal policies and procedures to safeguard the funds received throughout the lifetime of the award. Use this planning worksheet to assign responsibilities within your entity.

Program

- Program is implemented as described and the goals of the grant are met
- · Milestones are reported as required
- Program reporting requirements are completed

Who is responsible?

Name of Person:

Notes:

Financial

- Revenues and expenditures throughout the grant period are tracked
- Financial reporting requirements are completed
- · Backup documentation is saved, as required

Who is responsible?

Name of Person:

Notes:

Administrative

- Required policies and procedures are developed and approved
- Contract and procurement requirements are followed
- Federal reporting is completed, as required
- Grant is tracked throughout the entire period of performance

Who is responsible?

Name of Person:

Notes:



Federal Systems Roles and Responsibilities

Each federal system (i.e., JustGrants, Grants.gov, ASAP, and SAM.gov) has its own unique requirements for role and responsibility delegation. Use this planning worksheet to assign who at your entity will be responsible for accessing each system. Note: It is highly recommended to designate a <u>back</u>up for all system roles as part of your internal policies and procedures.









DIAMD System Information

justicegrants.usdoj.gov/taxonomy/term/digital-identity-and-access-management-directory-diamd

System Requirements	Key Information	Who is Responsible?
The Digital Identity and Access Management Directory (DIAMD) is DOJ's secure user management system. It is where the entity administrator identifies who should be an entity user and what roles that user should possess. This enables those users to log in and take actions in the JustGrants and EEOP systems.	 Entity Administrator (EA) Each entity can have only one EA. Only the EA can make changes in DIAMD. The EA uses DIAMD to invite new entity users, and add and remove roles as needed. Once the EA invites new entity users, DIAMD sends an email to users with instructions to register and log in to JustGrants. 	Name of EA: Note: It is best practice to identify who your backup EA will be in case of staff change. Name of backup EA:



JustGrants System Information justicegrants.usdoj.gov/training/training-entity-management			
System Requirements	Key Information	Who is Responsible?	
There are six foundational roles created to ensure entity users have the authority and ability to conduct specific requirements and tasks.	 Entity administrator Application submitter Authorized representative Grant award manager Alternate grant award administrator Financial manager 	1	

ASAP System Information fiscal.treasury.gov/asap			
System Requirements	Key Information	Who is Responsible?	
The Automated Standard Application for Payments (ASAP) system requires seven assignments during the enrollment process.	 Initial point of contact Point of contact Head of organization Financial official Authorizing official Payment requestor Inquirer only 	1 2 3 4 5 6 7	


SAM.gov Information sam.gov				
System Requirements	Key Information	Who is Responsible?		
Federal awarding agencies can only make awards to entities with an active System for Award Management (SAM) account, which is required to apply for funding on grants.gov.	 Entity administrator Data entry Viewer 	1		





Notes and Key Takeaways From Session One

Documentation is critical and having backup data is essential for your grant administration activities. Use this planning page to document important takeaways to share with your entity. Confirm what is required for record keeping by viewing your Notice of Funding Opportunity, grant award file, and 2 CFR Part 200 (ecfr.gov/current/title-2/subtitle-A/chapter-II/part-200?toc=1).



Other notes fron	n today:			



The DOJ Grants Financial Guide serves as the primary reference manual to assist OJP award recipients in fulfilling their fiduciary responsibility to safeguard grant funds and ensure funds are used for the purposes for which they were awarded. Please also refer to this reference when you have questions.



202-572-9500

The Office for Victims of Crime Financial Management Resource Center (OVC FMRC) offers training and technical assistance to support OVC human trafficking and discretionary grantees. OVC FMRC services focus on enhancing financial management capacity.