If you have issues viewing or accessing this file contact us at NCJRS.gov. **United States General Accounting Office** 

+A(

Report to the Chairman, Subcommittee on Children, Family, Drugs, and Alcoholism, Committee on Labor and Human Resources, U.S. Senate

December 1993

# DRUG USE AMONG YOUTH

# No Simple Answers to **Guide Prevention**



9091

149091

#### **U.S. Department of Justice** National Institute of Justice

This document has been reproduced exactly as received from the person or organization originating it. Points of view or opinions stated in this document are those of the authors and do not necessarily represent the official position or policies of the National Institute of Justice.

Permission to reproduce this and the material has been Public Domain

U.S. General Accounting Office

to the National Criminal Justice Reference Service (NCJRS).

Further reproduction outside of the NCJRS system requires permission of the composite owner.

# GAO

#### United States General Accounting Office Washington, D.C. 20548

#### **Human Resources Division**

B-246366

December 29, 1993

The Honorable Christopher J. Dodd Chairman, Subcommittee on Children, Family, Drugs, and Alcoholism Committee on Labor and Human Resources United States Senate

Dear Mr. Chairman:

Although use<sup>1</sup> of illicit drugs and alcohol among adolescents has declined from the peak levels of the late 1970s and early 1980s, it remains widespread. The numerous social ills that often accompany drug and alcohol use continue to be a serious public policy concern throughout American society.

Based on your request, our objectives for this study were to (1) describe the prevalence of drug and alcohol use among various groups of young people; (2) describe the relationship between drug and alcohol use; (3) identify risk factors most related to drug and alcohol use by youth; (4) identify and describe federal programs aimed at drug risk factors; and (5) based on our analysis, describe what set of policies might constitute a reasonable prevention/intervention strategy.

### Background

Risk factors are conditions or characteristics which, when present, increase the probability of drug use. A risk factor approach to prevention seeks to alter conditions associated with drug use or to identify at-risk youth who may benefit from early intervention. It should be noted that the presence of a risk factor does not mean that drug use will in fact take place.

Of the hundreds of factors examined, researchers state that no single factor or set of factors has been found to explain drug use. Some researchers believe that drug use develops from the interaction of multiple risk factors and the numerous combinations of risk factors that occur. Several researchers have suggested that "...the number of factors an individual must cope with is more important than exactly what those factors are."<sup>2</sup> That is, it is not the specific risk factors themselves but the

<sup>1</sup>The term "use" includes the range of drug and alcohol involvement discussed in this report, including experimental use and abuse. (See "Background" for a discussion of use and abuse distinction.)

<sup>2</sup>Brenna H. Bry, Patricia McKeon, and Robert J. Pandina, "Extent of Drug Use as a Function of Number of Risk Factors," Journal of Abnormal Psychology, Vol. 91, No. 4 (1982), p. 277.

number of factors present for an individual that appears to be associated with use. For example, one study<sup>3</sup> found that more than half of those with seven or more risk factors reported using marijuana every day as compared to just 1 percent who reported no risk factors present.

In developing a strategy for analyzing data to determine risk factors, we faced a serious limitation—the lack of generally agreed-upon measures of drug use and drug abuse. Although researchers generally agree that there is a continuum of drug use, beginning with experimental use, moving to abuse and ending with dependence, they do not agree on how the points along the continuum should be determined. Generally, use refers to experimentation with or infrequent, irregular use of illicit drugs, whereas abuse encompasses some element of harm or maladaptive patterns of use but not dependence. Dependence occurs when physiological tolerance develops or when withdrawal symptoms occur if the drug is reduced or stopped, although psychological symptoms may occur without physiological symptoms.<sup>4</sup>

The use-abuse distinction is important because researchers suggest that the factors associated with use are likely to differ from those associated with abuse.<sup>5</sup> If this is true, then in theory strategies intended to prevent use should differ from those to prevent abuse. It may also be true that strategies aimed at preventing use may be ineffective at preventing abuse because they may be targeting different motivators. For example, prevention efforts that focus on resistance training may succeed in helping those who would have been encouraged to use drugs because of peer pressure; however, resistance training would be ineffective for young people who might engage in drugs or alcohol use to dull the pain from traumatic experiences.

<sup>3</sup>Michael D. Newcomb, E. Maddahian, and P.M. Bentler, "Risk Factors for Drug Use Among Adolescents: Concurrent and Longitudinal Analyses," <u>American Journal of Public Health</u>, Vol. 76, No. 5 (1986), pp. 525-531.

"Hills offers three broad definitions for three types of drinkers. The first group are those adults who experience few, if any, problems. The second group are abusers, that is, those who develop difficulties related to alcohol use because of poor judgment or lack of concern about damage to themselves or others. The third category of drinkers are those who are dependent on alcohol; dependence is characterized by four main features—tolerance, physical dependence, impaired control over regulating alcohol intake, and craving for alcohol.

<sup>5</sup>The distinction between experimental or casual use and abuse is important from a research perspective; it does not imply that preventing use is less important than preventing abuse.

## Scope and Methodology

To determine the current prevalence of drug use among young people, we reviewed research from two recent National Institute on Drug Abuse surveys, the National Household Survey on Drug Abuse and the High School Senior Survey (see app. I for descriptions). To describe the relationship between drug and alcohol use and to determine the characteristics and conditions associated with those who reported using marijuana,<sup>6</sup> those who reported using cocaine, and those who reported early drinking,<sup>7</sup> we analyzed data from the National Longitudinal Survey of Youth (NLSY) using multivariate analysis (see app. I for a description of NLSY). We tested seven models. For marijuana and for cocaine, we sought to determine factors associated with (1) whether or not the respondents had ever used. (2) whether first use occurred at an early or late age, and (3) whether or not those who had reported use in 1984 also reported use in 1988. We also tested another model that looked at factors associated with initiating weekly drinking at an early age among those who reported they had engaged in weekly drinking. We supplemented our analysis of the NLSY with reviews of other current research on risk factors. In addition, researchers in the field reviewed our work.

To identify drug abuse<sup>8</sup> prevention programs and the extent to which they stated risk factors in the criteria for funding, we performed a content analysis on descriptions of federal programs listed in the <u>Catalog of</u> <u>Federal Domestic Assistance</u> (see app. I for a description of our methodology). Our content analysis used a composite list of possible risk factors developed by the Office for Substance Abuse Prevention (OSAP) (see app. II). In addition, in collaboration with the Office of Technology Assessment, we convened a workshop of federal substance abuse prevention officials to gain a broad overview of their current work and the extent to which their programs address risk factors (see app. III for a list of the participants). We also discussed the issues in this report with selected prevention professionals.

We did our work between April 1992 and July 1993 in accordance with generally accepted government auditing standards.

<sup>6</sup>Respondents were asked about marijuana or hashish use. In this report, we refer to any cannibus use as use of marijuana.

<sup>7</sup>Beginning to drink on a weekly basis before age 15.

<sup>8</sup>Abuse tends to be used as an inclusive term by federal prevention programs; no distinction is made between use and abuse. Generally, all use is considered abuse.

### **Results in Brief**

While fewer adolescents report alcohol and illicit drug use in current surveys<sup>9</sup> than in past years, adolescents still report use. Overall, adolescent use of alcohol and/or drugs cuts across all socioeconomic and demographic groups. Generally speaking, available data from national surveys show little difference in illicit drug use and underage drinking by minority youth and white youth.

Alcohol remains the drug of choice among adolescents, with more than 57 percent of high school seniors reporting current use. In addition, our analysis of the NLSY found that those who began to drink weekly before the age of 15 were more likely to use marijuana, more likely to use cocaine, and more likely to begin use of each of those drugs at an early age.

Our analyses of the NLSY identified some risk factors. We found that delinquency was significantly associated with the use of marijuana, the use of cocaine, and the use of those drugs over time. Early alcohol use was associated with early use of marijuana and with early cocaine use. While the causes of drug use cannot be determined, delinquency and early alcohol use serve as indicators of youth who are at risk of engaging in illegal drug use. However, our findings appear to contradict the perception that drug use is associated with poverty or inner cities; we found no statistically significant differences based on either poverty or urban/rural residence.

The federal government funded 19 substance abuse prevention programs in 1992; another 40 programs allowed funds to be used for substance abuse prevention in broader program objectives. Most substance abuse prevention programs are targeted toward risk factors. Of the 19 prevention programs, our analysis indicates that 11 programs target youth engaged in substance use and 6 programs target delinquency.

Risk factor research reveals no simple answers to explain why young people use alcohol and/or drugs; no evidence exists that if prevention efforts were targeted to just a few conditions, we could prevent most adolescents from experimenting with or abusing alcohol or drugs. Our analyses suggested that the factors associated with the larger population who has used drugs at least once are likely to differ from the factors associated with a smaller group who may have been involved with drugs over time. These findings suggest that further research that separates use

<sup>&</sup>lt;sup>9</sup>National Institute on Drug Abuse's National Household Survey on Drug Abuse and the High School Senior Survey. As noted in our report, Drug Use Measurement: Strengths, Limitations, and Recommendations for Improvement (PEMD-93-18, June 25, 1993), these surveys are likely to report low estimates of use since they rely on self-reports.

from abuse might provide information to develop more targeted prevention approaches.

Neither our work nor other risk factor research to date can provide answers for the optimum mix of prevention programs and strategies. A consensus seems to be emerging among experts that approaches to prevention that are comprehensive, community based, and collaborative hold the most promise for successful outcomes.

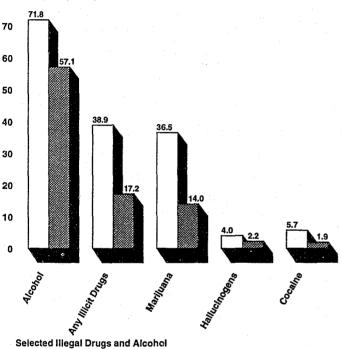
## GAO Analysis

#### Many Young People Still Use Alcohol and Drugs

Although rates of use have generally declined since the peak levels of the late 1970s and early 1980s, the National Institute on Drug Abuse (NIDA) national surveys<sup>10</sup> still found considerable underage drinking and use of illicit drugs by young people in 1990 (see fig. 1).

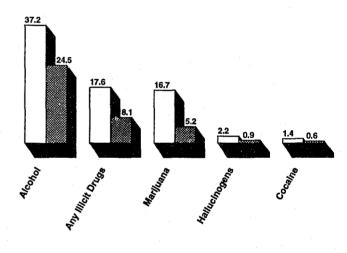
<sup>10</sup>These surveys are based on self-reports of drug use; self-reported data of illegal behaviors are likely to be under-reported.

Figure 1: National Surveys Show Decline in Adolescent Drinking and Drug-Taking Between 1979 and 1990



National Survey of High School Seniors





National Household Survey on Drug Abuse, Ages 12 to 17

Note 1: Substance use rates are higher in the high school seniors survey possibly because it covers an older population than the household survey data for adolescents.

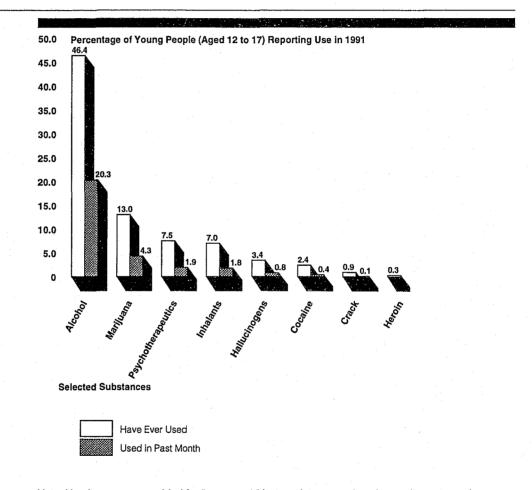
Note 2: Illicit drugs include marijuana, hallucinogens, cocaine as well as other drugs such as inhalants and psychotherapeutics.

Sources: NIDA, National Household Survey on Drug Abuse: Main Findings 1990, 1991. NIDA, Drug Use Among American High School Seniors, College Students and Young Adults, 1975-1990, Volume I, 1991.

In 1991 about 13 percent of the young people aged 12 to 17 had used marijuana at least once and 4 percent reported use in the past month.



Psychotherapeutics<sup>11</sup> and inhalants had been used at least once by 7 percent of the young people, and about 2 percent reported use in the past month. Cocaine had been used at least once by 2 percent of the youth, and less than 0.5 percent reported use in the past month (see fig. 2).



Note: Heroin use was provided for "ever used," but no data were given for use in past month.

Source: NIDA, National Household Survey on Drug Abuse: Population Estimates 1991, 1991.

Although the focus of the federal drug war has been on illicit drug use, underage drinking was a more prevalent practice according to the survey data. NIDA describes alcohol as "the most frequently used drug in the

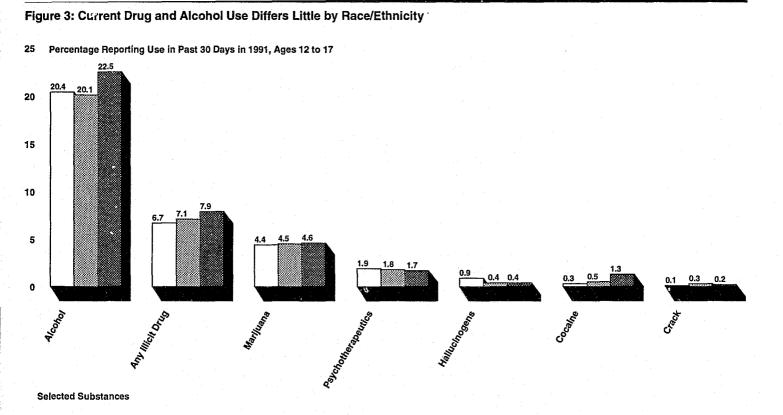
<sup>11</sup>This refers to nonmedical use of any prescription-type stimulant, sedative, tranquilizer, or analgesic.

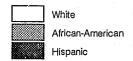
Figure 2: Young People Are Most Likely to Use Alcohol; Marijuana Is Most Commonly Used Illicit Drug United States." More than 46 percent of youth aged 12 to 17 and about 90 percent of high school seniors reported having used alcohol at least once. NIDA found that about one-fourth of those aged 12 to 13 had used alcohol at least once, and 8 percent reported using it in the past month.

Specific Drug Use Varies, but Use Cuts Across Demographic Groups

NIDA'S National Household Survey on Drug Abuse found little difference in overall current drug use among whites, African-Americans, and Hispanics (see fig. 3). The High School Seniors Survey (HSSS) found use among all groups.<sup>12</sup> Unlike the National Household Survey, the HSSS collected data on Native Americans. They found Native Americans tended to have the highest prevalence rates for most illicit drugs, followed by whites.

<sup>&</sup>lt;sup>12</sup>Gerald G. Bachman et. al. "Racial/Ethnic Differences in Smoking, Drinking, and Illicit Drug Use Among American High School Seniors, 1976-89," <u>American Journal of Public Health</u>, Vol. 81, No.3 (1991), pp. 372-377.





Source: NIDA, National Household Survey on Drug Abuse: Population Estimates 1991, 1991.

Drug use existed in all demographic groups, although it varied somewhat by group and type of substance. A few examples help illustrate the variation. Boys aged 12 to 17 were more likely to use cocaine, while girls aged 12 to 17 were more likely to use psychotherapeutics. Boys were more likely than girls to have drunk alcohol in the month before the survey and to have engaged in heavy drinking.

Alcohol Use Is Associated With Drug Use	Our analyses showed that early use of alcohol and h associated with marijuana use and cocaine use. (See	e fig. IV.1 in app. IV for
	details.) Those who had begun to drink before age 1 use marijuana or cocaine and to begin using these s	
	who had drunk heavily in 1988 were more likely to r or cocaine over time. It is unclear, however, whethe	eport use of marijuan
	caused subsequent illicit drug use; that is, other root explain early use of alcohol and drugs. Early initiati	t causes may exist tha on into alcohol use
	may serve as a possible "indicator" of youth at risk o	of drug use.
Risk Factors: A Few Emerge	Our analysis showed that the factors in our models ways, although a few general observations are possi app. IV for details.)	
	Delinquency: Young people who reported engaging i	
	delinquent activities in 1979 and 1980 were more lik marijuana or cocaine; delinquency was also significa marijuana use over time and with cocaine use over t	antly associated with
	activities included running away from home, truanc violence, and theft. Underlying factors, however, ma	y, fighting and
	<ul><li>both drug use and delinquent activities.</li><li>Religiosity: Those who had not attended religious set</li></ul>	rvices in the year
	before the 1979 survey were more likely to have use cocaine. However, it is not clear whether this variab	le is measuring
	spirituality or capturing some dimension of family li with the community, or reduced free time.	fe, values, bonding
	Equally important are those factors that were not sigmultivariate analysis. For example, those who were	in poverty in 1979
	were no more likely to have used marijuana or coca at a younger age, or to have used drugs over time the near Similarly, these living in much areas were just	an those who were no
	poor. Similarly, those living in rural areas were just a marijuana or cocaine as those in urban areas.	as likely to have used

<sup>13</sup>For purposes of the NLSY analysis, heavy drinking is defined as having six or more drinks on six or more occasions in the month before the survey. This is different from NIDA's definition of five or more drinks on 5 or more days in the past month because NLSY coded the data differently.

### Risk Factors Not the Same for Those Who Used Drugs at Least Once as for Those Who Used in 1984 and 1988

Our analysis of NLSY data showed that the factors associated with having ever used marijuana or having ever used cocaine were generally different from factors associated with the use of these drugs over time. (See fig. IV.1 in app. IV for details.) Factors significantly associated with having used marijuana at least once and with having used cocaine at least once included

- delinquency,
- living in a high-crime area,
- living in a household without two parents at age 14,
- · having an alcoholic parent,
- low religiosity,
- early use of cigarettes, and
- early drinking.

However, few of these factors were significant for marijuana use over time. Of these factors, only two—living in a household without two parents at age 14 and engaging in three or more delinquent activities—were related to marijuana use in the 1984 and 1988 surveys. Of these factors, only involvement in delinquent acts was significantly associated with having used cocaine at least once and with having used cocaine in 1984 and 1988.

Within a risk factor, such as race, the results differed for having used at least once and use over time. For example, whites were more likely than African-Americans to have used cocaine at least once. But of those respondents who reported cocaine use in 1984, African-Americans were more likely than whites to report cocaine use again in 1988.

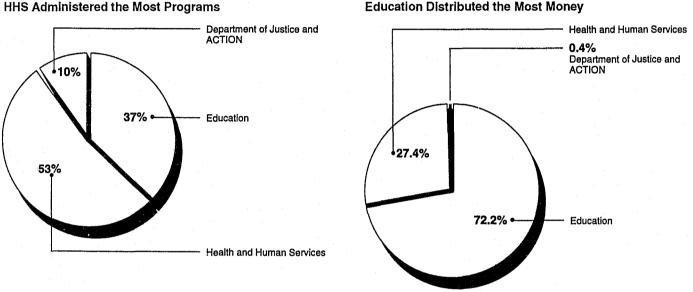
Our analysis showed that few factors were significantly associated with either marijuana or cocaine use over time. This suggests that factors other than those tested may be more important. Recent risk factor research suggests that early family experiences, especially physical, emotional, or sexual abuse, are important factors.<sup>14</sup> Availability of substances has also been suggested as another important factor. However, these factors were not present in the NLSY survey and therefore were not included in our models. In addition, multiple contextual factors may be interacting in ways that models such as ours cannot discern. Some researchers have

<sup>&</sup>lt;sup>14</sup>Bayatpour, Mahin, Robert D. Wells, and Susan Holford, "Physical and Sexual Abuse as Predictors of Substance Use and Suicide Among Pregnant Teenagers," <u>Journal of Adolescent Health</u>, Vol. 13, No. 2 (1992), pp. 128-132 and Dembro, Richard et al. "Physical Abuse, Sexual Victimization and Illicit Drug Use: A Structural Analysis Among High Risk Adolescents," <u>Journal of Adolescence</u>, Vol. 10 (1987), pp. 13-33.

	B-246366
	suggested that the total number of factors, rather than any specific factor, contributes to drug use and abuse.
The Federal Government Supports Many Prevention Programs	In 1992 the federal government administered 19 programs <sup>15</sup> that specifically support substance abuse prevention, as described in the <u>Catalog of Federal Domestic Assistance</u> . (See table V.1 in app. V for details.) These programs awarded about \$880 million in fiscal year 1992 to state and local government agencies and nonprofit groups to develop and operate substance abuse prevention programs. The Departments of Health and Human Services (HHS) and Education administered 17 of these programs; the Department of Justice and ACTION administered the remaining two. HHS administered the most programs, while Education distributed the most money (see fig. 4).

<sup>15</sup>As of 1993, there were 17 programs.





**HHS Administered the Most Programs** 

Note 1: Total funding was \$880 million.

Note 2: A total of 19 programs funded only substance abuse prevention.

Source: Catalog of Federal Domestic Assistance.

The Department of Education's programs tend to be directed at the general youth population. A major program is the Drug-Free Schools and Communities State Grants program, with funding of \$546.9 million in fiscal year 1992. HHS programs are more often directed at high-risk youth groups, including the High Risk Youth Program,<sup>16</sup> Community Youth Activity Program block grants, and the Drug Abuse Prevention Program for Runaway and Homeless Youth.

### **Other Federal Prevention** Funding

Federal assistance is also available through 40 other programs that enable funds to be used for substance abuse prevention activities within broader programs objectives. (See app. V for details.) For example, the Project

<sup>16</sup>The program provides demonstration grants for the prevention of alcohol and other drug abuse among high-risk youth.

	B-246366
	Grants for Health Services to the Homeless is designed to address other individual or community needs as well as substance abuse. Similarly, the Juvenile Justice and Delinquency Prevention Special Emphasis Program supports projects to prevent and control juvenile delinquency by addressing behaviors that contribute to delinquency, including substance abuse.
Most Federally Supported Substance Abuse Programs Target At-Risk Youth	We found that more than half of the 19 federal substance abuse prevention programs are aimed at addressing risk factors identified in OSAP's composite list of possible risk factors. (See fig. II.1 in app. II.) Figure 5 shows categories of risk factors addressed by each of these programs. Eleven of these programs focus on behavioral factors such as delinquency and prior substance use. One-third focus on family factors. Some programs target multiple factors. For example, HHS's High-Risk Youth Program Demonstration Grants are available for a wide variety of risk factors, giving local communities flexibility in targeting for their specific needs.

Figure 5: Majority of Prevention Programs	s Cited Ri	sk Factor	S						
Program name	Economic/environmental factors	Family factors	Biologica//constitutional vulnerability factors	Social/peer factors	Psychological factors	Behavioral factors	Minority group status	Other factors Indicated but could not be specifically identified	No risk factors specified/ could not be determined
Public Education on Drug Abuse Information									
Drug Alllance									
Drug-Free Schools and Communities—National Programs									
Drug-Free Schools and Communities— State Grants	·							۲	
Drug-Free Schools and Communities— Regional Centers									•
Drug-Free Schools and Communities—School Personnel Training	۲							•	
Drug-Free Schools and Communities—Emergency Grants						٠		٠	· · · · · · · · · · · · · · · · · · ·
Training Programs for Educators—Alcohol Abuse		•		:		۲		•	
Counselor Training									۲
Demonstration Grants for the Prevention of Alcohol and Other Drug Abuse Among High-Risk Youth	۲		٠	٠	•	۲	•		
Demonstration Grants on Model Projects for Pregnant and Postpartum Women and Their Infants		۲	•			۲		•	
Community Youth Activity Demonstration Grants						۲		٠	
Community Youth Activity Block Grants				· · · · · ·		•		٠	
Conference Grant (Substance Abuse)									•
Community Partnership Study Demonstration Grant									۲
Drug Abuse Prevention Program for Runaway and Homeless Youth		•				۲			
Drug Abuse Prevention and Education Relating to Youth Gangs		۲				٠	-		<u></u>
Communication Programs Almed Toward the Prevention of Alcohol and Other Drug Problems	· · · · · · · · · · · · · · · · · · ·					•			
Comprehensive Residential Drug Prevention and Treatment Projects for Substance-Using Women and Their Children		•				•		•	
Total	3	6	2	1	1	11	1	9	7
					•				

#### Figure 5: Majority of Prevention Programs Cited Risk Factors

	The specific risk factors most frequently cited in federal grant program descriptions were
	• early or other substance use or abuse (11 programs, 1 of which targets
	only alcohol use);
	<ul> <li>involvement in delinquency or violent and antisocial acts (6 programs); and</li> </ul>
	<ul> <li>alcohol and drug dependency of parents (3 programs).</li> </ul>
	Other federal programs that do not support substance abuse prevention
	services nevertheless do address possible risk factors identified in the
	Anti-Drug Abuse Act of 1986. We identified 124 such programs in the
	Catalog of Federal Domestic Assistance, including
	wa's Haad Start, which addresses the aconomically disadventaged
	<ul> <li>HHS'S Head Start, which addresses the economically disadvantaged, including the disabled.</li> </ul>
	including the disabled; • HHS's Social Services Block Grant, under which grantees can address
	• His s social services block orant, under which grantees can address physically, psychologically, or sexually abused individuals, and the
	economically disadvantaged; and
	<ul> <li>the Department of Justice's Juvenile Justice and Delinquency Prevention</li> </ul>
	State Formula Grants, which address involvement in juvenile delinquency.
	State I official official, which address involvement injuverine demiquency.
	To the extent that the risk factors addressed by these programs are related
	to youth substance abuse, they may also help prevent youth substance
	abuse.
·	
A Variety of Prevention	Some researchers believe that prevention approaches in which many
Approaches Are Being	different segments of a community are mobilized in unison—sometimes
Used	referred to as "comprehensive" approaches—have promise. One example
obcu	of a program taking this approach is the Midwestern Drug Abuse
	Prevention Research Project, <sup>17</sup> which involves schools, parents, and the
	community. Activities promoted by the program include resistance
	training in the schools, homework assignments encouraging parents to
	establish family rules concerning substance use, development and
	dissemination of materials for mass media campaigns, encouragement and
	support from community leaders for healthy and rewarding activities for
	young people, and policy changes such as implementing laws to prohibit
	smoking in public places and the sale of alcohol to minors.

<sup>17</sup>The two sites for this project are Kansas City (Kansas and Missouri), and Indianapolis, Indiana.

	The 19 federal substance abuse prevention programs support a variety of prevention approaches. (See fig. V.1 in app. V.) These approaches include education, peer counseling, resistance training, family counseling, and community media campaigns. Many of the programs support multiple approaches.
Right Combination of Programs Unknown	Our analysis leads us to agree with other researchers who concluded that "Current knowledge about the risk factors for drug abuse does not provide a formula for prevention, but it does point to potential targets for preventive intervention." <sup>18</sup>
GAO Observations	Alcohol is the substance young people use most frequently. Our analysis suggests that (1) a connection between early alcohol use seems to exist with early use of marijuana and cocaine and (2) a connection between heavy drinking and continued use of marijuana and cocaine seems to exist among young adults. These connections suggest that addressing underage alcohol use should be considered along with addressing drug use in developing substance use and abuse prevention strategies.
	The federal government currently funds a combination of prevention programs aimed at all youth and programs more narrowly targeted to those youth at higher risk of substance use. If we had found a few factors associated with most of the alcohol and drug use among young people, we could have offered advice on what that combination ought to be. However we found no simple answers to guide prevention efforts. Current prevention efforts do address the risk factors that we identified. Developing policies that enable local decisionmakers to direct efforts at those risk factors prevalent in their communities is a possible approach to prevention based on current knowledge.

<sup>18</sup>J. David Hawkins, Richard F. Catalano and Janet Y. Miller, "Risk and Protective Factors for Alcohol and Other Drug Problems in Adolescence and Early Adulthood: Implications for Substance Abuse Prevention," <u>Psychological Bulletin</u>, Vol. 112, No. 1 (1992), p. 65. Unless you publicly announce its contents, we plan no further distribution of this report until 30 days from the date of this letter. At that time we will send copies of this report to the Secretary of Health and Human Services, the Secretary of Education, and other interested parties. We also will make copies available to others on request. Please call me at (202) 512-6807 if you or your staff have any questions concerning the report. Major contributors to this report are listed in appendix VI.

Sincerely yours,

Minal

Gregory J. McDonald Director, Human Services Policy and Management Issues

# Contents

Letter		1
Appendix I Objectives, Scope, and Methodology	Objectives Limitations Prevalence of Alcohol and Drug Use Risk Factor Analyses Description of NLSY Advantages of NLSY Limitations of NLSY Prevention Programs	24 24 24 25 26 26 27 27
Appendix II Possible Risk Factors		29
Appendix III Participants in Federal Substance Abuse Prevention Program Workshop, January 1993		31
Appendix IV Multivariate Analysis of NLSY	Scope Methodology Independent Variables Included in the Risk Factor Models Interpreting Logistic Regression Results of the Multivariate Analysis	32 32 32 34 36 40
Appendix V Identification and Analysis of Federal Assistance Programs for Substance Abuse Prevention	Scope and Methodology Nineteen Federal Programs Support Substance Abuse Prevention Forty Additional Programs May Have Substance Abuse Prevention Activities Programs Most Often Provide Services to Individuals Most Substance Abuse Prevention Services Are Funded by Project Grants	45 45 46 48 50 50

	Contents	
	Most Prevention Programs Address One or More Specific Risk	51
	Factors	
	Federal Programs Assist a Wide Variety of Prevention	52
	Approaches	
Appendix VI		55
Major Contributors to		
This Report		
Bibliography		56
Related GAO Products	and a construction of the	63
Related One i roduets		· · · · · · · · · · · · · · · · · · ·
Tables	Table IV.1: Dependent Variables in the Various Logistic Models	33
	Table IV.2: Definitions of the Independent Variables	35
	Table IV.3: Bivariate Analysis: Variables in Logistic Models	42
	Table V.1: Substance Abuse Prevention Programs in Fiscal Year1992	46
	Table V.2: Most Federal Prevention Programs Support Services to         Individuals	50
	Table V.3: Most Federal Prevention Programs Are Project Grants	50
Figures	Figure 1: National Surveys Show Decline in Adolescent Drinking	6
1 iguies	and Drug-Taking Between 1979 and 1990	
	Figure 2: Young People Are Most Likely to Use Alcohol;	7
	Marijuana Is Most Commonly Used Illicit Drug	•
	Figure 3: Current Drug and Alcohol Use Differs Little by	9
	Race/Ethnicity	. J
	Figure 4: HHS and Education Administered the Most Programs	13
		15
	Figure 5: Majority of Prevention Programs Cited Risk Factors	
	Figure 5: Majority of Prevention Programs Cited Risk Factors Figure II.1: Possible Risk Factors	15 30 38
	Figure 5: Majority of Prevention Programs Cited Risk Factors Figure II.1: Possible Risk Factors Figure IV.1: Logistic Results: Odd Ratios	30 38
	Figure 5: Majority of Prevention Programs Cited Risk Factors Figure II.1: Possible Risk Factors	30

### Abbreviations

HHS	Department of Health and Human Services
HSSS	High School Senior Survey
NHSDA	National Household Survey on Drug Abuse
NIDA	National Institute on Drug Abuse
NLSY	National Longitudinal Survey of Youth
OSAP	Office for Substance Abuse Prevention
PATH	Projects for Assistance in Transition from Homelessness
SAMSA	Substance Abuse and Mental Health Services Administration

Appendix I

# Objectives, Scope, and Methodology

Objectives	Our objectives for this study were to (1) describe the prevalence of drug and alcohol use among various groups of young people; (2) describe the relationship between drug and alcohol use; (3) identify risk factors most related to drug and alcohol use by youth; (4) identify and describe federal programs aimed at drug risk factors; and, (5) based on our analysis, describe what combined policies might constitute a reasonable prevention intervention strategy.
Limitations	Research about drug and alcohol use among young people has several limitations that affected our analyses. First, most studies rely on self-reported data. Because drug use and underage drinking are illegal, low estimates of use are likely. Second, because rates of drug use in specific localities may vary from national findings, interpreting risk factors based on national surveys must be done cautiously. In addition, different surveys may systematically exclude specific subpopulations. Finally, it is difficult to determine causality because it is not always possible to determine which behavior came first. In addition, not all the variables needed to eliminate all other possible explanations of alcohol and drug use are in the data sets.
Prevalence of Alcoho and Drug Use	We used two national surveys sponsored by the National Institute on Drug Abuse to describe the prevalence of drug and alcohol use among young people. One was the National Household Survey on Drug Abuse, a national sample of more than 32,500 noninstitutionalized civilians aged 12 and older in the United States in 1991. We used only the data for adolescents—those aged 12 to 17. The sampling design systematically excluded those with no fixed address (for example, the homeless not in shelters); military personnel; and those in institutions, such as jails. The surveys collected data through interviews.
	The second survey was the High School Seniors Survey, also called Monitoring the Future project. This is a nationally representative sample of high school seniors conducted every spring, which comprised about 15,600 randomly selected people in 1990. Respondents completed self-administered questionnaires. The survey systematically excludes those who drop out of school before completing their senior year.
	The household survey estimates of drug use tended to be lower than those from the High School Senior Survey. A possible explanation is that the

	Appendix I Objectives, Scope, and Methodology
	high school seniors are an older population and therefore more likely to have used drugs.
Risk Factor Analyses	We analyzed data from the National Longitudinal Survey of Youth (see description that follows) to (1) describe the relationship between drug an alcohol use and (2) determine the risk factors associated with those who reported using marijuana and for those who reported using cocaine. We used multivariate analysis to examine the relationship between potential risk factors and the probability of drug use using seven different models. (See app. IV for details and results.)
	Our multivariate analysis separately examined the use of marijuana, cocaine, and alcohol because the factors related to one substance might not be the same for other substances. For marijuana, we developed one model that included all respondents and whether they used marijuana. Since research suggested that early use of marijuana is associated with us of other drugs, we developed a second model that allowed us to determine factors associated with whether the first use occurred before age 15 or at age 15 or older. In this model we included only respondents who reported marijuana use. A third model included only those who had reported use in 1984 to determine factors associated with use in 1988. Because many people try drugs but do not engage in use over time, it was important to have separate analyses for those who had ever used drugs from those who had reported use at two points in time. While this model represents a different point along a theoretical drug use continuum, we did not define this model as abuse. <sup>1</sup> We tested three similar models for cocaine. Finally,
	we tested another model that looked at factors associated with weekly drinking at a younger age among those who reported they had engaged in weekly drinking. We developed this model because research suggested that early drinking was a correlate of marijuana or cocaine use.
	Our multivariate models included demographic variables (gender, race, and geographic location); economic and environmental variables (poverty status in 1979, unemployment rate of area, and crime rate of area); individual behavior variables (delinquent activities, religiosity); family variables (family structure at age 14, having an alcoholic parent); and substance use history (age when cigarette smoking, weekly drinking, or marijuana use began; current heavy drinking).

<sup>&</sup>lt;sup>1</sup>While this is an imperfect measure, it does separate out a smaller group engaged in use over time in contrast to those who used in 1984 but did not report use in 1988.

Description of NLSY	Our multivariate analysis was based on data from NLSY, a national survey funded by the Department of Labor's Bureau of Labor Statistics designed to represent the population of youth born in the United States between 1957 and 1964. The initial NLSY interviews were conducted in 1979 when the persons selected for the survey were 14 to 21 years old. Follow-up interviews have been conducted annually since 1979 to collect data on trends over time.
	In 1979 the NLSY's sample comprised 11,406 people selected from two groups: (1) a cross-sectional sample designed to represent noninstitutionalized civilians as of January 1, 1979, and (2) a supplemental sample designed to oversample civilian Hispanic, African-American, and economically disadvantaged white youth. <sup>2</sup> A complex sampling procedure was used.
	Although the primary impetus for NLSY was to collect information on labor market experiences of young people, questions about drug and alcohol use were asked during several survey years. We used these questions to develop our dependent variables on marijuana and cocaine use and early use of alcohol. (See app. IV for more details.) Because this is a longitudinal data set, we were able to use a variety of independent variables gathered over time.
	Our analysis was based on the sample of approximately 10,500 people who were interviewed in the 1988 NLSY. <sup>3</sup> We analyzed this group because 1988 was the most recent year available for which the survey contained questions about drug use. To provide information that reflected national 1988 totals, we used 1988 sampling weights that were provided for each case in the NLSY data tape. In addition, we based statistical significance tests on a computer procedure that accounted for the complex sampling design of NLSY.
Advantages of NLSY	NLSY has several advantages for the purposes of our study. It is a large national sample, with oversampling of particular subpopulations (minority and poor). While the NLSY is not generalizable to today's young people because this sample was drawn from young people in 1979, these data provide a rich source of information about youth during the peak years of
	<sup>2</sup> African-Americans, Hispanics, and disadvantaged whites were overrepresented in the sample so that their numbers would be large enough to provide reliable information about these groups.

<sup>&</sup>lt;sup>3</sup>The number of cases included was smaller than the initial 1979 sample because of attrition.

	Appendix I Objectives, Scope, and Methodology
	objectives, scope, and methodology
· · · · · ·	
	the drug epidemic. <sup>4</sup> It is longitudinal, which enabled us to look at drug use behavior of individuals over time. It allowed us to look at factors associated with both those who used drugs and stopped as well as those who used drugs over time. The annual surveying also allows us to correct for some underreporting that may have occurred because of respondents' forgetting drug use in earlier years. By referring to earlier surveys, we could include those who said "yes" to using drugs in earlier surveys even though they said "no" in the 1988 survey. Lastly, NLSY includes a wide variety of variables asked at different times during the 10 years. For example, NLSY asked questions about delinquent activities, family structure, self-esteem, financial status, educational attainment, and marital status, as well as demographic information. As a result, NLSY provides a potentially rich source of data for examining many possible variables that may be related to an individual's involvement with drugs.
Limitations of NLSY	NLSY also has some limitations. For example, it relies on self-reported data, which are likely to result in low estimates of use. In addition, although longitudinal data provide a way to look at behavior over time, they may not reflect the behavior of current youth. Social or historical factors may have affected this NLSY cohort that may not be present now. Hence, we cannot generalize to the current population of youth based on these data. Another limitation of using existing data is that they may not contain all the variables that may be correlated with drug use. Our analysis is limited to the data as collected by NLSY.
Prevention Programs	To identify substance abuse <sup>5</sup> prevention programs and the extent to which they stated risk factors in the criteria for funding, we performed a content analysis on descriptions of federal programs listed in the <u>Catalog of</u> <u>Federal Domestic Assistance</u> . (See app. V for details and results.) Our content analysis used a composite list of possible risk factors, shown in appendix II, developed by the Office for Substance Abuse Prevention. While our analysis was limited by the detail and accuracy of the program descriptions in the catalog, it does provide an overview of federally funded prevention activities in a single, easily accessible source. We also identified other programs in the catalog that were not aimed at preventing substance abuse but did provide interventions for high-risk youth as defined by the risk factors specified in the Anti-Drug Abuse Act of 1986.
	<sup>4</sup> Generally, this period covered the late 1970s to early 1980s.

<sup>&</sup>lt;sup>5</sup>Substance abuse is how most federal prevention programs are labeled. The use/abuse distinction is not acknowledged; substance is the term of choice, since it may include alcohol and cigarettes.

Because we identified more than 60 possible risk factors, we limited the analysis of programs not aimed at substance abuse prevention to the risk factors specified in the Anti-Drug Abuse Act of 1986. This was because they encompass the risk factors we found to be strongly associated with substance abuse and because of the emphasis the Congress placed on them. In addition, in collaboration with the Office of Technology Assessment, we convened a workshop of federal substance abuse prevention officials to gain a broad overview of their current work and the extent to which their programs address risk factors. (See app. III for a list of the participants.) In addition, we discussed the issues in this report with selected prevention professionals.

# Appendix II Possible Risk Factors

Researchers have examined a wide variety of characteristics and conditions to determine which ones increase the likelihood of drug use among adolescents. Figure II.1 shows many of the most widely examined possible risk factors. Not all, however, have been consistently found to be risk factors.

#### Appendix II Possible Risk Factors

#### Figure II.1: Possible Risk Factors

Environmen	Poverty Living in an economically depressed area with • high unemployment • inadequate housing • poor schools	<ul> <li>inadequate health and social services</li> <li>high prevalence of crime</li> <li>high prevalence of illegal drug use</li> </ul> Minority status involving <ul> <li>racial discrimination</li> <li>culture devalued in American society</li> </ul>	<ul> <li>differing generational levels of assimilation</li> <li>cultural and language barriers to getting adequate health care and other social services</li> <li>low educational levels</li> <li>low achievement expectations from society</li> </ul>
Environment	Alcohol and other drug dependency of parent(s) Parental abuse and neglect of children Antisocial, sexually deviant, or mentally ill parents High levels of family stress, including financial strain Large, overcrowded family	Unemployed or underemployed parents Parents with little education Socially isolated parents Single female parent without family/other support Family instability High level of marital and family conflict and/or family violence	Parental absenteeism due to separation, divorce, or death Lack of family rituals Inadequate parenting and low parent/child contact Frequent family moves
Vulnerability of the Child	Child of an alcohol or other drug abuser Less than 2 years between the child and its older/younger siblings Birth defects, including possible neurological and neurochemical dysfunctions	Neuropsychological vulnerabilities Physically handicapped	Physical or mental health problems Learning disability
Behavior Problems	Aggressiveness combined with shyness Aggressiveness Decreased social inhibition Emotional problems Inability to express feelings appropriately	Hypersensitivity Hyperactivity Inability to cope with stress Problems with relationships Cognitive problems	Low self-esteem Difficult temperament Personality characteristics of ego under- control; rapid tempo, inability to delay gratification, overreacting, etc.
Problems	School failure and dropout At risk of dropping out Delinquency Violent acts	Gateway drug use Other drug use and abuse Early unprotected sexual activity Teenage pregnancy/teen parenthood	Unemployed or underemployed At risk of being unemployed Mental health problems Suicidal
Behavior and • Experiences	Lack of bonding to society (family, school, and community) Rebelliousness and nonconformity Resistance to authority Strong need for independence	Cultural alienation Fragile ego Feelings of failure Present versus future orientation Hopelessness	Lack of self-confidence Low self-esteem Inability to form positive close relationships Vulnerability to negative peer pressure

Source: Breaking New Ground for Youth At Risk: Program Summar. 35, HHS, Office for Substance Abuse Prevention, 1990.

# Participants in Federal Substance Abuse Prevention Program Workshop, January 1993

Walter Barbee Office of Justice Programs Washington, DC

Karen Dodge Department of Health and Human Services Washington, DC

Jane Boorman Small Business Administration Washington, DC

William Bukoski National Institute on Drug Abuse

Rockville, MD

Tom Burns Indian Health Service Albuquerque, NM

Judith De Jong Center for Substance Abuse Prevention Rockville, MD

Robin Dinerman Federal Bureau of Investigation Washington, DC

Bob Simpson Department of Energy Washington, DC

Ella Lankford Bureau of Indian Affairs Washington, DC

Bernard McColgan Center for Substance Abuse Prevention Rockville, MD

William Modzeleski Department of Education Washington, DC

Judith Peterson Department of Labor Washington, DC

Page 31

Robyn Prichard Department of Housing and Urban Development Washington, DC

John Rogers Office of Personnel Management Washington, DC Jan Howard National Institute on Alcohol Abuse and Alcoholism Rockville, MD

Gary Johnson Department of Interior Washington, DC

Ingrid Kolb Office of National Drug Control Policy Washington, DC

G. Gary Kowalczyk ACTION Washington, DC

Harri Kramer Department of Justice Washington, DC

Tom Stewart Drug Enforcement Agency Washington, DC

Richard Suchinsky Department of Veterans Affairs Washington, DC

Maria Vegega Department of Transportation Washington, DC

Megan Walline Department of Justice Washington, DC

Michael Wermuth Department of Defense Washington, DC

James Wilcox United States Information Agency Washington, DC

Judith Cherrington Department of Education Washington, DC

# Appendix IV Multivariate Analysis of NLSY

Scope

Our analysis of NLSY focused on the use of marijuana, cocaine, and the early use of alcohol. Because these are different types of substances, we conducted separate analyses for each. For marijuana and cocaine, we examined variables that may be associated with (1) having used at least once; (2) having used at an early age; and (3) having used at two points in time (that is, use over time). (See table IV.1.) Because many people try drugs but most do not engage in use over time, we believed it was important to have separate analyses for those who had ever used a drug from those who had used it at two points in time. This analysis of use over time provided a way to examine whether the associated risk factors differed from those associated with having ever used a drug. For alcohol, we only examined variables that may be associated with early initiation of weekly drinking.

We began our work with a review of the literature to identify those variables that researchers have suggested are risk factors. (See "Bibliography.") We then did bivariate analysis of more than 50 variables that matched many of the variables suggested by the literature. This analysis helped us decide which variables to include in our multivariate analysis (see table IV.2). The bivariate results for the variables used in the multivariate analyses are presented in table IV.3.

The research community has yet to develop quantifiable measures of use and abuse. Although our models try to distinguish different degrees of involvement with drugs, we do not offer these as definitions of use or abuse. For each of our dependent variables, respondents may have used drugs many times or few times; some may have experienced no problems related to their drug use while others may have experienced many problems. In addition, we cannot tell from NLSY data whether those who used drugs in 1984 and 1988 used drugs consistently or frequently throughout that period. Our analyses are intended to provide insight into different kinds of drug involvement, not definitions of use and abuse.

Methodology

We used multivariate analysis to understand the separate effects of each of the variables when considered with many other factors at the same time; each analysis is referred to as a model. To estimate the statistical relationship between the likelihood of drug use and our selected potential risk factors, we obtained maximum likelihood estimates from a logistic function.<sup>1</sup> We selected logistic regression because our dependent variables

<sup>1</sup>The logistic function is a nonlinear estimation technique that is appropriate when the dependent variable is dichotomous. See Robert S. Pindyck and Daniel L. Rubinfeld, <u>Econometric Models and</u> Economic Forecasts, 2nd ed. (New York: McGraw-Hill, 1981).

	Appendix IV		
	Multivariate Analysis of NLSY		
		·	
	<ul> <li>were categorical: (1) respondents either used drugs or they did not use drugs; (2) respondents' initial use was early or not; (3) they used the drug in both 1984 and 1988, or they used it in 1984 but not 1988. (See table IV.1 for a description of each of the dependent variables used in the models.)</li> <li>Logistic regression analysis provides the odds ratio or likely effect of each independent variable in each model while controlling for the effects of the other variables in the model. About 16 independent variables, such as demographics, economics, family characteristics, individual behaviors, and history of substance use, were included in the multivariate models (see fig. IV.1). Age of initiation was used as a dependent variable and an</li> </ul>		
	independent variable in different models. (See table IV.2 for of the independent variables.)	r a description	
able IV.1: Dependent Variables in th	e Various Logistic Models		
	e Various Logistic Models Description	Case	
lodel Title		Case	
lodel Title Iarijuana		8,49	
lodel Title Iarijuana	Description The dependent variable is whether the respondent had ever used marijuana. Respondents were categorized as "ever used" if they indicated use in any of three survey years (1980, 1984, 1988). If not, they were categorized as "never used."	ຍ,49	
lodel Title Iarijuana	Description         The dependent variable is whether the respondent had ever used marijuana. Respondents were categorized as "ever used" if they indicated use in any of three survey years (1980, 1984, 1988). If not, they were categorized as "never used."         Percent: 76% used at least once. <sup>b</sup> The dependent variable is the age at which the respondent first used	8,49 1 5,5	
odel Title Iarijuana Ever/never used	Description The dependent variable is whether the respondent had ever used marijuana. Respondents were categorized as "ever used" if they indicated use in any of three survey years (1980, 1984, 1988). If not, they were categorized as "never used." Percent: 76% used at least once. <sup>b</sup>	8,49 1 5,5	
lodel Title larijuana Ever/never used	Description         The dependent variable is whether the respondent had ever used marijuana. Respondents were categorized as "ever used" if they indicated use in any of three survey years (1980, 1984, 1988). If not, they were categorized as "never used."         Percent: 76% used at least once. <sup>b</sup> The dependent variable is the age at which the respondent first used marijuana. Only respondents who had ever used marijuana were included We categorized the respondents into two groups based on research indicating that first use of marijuana typically occurs at a young age. The variable was coded 1 for first use before age 15 and 0 for first use at age	8,49 1 5,5	
lodel Title Iarijuana Ever/never used	Description         The dependent variable is whether the respondent had ever used marijuana. Respondents were categorized as "ever used" if they indicated use in any of three survey years (1980, 1984, 1988). If not, they were categorized as "never used."         Percent: 76% used at least once. <sup>b</sup> The dependent variable is the age at which the respondent first used marijuana. Only respondents who had ever used marijuana were included We categorized the respondents into two groups based on research indicating that first use of marijuana typically occurs at a young age. The variable was coded 1 for first use before age 15 and 0 for first use at age 15 or older.	8,49 1	
lodel Title larijuana Ever/never used Age began Use over time (continued	Description         The dependent variable is whether the respondent had ever used marijuana. Respondents were categorized as "ever used" if they indicated use in any of three survey years (1980, 1984, 1988). If not, they were categorized as "never used."         Percent: 76% used at least once. <sup>b</sup> The dependent variable is the age at which the respondent first used marijuana. Only respondents who had ever used marijuana were included We categorized the respondents into two groups based on research indicating that first use of marijuana typically occurs at a young age. The variable was coded 1 for first use before age 15 and 0 for first use at age 15 or older.         Percent: Of those who ever used, 21% reported first use before age 15.         The dependent variable is whether respondents who used marijuana within 30 days of the 1984 survey had also used the drug within 30 days of the 1988 survey. The variable was coded 1 for those who ever used dates used the drug within 30 days of the 1988 survey. The variable was coded 1 for those who the drug within 30 days of the 1988 survey. The variable was coded 1 for those who the drug within 30 days of the 1988 survey. The variable was coded 1 for those who had not used the drug	8,49 1	
Iodel     Title       Marijuana     Ever/never used       Age began       Use over time (continued use)	Description         The dependent variable is whether the respondent had ever used marijuana. Respondents were categorized as "ever used" if they indicated use in any of three survey years (1980, 1984, 1988). If not, they were categorized as "never used."         Percent: 76% used at least once. <sup>b</sup> The dependent variable is the age at which the respondent first used marijuana. Only respondents who had ever used marijuana were included We categorized the respondents into two groups based on research indicating that first use of marijuana typically occurs at a young age. The variable was coded 1 for first use before age 15 and 0 for first use at age 15 or older.         Percent: Of those who ever used, 21% reported first use before age 15.         The dependent variable is whether respondents who used marijuana within 30 days of the 1984 survey had also used the drug within 30 days of the 1988 survey. The variable was coded 1 for those who had not used the drug within 30 days of the 1988 survey.         Percent: Of those who used marijuana and 0 for those who had not used the drug within 30 days of the 1988 survey.         Percent: Of those who used marijuana and 0 for those who had not used the drug within 30 days of the 1988 survey.	8,49 1	
Aarijuana Ever/never used Age began Use over time (continued	Description         The dependent variable is whether the respondent had ever used marijuana. Respondents were categorized as "ever used" if they indicated use in any of three survey years (1980, 1984, 1988). If not, they were categorized as "never used."         Percent: 76% used at least once. <sup>b</sup> The dependent variable is the age at which the respondent first used marijuana. Only respondents who had ever used marijuana were included We categorized the respondents into two groups based on research indicating that first use of marijuana typically occurs at a young age. The variable was coded 1 for first use before age 15 and 0 for first use at age 15 or older.         Percent: Of those who ever used, 21% reported first use before age 15.         The dependent variable is whether respondents who used marijuana within 30 days of the 1984 survey had also used the drug within 30 days of the 1988 survey. The variable was coded 1 for those who had not used the drug within 30 days of the 1988 survey.         Percent: Of those who used marijuana and 0 for those who had not used the drug within 30 days of the 1988 survey.         Percent: Of those who used marijuana and 0 for those who had not used the drug within 30 days of the 1988 survey.	ව,49 1 5,54	

GAO/HRD-94-24 Drug Use Among Youth

Model Title	Description	Cases
5 Age began	The dependent variable is the age at which the respondent first used cocaine. Only respondents who had ever used cocaine were included in	2,416
	the model. The variable was coded 1 for respondents whose first use occurred before age 18 and 0 for respondents whose first use was at age 18 or older. These categories were based on research indicating that	
	most first uses of cocaine occur at 18 or older.	
	Percent: Of those who ever used, 16% reported first use before age 18.	
6 Use over time (continued use)	The dependent variable is whether respondents who used cocaine in the year preceding the 1984 survey had also used the drug in the year preceding the 1988 survey. The variable was coded 1 for those	662
	respondents who had continued to use cocaine and 0 for those who had not used the drug in the year before the 1988 survey. We looked at the past year for cocaine users to increase the number of cases for this model.	
	Percent: Of those who used cocaine in the year before the 1984 survey, 47% reported use in the year before the 1988 survey.	
Alcohol		
7 Age began weekl drinking	y The dependent variable is the age at which the respondent first reported weekly drinking. The variable was coded 1 for respondents who began before age 15 and 0 for respondents who began at age 15 or older.	4,576
	Percent: Of those who responded that they drank on a weekly basis in the 1983 survey, 4% reported that they started before age 15.	· ·
	<sup>a</sup> The number of cases included in each model varies. Each model identifies different s in NLSY. In addition, any respondent who had missing values for any of the independent variables in the model was excluded. The number of cases reflects only those with dat of the variables in the model.	ent
	<sup>b</sup> Based on the percentages of all cases that had data for the dependent variable.	
Independent Variabl Included in the Risk	merative and our divariate analysis of NISY. Our considerations	
Factor Models	<ul> <li>selection of early years rather than later years for similar variable as residence and poverty status, to capture the situation when the respondents were youngest;</li> </ul>	•
	<ul> <li>variables for which the literature either presented strong eviden correlation or strong sentiment about what should be an import (such as race or poverty); and</li> </ul>	
	<ul> <li>variables that our bivariate analysis indicated were significantly associated.</li> </ul>	

Many variables in the model are antecedent. However, some variables may have captured behavior occurring at about the same time while others were used even though time order could not be determined. For example, respondents may have been involved in delinquent activities at around the same time they first used drugs, but the data were insufficient to determine which behavior came first.

Not all variables were used in every model. For example, heavy drinking was used only in the use-over-time models for marijuana and cocaine. Age of initiation of marijuana use was used in the cocaine models because research suggests that early use of marijuana is a risk factor for initiation of cocaine.

#### Table IV.2: Definitions of the Independent Variables

Demographics	
Race	NLSY categorized the respondents as Hispanic, black, and white (nonblack, non-Hispanic).
Residence	This variable categorized the residences of the respondents as of 1979, the first year of NLSY, as either urban or rural.
Region	The respondents' 1979 residences were classified into one of four areas of the country: Northeast, North Central, West, or South.
Age	The respondents' ages in 1979 were categorized as under 18 or 18 and over. We created this grouping to control for age differences in substance use in the NLSY cohort.
Environment	
Poverty	NLSY determined whether respondents lived in poverty in 1979 based on total net family income, family size, and the poverty-level index.
Unemployment	NLSY provided information on the unemployment rate for the area of the respondents' 1979 residences. We created three categories of area unemployment: less than 6%, 6 to 8.9%, and 9% or more.
Crime rate	NLSY provided the 1976 county crime rate known to police; rates are for the number of crimes per 100,000 population. We created three crime rate categories: 1-3,999; 4,000-6,999; and 7,000 or more
Family	
Family structure	In 1979 NLSY asked respondents who they were living with when they were 14 years old. We categorized the responses into four groups: both parents, single parent, parent and stepparent, and other.
Alcoholic parents	In 1988 the respondents were asked whether they had any alcoholic relatives. We created a variable for each respondent who indicated whether he or she had an alcoholic parent.
Individual behaviors	
Religious attendance	In 1979 the respondents were asked how often they attended religious services in the past year. We categorized the responses into three groups: not at all, infrequently (less than weekly), and frequently (at least weekly).

(continued)

Delinquent activities	In 1980 the respondents were asked the number of times they had performed any of 20 delinquent, illegal, or antisocial activities, including running away from home, truancy, fighting, and other violent behavior, and various types of stealing. We created a scale that represented the number of activities the respondent had reported for the past year. We grouped these into three categories: none, one to two, and three or more activities. We did not include the responses to four questions dealing with drug use and drug selling.
Substance use history	
Age began smoking	In 1984 the respondents were asked how old they were when they first tried a cigarette. We grouped the responses into three categories: never smoked, smoked at younger than age 15, and smoked at age 15 or older.
Age began weekly drinking	In 1983 the respondents were asked how old they were when they began drinking alcoholic beverages at least once a week. We grouped the responses into three categories: never began weekly drinking, began at younger than age 15, and began at age 15 or older.
Age began marijuana	In 1984 and 1988, the respondents were asked how old they were when they first used marijuana or hashish. We grouped the responses into three categories: never used, first used when younger than age 15, and first used at age 15 years or older.
Age began cocaine	In 1984 and 1988, the respondents were asked how old they were when they first used cocaine. We grouped the responses into two categories: first used when younger than age 18 and first used at age 18 or older.
Heavy drinking	In 1988 respondents who drank within 30 days of the survey were asked the number of times they drank six or more drinks on a single occasion. We classified the responses into three groups: none, one to five occasions, six or more occasions.
Frequent marijuana use	In 1984 respondents were asked how many times they had used marijuana within 30 days of the survey. We classified the responses into two categories: less than 10 times and 10 or more times.

### Interpreting Logistic Regression

We summarized the impact of the independent variables in our logistic models on drug use by presenting the results in odds ratios. An odds ratio represents the change in the likelihood of a particular outcome (for example, drug use, early drug use, or use over time) when comparing one category of a variable to a "reference" category for that variable. The closer the odds ratio is to 1.00, the smaller the difference between groups. An odds ratio greater than 1.00 indicates an increased likelihood: a ratio between 0 and 1.00 indicates a decreased likelihood compared to the reference group. For example, the odds ratio for the gender variable in model 4 of figure IV.1 is 1.25. This ratio compares the likelihood that males ever used cocaine to the likelihood that females ever used cocaine. Thus, after accounting for the effects of other variables in the model, males were about 25 percent more likely to have used cocaine. On the other hand, the odds ratio for the gender variable in model 5 of figure IV.1 is .71. This result indicates that the likelihood of cocaine use before age 18 was about 29 percent lower for males than females (among those who ever used cocaine).

#### Figure IV.1: Logistic Results: Odd Ratios Marijuana Cocaine Alcohol Model 2 Model > Model 4 Model 6 Model , Models ŝ Models 6 Race 60 Hispanic vs. white .62 1.07 .76 .90 1.18 1.21 African-American vs. white .84 .80 .81 .67 .99 2.65 .91 .91 1.04 .88 1.25 Rural vs. urban .93 .94 1.23 Male vs. female .90 1.01 1.13 1.25 71 .88 .97 Region Northeast vs. South 1.31 1.13 1.16 1.65 1.08 1.31 .96 North Central vs. South .95 1.16 1.08 .87 .91 1.33 .78 West vs. South 1.39 1.51 1.42 1.83 1.68 .93 .94 Nonpoverty vs. poverty 1.00 .85 .90 1.10 .90 1.06 .61 **Unemployment rate** 9%+ vs. <6% .96 .73 .67 1.72 1.82 1.78 1.15 6-8.9% vs. <6% 1.02 .94 1.39 .80 1.70 1.13 1.02 Crime rate 7,000+ vs. <4,000 1.96 1.22 1.27 1.41 1.16 1.72 1.68 4,000-6,999 vs./or 4,000 1.79 1.19 1.08 1.40 .98 1.30 1.00 Family structure at age 14 Single parent vs. both parents 1.29 1.53 1.07 1.26 1.20 .68 1.63 Parent w/stepparent vs. 1.52 both parents 1.53 1.27 1.28 1.36 .92 1.01 Other vs. both parents 1.38 1.58 1.67 1.06 1.18 .85 .71 Alcoholic parent vs. no 1.35 1.57 .63 1:40 .70 1.48 1.19 alcoholic parent **Religiosity (attendance)** None vs. frequent 2.10 1.62 1.12 1.43 1.04 1.89 1.44 Infrequent vs. frequent 1.70 1.23 1,16 1.49 .89 1.61 1.30

Delinquent activities         2:19         1.27         1.09         1.36         1.18         1.37         .61           3 or More vs. none         4:65         2:07         1:44         1:95         1.33         2:24         .96           Age began smoking         Before 15 vs. never began         7.24         3.81         1.04         1.51         1.30         1.27         3.97           Began 15 or older vs.         never         5.58         .70         .92         1.35         1.06         1.07         .46           Age began weekly         Drinking         Before 15 vs. never began         5.96         .487         1.54         3.46         3.39         .65         NA           Began 15 or older vs.         never         3.29         1.19         .76         2.47         1.08         1.05         NA           Over 18 in 1979 vs. under         1.23         81         1.00         1.08         .80         .77         .98           Frequent vs. infrequent         1.23         81         1.00         1.08         .80         .77         .98           I > times vs. none         NA         NA         1.80         NA         NA         NA           1 > 5times vs. none	
Delinquent activities         2.19         1.27         1.09         1.36         1.18         1.37         .61           3 or More vs. none         4.65         2.07         1.44         1.95         1.33         2.24         .96           Age began smoking         Before 15 vs. never began         7.24         3.81         1.04         1.51         1.30         1.27         3.97           Began 15 or older vs.         never         6.58         .70         .92         1.35         1.06         1.07         .46           Age began weekly         Drinking         Before 15 vs. never began         5.96         4.87         1.54         3.46         3.39         .65         NA           Began 15 or older vs.         never         3.29         1.19         .76         2.47         1.08         1.05         NA           Over 18 in 1979 vs. under         1.23         81         1.00         1.08         .80         .77         .98           Frequent vs. infrequent         NA         NA         NA         NA         NA         NA         NA           use in 1984         NA         NA         1.80         NA         NA         5.73         NA           1-5 times vs.	
1-2 Acts vs. none       2 19       1.27       1.09       1.36       1.18       1.37       .61         3 or More vs. none       4.65       2.07       1.44       1.95       1.33       2.24       .96         Age began smoking Before 15 vs. never began Began 15 or older vs. never       7.24       3.81       1.04       1.51       1.30       1.27       3.97         Began 15 or older vs. never       6.58       .70       .92       1.35       1.06       1.07       .46         Age began weekly Drinking Before 15 vs. never began Began 15 or older vs. never       5.96       4.87       1.54       3.46       3.39       .65       NA         Began 15 or older vs. never       3.29       1.19       .76       2.47       1.08       1.05       NA         Over 18 in 1979 vs. under 18       1.23       .81       1.00       1.08       .80       .77       .98         Frequent vs. infrequent use in 1984       NA       NA       2.18       NA       NA       NA       NA         1.5 times vs. none       NA       NA       1.80       NA       NA       5.73       NA         6 or more times vs. none       NA       NA       NA       100.3       .67       NA       NA <td></td>	
3 or More vs. none         4.65         2:07         1.44         1.95         1.33         2:24         .96           Age began smoking Before 15 vs. never began Regan 15 or older vs. never         7.24         3.81         1.04         1.51         1.30         1.27         3.97           Began 15 or older vs. never         6.58         .70         .92         1.35         1.06         1.07         .46           Age began weekly Drinking Before 15 vs. never began Began 15 or older vs. never         5.96         4.87         1.54         3.46         3.39         .65         NA           Degan 15 or older vs. never         3.29         1.19         .76         2:47         1.08         1.05         NA           Over 18 in 1979 vs. under 18         1.23         .81         1.00         1.08         .80         .77         .98           Frequent vs. infrequent use in 1984         NA         NA         2:18         NA         NA         NA           1-51 times vs. none         NA         NA         2:50         NA         NA         NA         S73         NA           Age began marijuana Began before 15 vs. never         NA         NA         NA         38:7         2.67         NA         NA           Be	
Age began smoking Before 15 vs. never began never         7.24         3.81         1.04         1.51         1.30         1.27         3.97           Began 15 or older vs. never         6.58         .70         .92         1.35         1.06         1.07         .46           Age began weekly Drinking Before 15 vs. never began so rolder vs. never         5.96         4.87         1.54         3.46         3.39         .65         NA           Degan 15 or older vs. never         3.29         1.19         .76         2.47         1.08         1.05         NA           Over 18 in 1979 vs. under 18         1.23         .81         1.00         1.08         .80         .77         .98           Frequent vs. infrequent use in 1984         NA         NA         2.18         NA         NA         NA           1-5 times vs. none         NA         NA         1.80         NA         NA         5.73         NA           Age began marijuana Began before 15 vs. never         NA         NA         NA         100:3         .67         NA         NA           Began before 15 vs. 15         NA         NA         38:7         2.67         NA         NA	
Before 15 vs. never began Began 15 or older vs. never         7.24         3.81         1.04         1.51         1.30         1.27         3.97           Age began veckly Drinking Before 15 vs. never began Began 15 or older vs. never         5.96         4.87         1.54         3.46         3:39         .65         NA           Over 18 in 1979 vs. under 18         5.96         4.87         1.54         3.46         3:39         .65         NA           Frequent vs. infrequent use in 1984         1.23         81         1.00         1.08         .80         .77         .98           Frequent vs. infrequent use in 1984         NA         NA         2:18         NA         NA         NA           1.5 times vs. none         NA         NA         1:80         NA         NA         3:24         NA           Age began marijuana Began before 15 vs. never         NA         NA         NA         100:3         .67         NA         NA           Age began marijuana Began before 15 vs. 15         NA         NA         NA         100:3         .67         NA         NA	
Began 15 or older vs.	
never         6.58         .70         .92         1.35         1.06         1.07         .46           Age began weekly Drinking Before 15 vs. never began never         5.96         4.87         1.54         3.46         3.39         .65         NA           Began 15 or older vs. never         3.29         1.19         .76         2.47         1.08         1.05         NA           Over 18 in 1979 vs. under 18         1.23         .81         1.00         1.08         .80         .77         .98           Frequent vs. infrequent use in 1984         NA         NA         2.18         NA         NA         NA           Heavy drinking in 1988         NA         NA         1.80         NA         NA         NA         NA           6 or more times vs. none         NA         NA         NA         2.50         NA         NA         NA         NA           Age began marijuana Began before 15 vs. never         NA         NA         NA         100.3         .67         NA         NA           Began 15 or older vs. never         NA         NA         NA         38.7         2.67         NA         NA           Began before 15 vs. 15         NA         NA         38.7         2	
Age began weekly       Jinking       5.96       4.87       1.54       3.46       3.39       .65       NA         Before 15 vs. never began       5.96       4.87       1.54       3.46       3.39       .65       NA         Began 15 or older vs.       never       3.29       1.19       .76       2:47       1.08       1.05       NA         Over 18 in 1979 vs. under       1.23       .81       1.00       1.08       .80       .77       .98         Frequent vs. infrequent       NA       NA       QA       2.18       NA       NA       NA         Use in 1984       NA       NA       2.18       NA       NA       NA       NA         Heavy drinking in 1988       1.5 times vs. none       NA       NA       1.80       NA       NA       3.24       NA         6 or more times vs. none       NA       NA       2.50       NA       NA       5.73       NA         Age began marijuana       Began before 15 vs. never       NA       NA       NA       100.3       .67       NA       NA         Began before 15 vs. 15       NA       NA       NA       38.7       2.67       NA       NA	
Drinking Before 15 vs. never began Began 15 or older vs. never         5.96         4.87         1.54         3.46         3.39         .65         NA           Degan 15 or older vs. never         3.29         1.19         .76         2:47         1.08         1.05         NA           Over 18 in 1979 vs. under 18         1.23         .81         1.00         1.08         .80         .77         .98           Frequent vs. infrequent use in 1984         NA         NA         2.18         NA         NA         NA           Heavy drinking in 1988         1.5         NA         NA         NA         3.24         NA           1-5 times vs. none         NA         NA         1.80         NA         NA         3.24         NA           6 or more times vs. none         NA         NA         2.50         NA         NA         5.73         NA           Age began marijuana         Began 15 or older vs. never         NA         NA         NA         38.7         2.67         NA         NA           Began before 15 vs. 15         NA         NA         38.7         2.67         NA         NA	
Before 15 vs. never began Began 15 or older vs. never         5.96         4.87         1.54         3.46         3.39         .65         NA           never         3.29         1.19         .76         2.47         1.08         1.05         NA           Over 18 in 1979 vs. under 18         1.23         .81         1.00         1.08         .80         .77         .98           Frequent vs. infrequent use in 1984         NA         NA         2.18         NA         NA         NA           Heavy drinking in 1988         NA         NA         1.80         NA         NA         NA           1-5 times vs. none         NA         NA         1.80         NA         NA         3.24         NA           6 or more times vs. none         NA         NA         2.50         NA         NA         5.73         NA           Age began marijuana         NA         NA         NA         100.3         .67         NA         NA           Began 15 or older vs. never         NA         NA         NA         38.7         2.67         NA         NA           Began before 15 vs. 15         NA         NA         NA         38.7         2.67         NA         NA <td></td>	
Began 15 or older vs. never       3.29       1.19       .76       2:47       1.08       1.05       NA         Over 18 in 1979 vs. under 18       1.23       .81       1.00       1.08       .80       .77       .98         Frequent vs. infrequent use in 1984       NA       NA       2.18       NA       NA       NA       NA         Heavy drinking in 1988       NA       NA       1.80       NA       NA       3.24       NA         1-5 times vs. none       NA       NA       1.80       NA       NA       3.24       NA         6 or more times vs. none       NA       NA       2.50       NA       NA       5.73       NA         Age began marijuana       Began 15 or older vs. never       NA       NA       NA       100.3       .67       NA       NA         Began before 15 vs. never       NA       NA       NA       NA       38.7       2.67       NA       NA         Began before 15 vs. 15       NA       NA       NA       38.7       2.67       NA       NA	
never         3.29         1.19         .76         2.47         1.08         1.05         NA           Over 18 in 1979 vs. under 18         1.23         81         1.00         1.08         .80         .77         .98           Frequent vs. infrequent use in 1984         NA         NA         2.18         NA         NA         NA           Heavy drinking in 1988         NA         NA         1.80         NA         NA         NA           1-5 times vs. none         NA         NA         1.80         NA         NA         3.24         NA           6 or more times vs. none         NA         NA         2.50         NA         NA         5.73         NA           Age began marijuana         Began before 15 vs. never         NA         NA         NA         100.3         .67         NA         NA           Began 15 or older vs.         NA         NA         NA         38.7         2.67         NA         NA           Began before 15 vs. 15         NA         NA         38.7         2.67         NA         NA	
Over 18 in 1979 vs. under 181.23811.001.08.80.77.98Frequent vs. infrequent use in 1984NANANA2.18NANANANAHeavy drinking in 1988 1 -5 times vs. noneNANA1.80NANA3.24NA6 or more times vs. noneNANA2.50NANA5.73NAAge began marijuana Began 15 or older vs. neverNANANA100.3.67NANABegan before 15 vs. 15NANANA38.72.67NANA	
181.23.811.001.08.80.77.98Frequent vs. infrequent use in 1984NANA2.18NANANANAHeavy drinking in 1988 1 -5 times vs. noneNANA1.80NANA3.24NA6 or more times vs. noneNANA2.50NANA5.73NAAge began marijuana Began 15 or older vs. neverNANANA100.3.67NANABegan before 15 vs. nsver Began before 15 vs. 15NANANA38.72.67NANA	
Frequent vs. Infrequent use in 1984NANANANANANAHeavy drinking in 1988 1-5 times vs. noneNANA1.80NANANANA6 or more times vs. noneNANA2.50NANA5.73NAAge began marijuana Began before 15 vs. neverNANANA100.3.67NANABegan 15 or older vs. neverNANANA38.72.67NANA	
use in 1984NANA2.18NANANANAHeavy drinking in 19881-5 times vs. noneNANA1.80NANA3.24NA6 or more times vs. noneNANA2.50NANA5.73NAAge began marijuanaBegan before 15 vs. neverNANANA100.3.67NANABegan 15 or older vs.NANANA38.72.67NANABegan before 15 vs. 15NANANA38.72.67NANA	
Heavy drinking in 19881-5 times vs. noneNANA1.80NANA3.24NA6 or more times vs. noneNANA2.50NANA5.73NAAge began marijuanaBegan before 15 vs. neverNANA100.3.67NANABegan 15 or older vs.NANANA38.72.67NANABegan before 15 vs. 15NANANA38.72.67NANA	
1-5 times vs. noneNANA1.80NANA3.24NA6 or more times vs. noneNANA2.50NANA5.73NAAge began marijuanaBegan before 15 vs. neverNANANA100.3.67NANABegan 15 or older vs.NANANA38.72.67NANABegan before 15 vs. 15NANANA38.72.67NANA	
6 or more times vs. noneNANA2.50NANA5.73NAAge began marijuanaNANANA100.3.67NANABegan before 15 vs. neverNANA100.3.67NANABegan 15 or older vs.NANANA38.72.67NANABegan before 15 vs. 15NANANA38.72.67NANA	
Age began marijuanaBegan before 15 vs. neverNANA100.3.67NANABegan 15 or older vs.NANANA38.72.67NANABegan before 15 vs. 15NANANA38.72.67NANA	
Began before 15 vs. neverNANANA100.3.67NANABegan 15 or older vs. neverNANANA38.72.67NANABegan before 15 vs. 15NANANA38.72.67NANA	
Began 15 or older vs. never NA NA NA 38:7 2.67 NA NA Began before 15 vs. 15	
never NA NA NA 38:7 2.67 NA NA Began before 15 vs. 15	
Began before 15 vs. 15	
or older   NA NA 1.40 NA NA 1.23 NA	
Began cocaine before 18	
vs. 18 or older NA NA NA NA NA 1.05 NA	

Legend Model 1 = Ever used marijuana; Model 2 = Early marijuana use; Model 3 = Marijuana use over time; Model 4 = Ever used cocaine; Model 5 = Early cocaine use; Model 6 = Cocaine use over time; Model 7 = Early weekly drinking.

<sup>a</sup>This is the reference category: the odds of Hispanics using marijuana compared to nonblack or non-Hispanic (i.e., white) individuals.

Shaded figures are statistically at .05 level.

NA = Not applicable.

	Appendix IV Multivariate Analysis of NLSY
	It should also be noted that in our tables and report we only focus on odds ratios that were determined to be significantly different from 1.00 at the 95-percent confidence level. This criterion enabled us to feel reasonably certain that the differences described could not be attributed to chance.
Results of the Multivariate Analysis	Our analysis found that risk factors vary in complex ways, although a few general observations are possible. Delinquency was significant in five of the seven models tested. Those who had engaged in three or more delinquent acts were more than four times more likely to have ever used marijuana and almost twice as likely to have ever used cocaine than those who did not report any delinquent activity in 1980. Living in the West rather than the South in 1979 was also significant in four of the seven models.
	Another general observation is that most of the variables that were significant for having ever used marijuana were also significant for having ever used cocaine. However, the factors that were significantly associated with having ever used marijuana were generally not found to be significant in our model for continued marijuana use. Similarly, the factors associated with having ever used cocaine were generally not found to be significantly associated with cocaine use over time.
	The use of cigarettes and alcohol were significant factors in some, but not all, models. Those who began smoking before age 15 were seven times more likely to have ever used marijuana and almost four times more likely to use it early than those who did not smoke cigarettes. However, for those who had used marijuana in 1984, early smoking was not associated with use in 1988. Those who had begun to drink weekly were more likely to have ever used marijuana and were also more likely to have ever used cocaine. Those who began to drink weekly before age 15 were more likely than those who never began drinking weekly to first use marijuana before they were 15. They were also more likely to use cocaine before age 18. Those who began weekly drinking at age 15 or older did not differ significantly from those who never began weekly drinking in using marijuana early or using cocaine early. Of those who used marijuana or cocaine in 1984, early drinking was not significant for continued use in 1988.
	These multivariate analyses did not support some commonly held beliefs about drug use. For instance, the analyses indicated that whites were more likely to have ever used marijuana and to have used cocaine than

.

Hispanics or African-Americans. No significant urban/rural differences or differences based on poverty status appeared in any of our drug models.

However, a few broad generalizations based on demographics can be made from our logistic models. For example, although African-Americans were less likely than whites to have ever used cocaine, of those who used cocaine in 1984, African-Americans were more likely than whites to have also used cocaine in 1988. As for gender difference, we found none for marijuana use but did find a difference for cocaine. Men were somewhat more likely than women to have ever used cocaine. But, for those who had used cocaine at least once, men were less likely than women to have used it before age 18. In addition, several regional differences were observed. Those living in the Northeast or the West in 1979 were more likely to have ever used marijuana or cocaine than those living in the South. Of those who had ever used marijuana or cocaine, those in the West were more likely to have used the drug early than those in the South. However, no significant regional differences were found in our continued-use models for either drug.

For each drug, the factors associated with having ever used it were generally not significant for use over time, suggesting that risk factors may vary along some type of continuum of use. For example, not attending or infrequently attending religious services was associated with having ever used marijuana or cocaine. But infrequent religious service attendance was not significant for marijuana use over time or for cocaine use over time. Similarly, those living in a single-parent or stepparent household at age 14 were more likely to have ever used marijuana or cocaine than those living with both parents. However, among those who had used marijuana or cocaine in 1984, family structure was not significant for marijuana or cocaine use over time. Another example was living in high-crime areas: Those who had lived in areas with a high-crime rate were more likely than those from low-crime-rate areas to have ever used marijuana or cocaine. But, among those who had ever used marijuana or cocaine in 1984, we found no significant associations between crime rate and use of either drug in 1988.

### Table IV.3: Bivariate Analysis: Variables in Logistic Models

							Alcohol
	Marijuana	· · · · · · · · · · · · · · · · · · ·			Cocaine	······	Weekly
Variables	Use marijuana (model 1)	Began before 15 (model 2)	Used in 1984 and 1988 (model 3)	Used cocaine (model 4)	Began before 18 (model 5)	Used in 1984 and 1988 (model 6)	drinking before 15 (model 7)
	Used=76%	< Age 15=21%	Continued=42%	Used=34%	< Age 18=16%	Continued=47%	< Age 15=49
Race							
African-American	73%	16%	35%	25%	12%	56%	49
Hispanic	69	25	37	31	17	49	5
White <sup>a</sup>	77	22	43	35	17	46	4
Urban/rural						· · · · · · · · · · · · · · · · · · ·	
Rural	68	18	40	24	13	45	4
Urban	77	22	42	36	17	47	4
Gender			· · · · · · · · · · · · · · · · · · ·				
Male	80	24	44	39	15	50	4
Female	72	19	37	28	18	41	4
Region							
Northeast	79	21	40	40	16	47	4
North Central	75	21	42	29	13	52	3
South	71	18	39	26	14	44	4
West	82	28	48	47	21	44	6
Poverty			_				
No	76	21	42	34	16	47	4
Yes	75	22	41	30	17	48	6
Unemployment rate	· · · · · · · · · · · · · · · · · · ·				· ·	······································	
< 6%	75	22	39	34	14	45	4
6-8.9%	75	21	45	33	17	48	4
9% or more	78	24	42	34	25	52	6
Crime rate (#/100,000)		· · · · · · · · · · · · · · · · · · ·	· · · · · · · · · · · · · · · · · · ·				
1-3,999	69	18	41	26	15	43	4
4,000-6,999	79	22	41	38	16	48	4.
7,000+	80	24	· · · · · · · · · · · · · · · · · · ·	38	19	48	5
Family structure at age 14							
Single parent	80	29	43	38	21	37	7
Parent with stepparent	84	28	48	42	20	42	5
Other	78	28	50	34	16	48	4
Both parents	74	19	40	32	15	49	4

(continued)

	Marijuana				Cocaine		Alcohol
Variables	Use marijuana (model 1)	Began before 15 (model 2)	Used in 1984 and 1988 (model 3)	Used cocaine (model 4)	Began before 18 (model 5)	Used in 1984 and 1988 (model 6)	Weekly drinking before 15 (model 7)
Alcoholic parent	(			(	<u>()))</u>		
None	73	18	43	30	. 14	48	4
At least one	84	30	39	45	20	44	6
Religious attendance (1979)							
None	85	29	45	44	19	49	5
Infrequent	79	21	42	37	15	46	4
Frequent	65	16	36	22	15	44	3
Delinquent activity	· · · · · · · · · · · · · · · · · · ·						
None	57	13	32	19	11	30	4
1-2 activities	77	16	37	31	14	38	3
3 or more activities	89	28	46	47	18	54	5
Age began smoking							
Never began	38	10	38	12	10	37	2
< 15	86	31	43	43	19	48	6
15 or older	81	6	39	31	9	44	1
Age began weekly drinking			e nativite - and to be a second to a			······································	
Never began	60	17	40	17	15	36	N/A
< 15	94	63	63	66	40	47	N/A
15 or older	87	22	41	45	15	48	N/A
Under 18 in 1979	······································				<u> </u>		
No	73	19	41	34	14	42	4
Yes		25	43	34	19	53	5
Use of marijuana in 1984							
Infrequent	N/A	N/A	34	N/A	N/A	N/A	N/A
Frequent	N/A	N/A	54	N/A	N/A	N/A	N/A
Heavy drinking in 1988			······································			· · · · · · · · · · · · · · · · · · ·	
None reported	N/A	N/A	32	N/A	N/A	30	N/A
1-5 times	N/A	N/A	46	N/A	N/A	55	N/A
6 or more times	N/A	N/A	55	N/A	N/A	64	N/A
Age began marijuana			· · · · · · · · · · · · · · · · · · ·			<u></u> .	
< 15	N/A	N/A	51	70	32	52	N/A
15 or older	N/A	N/A	37	41	8	43	N/A
Never	N/A	N/A	N/A	1	10	59	N/A

(continued)

	Marijuana				Cocaine		Alcohol
Variables	Use marijuana (model 1)	Began before 15 (model 2)	Used in 1984 and 1988 (model 3)	Used cocaine (model 4)	Began before 18 (model 5)	Used in 1984 and 1988 (model 6)	Weekly drinking before 15 (model 7)
Age began cocaine		· · · · ·	· · · ·				
< 18	N/A	N/A	N/A	N/A	N/A	55	N/A
18 or older	N/A	N/A	N/A	N/A	N/A	45	N/A

anonblack, non-Hispanic.

### Scope and Methodology

We reviewed the <u>Catalog of Federal Domestic Assistance</u> to identify federal programs that support substance abuse prevention efforts. The catalog is a compendium of federal programs, projects, services, and activities that provide assistance or benefits to the American public, and it provides the most complete single source of these efforts. Using key words relating to substance use and abuse, we identified specific substance abuse prevention programs by searching an automated edition of the June 1992 catalog. We then used content analysis of the program descriptions to categorize risk factors, target populations, and types of approaches used by each program.

We obtained additional information from federal program officials through discussions at a workshop that we conducted jointly with Congress's Office of Technology Assessment.

Three limitations apply to the catalog's information. First, it may not fully describe every federal substance abuse prevention effort. For example, some agencies, such as HHS'S Office for Substance Abuse Prevention, help communities develop effective prevention efforts through workshops, training programs, cooperation efforts, and information dissemination; these activities are not listed in the catalog.

The second limitation is a lack of specific information in some of the program descriptions. The amount of detail depends on what each agency reports and varys widely. Some programs may support more approaches or address other risk factors than indicated in the descriptions, limiting our ability to capture all program details. We were especially limited in identifying all risk factors addressed and prevention approaches supported. We describe instances in which this constraint limited our analysis below.

Third, the catalog describes what activities are allowed under the program but does not always provide details of the types of projects that are actually being implemented. For example, we learned in the course of our work that most projects supported by HHS'S High-Risk Youth Demonstration Grants Program are directed at minority youth populations, although, according to the catalog, this is not a criterion or requirement for funding projects.

Nineteen Federal Programs Support Substance Abuse Prevention We identified 19 programs in the catalog that support services or activities related only to substance abuse prevention.<sup>1</sup> Table V.1 briefly describes these programs.

#### Table V.1: Substance Abuse Prevention Programs in Fiscal Year 1992

Program name	Description	FY 1992 funding (\$ in millions)
Department of Education		(+
Drug-Free Schools and Communities—State Grants	Supports the establishment of state and local alcohol and drug abuse education and prevention programs aimed at the student population that are coordinated with other community antidrug efforts. States receive formula grants and must allocate 90% of their grant to local educational agencies.	\$546.9
Drug-Free Schools and Communities—Emergency Grants	Supports combatting drug and alcohol abuse by students through project grants to local school districts serving areas with large numbers or high percentages of youth arrested or convicted for drug- or alcohol-related crimes or referred to drug and alcohol abuse treatment programs.	30.3
Drug-Free Schools and Communities—School Personnel Training	Supports the establishment, expansion, or enhancement of programs and activities to train teachers and other school personnel in drug and alcohol abuse education and prevention through project grants to state and local educational agencies and institutions of higher education.	23.9
Drug-Free Schools and Communities—Regional Centers	Awards project grants to maintain five regional centers to train school prevention teams and assist educators in developing, strengthening, evaluating, and disseminating alcohol and drug abuse education and prevention programs.	16.2
Drug-Free Schools and Communities—National Programs	Supports drug and alcohol abuse prevention and education activities aimed at the school population through project grants to state and local education authorities, institutions of higher education, and nonprofit groups.	12.0
Counselor Training	Supports the establishment, expansion, or enhancement of programs and activities to train counselors, social workers, psychologists, or nurses who provide drug abuse prevention, counseling, or referral services in elementary and secondary schools through project grants to state and local education agencies, institutions of higher education, or nonprofit organizations under service agreements with local agencies.	3.4
Training Programs for Educators—Alcohol Abuse	Supports training of educators of children in grades 5 through 8 on alcoholism's effects on families through project grants to state and local education agencies, institutions of higher education, or other public and private entities.	2.0
Subtotal		\$634.7
		(continued)

 $^1\!\text{We}$  did not identify programs that only support substance abuse treatment or law enforcement services.

FV 1000

		FY 1992 funding
Program name	Description	(\$ in millions)
Department of Health and Human S	ervices	
Community Partnership Study Demonstration Grant	Supports the formation of coalitions or partnerships to establish and operate communitywide alcohol and other drug abuse planning and program models. Project grants are awarded to local governments and nonprofit agencies to supplement other prevention and early intervention efforts in the community.	88.0
Demonstration Grants for the Prevention of Alcohol and Other Drug Abuse Among High-Risk Youth	Supports community-based demonstration projects that are aimed at reducing drug and alcohol use among high-risk youth, identifying and reducing factors that place youth at high risk, and increasing resiliency and protective factors among high-risk youth. Programs with client or service orientations are supported with project grants to nonprofit organizations.	52.0
Demonstration Grants on Model Projects for Pregnant and Post- Partum Women and Their Infants	Supports the establishment of integrated, comprehensive services to increase the availability and accessibility of prevention, early intervention, and treatment services and decrease alcohol and drug use among pregnant and postpartum women and their families. Project grants are awarded to nonprofit or for-profit groups or state and local governments.	50.0
Drug Abuse Prevention Program for Runaway and Homeless Youth	Supports the expansion and improvement of projects to improve drug abuse prevention services for runaway and homeless youth and their families through project grants to state and local governments, U.S. territories, Indian tribes, and nonprofit organizations.	15.3
Drug Abuse Prevention and Education Relating to Youth Gangs	Supports programs that provide activities designed to prevent and reduce the participation of youth in gangs that engage in illicit drug-related activity through project grants to state and local governments, U.S. territories, Indian tribes, and nonprofit organizations.	10.9
Comprehensive Residential Drug Prevention and Treatment Projects for Substance-Using Women and Their Children	Supports projects demonstrating effective models for comprehensive prevention and treatment services in residential facilities for substance-using women and their children through project grants to nonprofit or for-profit organizations and state or local government agencies.	10.3
Community Youth Activity Demonstration Grants <sup>a</sup>	Supports the establishment of innovative drug and alcohol abuse prevention services in communities where youth are at greatest risk of drug and alcohol use through project grants to states.	7.0
Communications Programs Aimed Toward the Prevention of Alcohol and Other Drug Problems	Supports the development and evaluation of promising communications-based approaches to the prevention of alcohol and other drug problems for high-risk groups through project grants to nonprofit and for-profit organizations and state, local, or federal government agencies.	3.1
Community Youth Activity Program Block Grants <sup>a</sup>	Supports prevention services and partnerships designed to develop education, training, and recreation activities targeted towards substance abuse prevention among high-risk youth through formula grants to states.	2.4
Conference Grant (substance abuse)	Supports domestic conferences designed to coordinate, exchange, and disseminate information on alcohol and other drug abuse prevention through project grants to nonprofit and for-profit organizations, federal agencies, or units of state and local government.	2.1
Subtotal		\$241.2
Department of Justice		
Public Education on Drug Abuse Information	Provides technical assistance publications and information for use in drug prevention activities to law enforcement agencies and the general public.	\$2.9
Subtotal		\$2.9

GAO/HRD-94-24 Drug Use Among Youth

		FY 1992 funding
Program name	Description	(\$ in millions
ACTION	Queneste the use of volunteer groups in drug use prevention and a drug time	1.2
Drug Alliance	Supports the use of volunteer groups in drug use prevention and education activities in communities combatting drug use through project grants to state, local, and nonprofit organizations.	1.2
Subtotal		\$1.2
Total funding		\$880.(
	<sup>a</sup> Budget authority for these programs expired in fiscal year 1993.	
Forty Additional Programs May Have Substance Abuse Prevention Activities	We identified another 40 programs in the catalog that provide support substance abuse prevention activities within broader diverse social service efforts. The following lists these progra the catalog did not report expenditures for prevention activiti report funding levels.	or more ms. Because
Department of Education	<ul> <li>Federal, State, and Local Partnerships for Educational Improv</li> <li>Public Library Services</li> </ul>	vement
Department of Health and Human Services	<ul> <li>Alcohol and Drug Abuse Clinical or Service-Related Training</li> <li>Alcohol National Research Service Awards for Research Train</li> <li>Alcohol Research Center Grants</li> <li>Alcohol Research Programs</li> <li>Alcohol Scientist Development Award and Research Scientist Development Award for Clinicians</li> <li>Alcohol, Drug Abuse and Mental Health Services Block Grant</li> <li>Community Coalition Demonstration Projects to Support Hea Human Services Needs for Minority Males</li> </ul>	2

	Appendix V Identification and Analysis of Federal Assistance Programs for Substance Abuse Prevention
· · · · · · · · · · · · · · · · · · ·	
	Health Services in the Pacific Basin
	HIV/AIDS and Related Diseases Among Substance Abusers:
	<ul> <li>Community-Based Outreach and Intervention Demonstration Program</li> <li>Indian Health Service—Health Management Development Program</li> </ul>
	<ul> <li>Indian Health Service Research</li> </ul>
	<ul> <li>Integrated Community-Based Primary Care and Drug Abuse Treatment</li> </ul>
	Services
	Mental Health Research Grants
	<ul> <li>Minority AIDS and Related Risk Factors Education/Prevention Grants<sup>3</sup></li> </ul>
	Occupational Safety and Health Research Grants
	<ul> <li>Project Grants for Health Services to the Homeless</li> <li>Projects for Assistance in Transition from Homelessness</li> </ul>
	<ul> <li>Small Business Innovation Research</li> </ul>
	<ul> <li>National Institute of Alcohol Abuse and Alcoholism, NIDA, and National</li> </ul>
	Institute of Mental Health Small Instrumentation Program Grants <sup>3</sup>
	Urban Indian Health Services
Department of Housing	Public and Indian Housing Drug Elimination Program
and Urban Development	
Department of Justice	Criminal Justice Research and Development - Graduate Research
	Drug Control and System Improvement - Formula Grant
	Drug Control and System Improvement - Discretionary Grant
	<ul> <li>Justice Research, Development, and Evaluation Project Grants</li> </ul>
	Juvenile Justice and Delinquency Prevention - Special Emphasis
	National Institute of Justice Visiting Fellowship     Depth D. Institute of Justice Visiting Fellowship
	Part D-Juvenile Gangs and Drug Abuse and Drug Trafficking
Department of	Alcohol Traffic Safety and Drunk Driving Prevention Incentive Grants
Transportation	
ACTION	Senior Companion Program
	Student Community Service Program
	Volunteers in Service to America

<sup>3</sup>Program elements have been incorporated into other programs due to reorganization in 1993.

Programs Most Often Provide Services to Individuals	More than half of the 19 substance abuse prevention progra identified provide services aimed at preventing individuals increasing their use of alcohol and other drugs. About one- programs provide administrative support for service provid support includes such activities as training and technical as local prevention programs. Table V.2 shows the number of supporting services to individuals and administrative suppor prevention service providers.	from starting or quarter of the lers only. This ssistance for programs
Table V.2: Most Federal PreventionPrograms Support Services toIndividuals	Numbe provid	r of programs that de only substance abuse prevention assistance
	Services to individuals	10
	Administrative support for service providers	5
	Both services to individuals and administrative support	. 2
	<b>Total</b> Source: <u>Catalog of Federal Domestic Assistance</u> , June 1992 edition.	1
Most Substance Abuse Prevention	Source: <u>Catalog of Federal Domestic Assistance</u> , June 1992 edition. Project grants are the most commonly available form of ass the 19 programs we examined. These grants are usually aw projects at the discretion of agency administrators for a fix	sistance among arded to
	Source: <u>Catalog of Federal Domestic Assistance</u> , June 1992 edition. Project grants are the most commonly available form of ass the 19 programs we examined. These grants are usually aw	arded to ed or known awarded to ot limited to
Abuse Prevention Services Are Funded	Source: <u>Catalog of Federal Domestic Assistance</u> , June 1992 edition. Project grants are the most commonly available form of ass the 19 programs we examined. These grants are usually aw projects at the discretion of agency administrators for a fix- time. In contrast, a few programs provide formula grants that are states or their subdivisions to support program activities no specific projects (see table V.3). Funds are distributed by a	sistance among arded to ed or known awarded to ot limited to legislatively or FY 1992
Abuse Prevention Services Are Funded by Project Grants	Source: <u>Catalog of Federal Domestic Assistance</u> , June 1992 edition. Project grants are the most commonly available form of ass the 19 programs we examined. These grants are usually aw projects at the discretion of agency administrators for a fix- time. In contrast, a few programs provide formula grants that are states or their subdivisions to support program activities no specific projects (see table V.3). Funds are distributed by a administratively prescribed formula. Number of	sistance among arded to ed or known awarded to ot limited to
Abuse Prevention Services Are Funded by Project Grants	Source: Catalog of Federal Domestic Assistance, June 1992 edition. Project grants are the most commonly available form of ass the 19 programs we examined. These grants are usually aw projects at the discretion of agency administrators for a fix- time. In contrast, a few programs provide formula grants that are states or their subdivisions to support program activities no specific projects (see table V.3). Funds are distributed by a administratively prescribed formula. Number of programs	sistance among arded to ed or known awarded to ot limited to legislatively or FY 1992 funding
Abuse Prevention Services Are Funded by Project Grants	Source: Catalog of Federal Domestic Assistance, June 1992 edition.         Project grants are the most commonly available form of ass the 19 programs we examined. These grants are usually aw projects at the discretion of agency administrators for a fixture.         In contrast, a few programs provide formula grants that are states or their subdivisions to support program activities no specific projects (see table V.3). Funds are distributed by a administratively prescribed formula.         Number of programs         Project grants         16	sistance among arded to ed or known awarded to ot limited to legislatively or FY 1992 funding \$328,194,000

Source: Catalog of Federal Domestic Assistance, June 1992 edition.

Most Prevention Programs Address One or More Specific Risk Factors We found, based on our review of program descriptions, that more than half of the 19 federal substance abuse prevention programs are aimed at addressing specifically identified risk factors (see fig. 5). We grouped risk factors into the following categories:

- Economic/environmental factors: Poverty, living in economically depressed areas, community laws or norms favorable towards substance use, availability of or access to substances, low neighborhood attachment, and community disorganization.
- Family factors: Alcohol and drug dependency of parents, parental abuse and neglect of children, large or overcrowded family, parents with little education or employment experience, single parent, absentee parent, inadequate parenting or low parent-child contact, high family conflict and instability, homelessness, or running away.
- <u>Biological/constitutional vulnerability factors</u>: Physical handicap or health problems, mental health problem or learning disability, and biological or genetic factors.
- <u>Social/peer factors</u>: Lack of positive role models, negative peer pressure, or drug-using peers.
- <u>Psychological factors—early behavior problems</u>: Aggressiveness, emotional problems, low self-esteem, and peer rejection in primary school.
- Psychological factors—adolescent behaviors, problems, and experiences: Mental health problems and suicidal tendencies or depression, alienation, rebelliousness or nonconformance, and low self-esteem or self-confidence.
- Behavioral factors: School failure or dropping out, involvement in delinquency or violence and antisocial acts, early or other substance use or abuse, early sexual activity and teen parenthood, and unemployment or underemployment.

We could not determine whether seven programs addressed specific risk factors. In nine other program descriptions that had references to specific risk factors, we also found indications that additional risk factors were possibly being addressed. In part, this is because the catalog descriptions are not always highly detailed. For example, according to the description for the Community Youth Activity Block Grant, states must provide services aimed at youth at highest risk for drug use, but "youth at highest risk" is not further defined or described. From other language in the program description, we could identify delinquency and previous substance use as risk factors addressed by this program. This reference to "high-risk youth" led us to also include the program in our category "other factors are indicated but could not be specifically identified."

Federal Programs Assist a Wide Variety of Prevention Approaches We found, based on our review of program descriptions, that 14 of the 19 federal substance abuse prevention programs support the use of 11 specific approaches aimed at preventing individuals from using or abusing alcohol or drugs. Fig. V.1 shows the approaches supported by each of the programs.

#### Figure V.1: Federal Assistance Programs Support a Variety of Prevention Approaches

Program name       Program name <th< th=""><th>rigure ann cuora Acorcianee riegia</th><th></th><th></th><th>u rune</th><th></th><th>101011</th><th></th><th></th><th></th><th></th><th></th><th>·</th><th></th><th></th><th></th></th<>	rigure ann cuora Acorcianee riegia			u rune		101011						·			
Emigrapery Grants       Image and the second s	e Program name	Information dissemination/ media campaign	Outreach	Individual counseling/ mentoring	Education	Parenting/life skills training	Alternative activities	Heaith-related services	Peer Intervention/group counseiing or care	Social skills/resistance training	Family Intervention/ counseling	User accountability/ sanctions	Total number of approaches supported	Other approaches are indicated but could not be specifically identified	No approaches specified/ could not be determined
Runaway and Homeless Youth       Image: Contract of the product of the			•		٠		•	•	٠		0		7		
Comprehensive Residential Drug Prevention and Treatment Projects for Substance- Using Woman and Their Infeator       4         Demonstration Grants on Model Projects for Pregnant and Destpartum Women and Their Infeator       3       3         Community Youth Activity Block Grants       6       3       6         Drug Abuse Prevention and Education Relating to Youth Gangs       6       3       6         Drug Abuse Prevention and Education Relating to Youth Gangs       6       3       6         Drug Abuse Prevention and Education Relating to Youth Gangs       6       3       6         Drug-Free Schools and Communities- National Programs       6       1       1         Communications Programs Almed Toward throbions of Alcohol and Othor Drug Problems       1       1       1         Conforence Grant (substance abuse)       1       1       6       1       1         Drug-Free Schools and Communities- Regional Centers       1       1       1       1       1         Conforence Grant (substance abuse)       1	Drug Abuse Prevention Program for Runaway and Homeless Youth			•	•				•		۲		6	٠	
and Treatment Projects for Substance- Using Worms and Their Children  Demonstration Grants on Model Projects for Pring More and Their Children  Community Youth Activity Block Grants  Community Youth Activity Block Grants  Drug Abuse Prevention and Education Relating to Youth Sange  Drug-Free Schools and Communities- State  Statis  Drug Abuse Prevention and Education  Community Free Schools and Communities- State  Community Mouth Activity Demonstration  Community Youth Activity Demonstration  Community Youth Activity Demonstration  Proj-Free Schools and Communities- Proj-Free Schools and Communities- Proj-Free Schools and Communities- State  Drug Abuse Prevention of Alcohol and Other Drug  Problems  Community Youth Activity Demonstration  Prug-Free Schools and Communities- School Sand Communities- School Sand Communities- School Sand Communities- School Personnel Training  Public Education on Drug Abuse Information  Drug-Free Schools and Communities- School Personnel Training  Community Partnership Study  Demonstration Grant  Com	Drug Alliance			۲	۲		•		۲		•		5	•	
Pregnant and Postpartum Women and Their Infants       Image: Second	and Treatment Projects for Substance-			•				•			۲		4	•	
Drug Abuse Prevention and Education Relating to Youth Gangs <ul> <li>Gange Schools and Communities- National Programs</li> <li>Gange Schools and Communities- National Programs</li> <li>Gange Schools and Communities- National Programs</li> <li>Gange Schools and Communities- Schools and Communities- Schools and Communities- National Programs Almed Toward the Prevention of Alcohol and Other Drug Problems</li> <li>Conforence Grant (substance abuse)</li> <li>Community Youth Activity Demonstration Grants</li> <li>Gong Communities- Regional Centers</li> <li>Interpret Schools and Communities- School Personal Training</li> <li>School Personal Tr</li></ul>	Pregnant and Postpartum Women and Their				٠			•					3	•	
Relating to Youth Gangs       Image: Schools and Communities-Nate Regional Communities-State Grants       Image: Schools and Communities-State Grant Schools and Communities- School Personnel Training       Image: Schools and Communities- School Personnel Training School Person Personnel Training Sch	Community Youth Activity Block Grants				۲		•	•					3	•	
National Programs       Image: Construction of the provention of Alcohol and Other Drug       Image: Construction of Construction of Alcohol and Other Drug       Image: Construction of Construction of Construction of Construction of Construction of Construction of Construction Construction Construction Construction Construction Constructio		۲	ļ.				•				۲		3	0	
Grants       Image: Communications Programs Almed Toward the Prevention of Alcohol and Other Drug       Image: Communications Programs Almed Toward the Prevention of Alcohol and Other Drug         Problems       Image: Communications Programs Almed Toward the Prevention of Alcohol and Other Drug       Image: Communications Programs Almed Toward the Prevention of Alcohol and Other Drug         Conference Grant (substance abuse)       Image: Communication of Prevention of Alcohol and Communities-Regional Centers       Image: Communication of Prevention of Alcohol and Communities-School Personnel Training       Image: Communication of Alcohol and Communities-School Personnel Training       Image: Communication of Alcohol and Communities-School Personnel Training       Image: Communities-School Personnel	Drug-Free Schools and Communities- National Programs		•		0						۲		3	۲	
Problems       Image: Conference Grant (substance abuse)	Drug-Free Schools and Communities-State Grants												2	۲	
(substance abuse)       I         Community Youth Activity Demonstration Grants       I         Drug-Free Schools and Communities- Regional Centers       I         Public Education on Drug Abuse Information       I         Drug-Free Schools and Communities- School Personnel Training       I         Demonstration Grants for the Prevention of Alcohol and Other Drug Abuse Among High-Risk Youth       I         Counselor Training       I         Training Programs for Educators-Alcohol Abuse       I         Community Partnership Study Demonstration Grant       I	Communications Programs Almed Toward the Prevention of Alcohol and Other Drug Problems												1		
Grants Image: Content of the Prevention of Alcohol and Other Drug Abuse Among High-Risk Youth   Counselor Training   Training Programs for Educators-Alcohol Abuse		0											1		
Regional Centers       1         Public Education on Drug Abuse Information       1         Drug-Free Schools and Communities- School Personnel Training       1         Demonstration Grants for the Prevention of Alcohol and Other Drug Abuse Among High-Risk Youth       1         Counselor Training       1         Training Programs for Educators-Alcohol Abuse       1         Community Partnership Study Demonstration Grant       1         October Training       1         Community Partnership Study Demonstration Grant       1         Partnership Study       1         Partnership Study       1	Community Youth Activity Demonstration Grants				•								1	۲	
Drug-Free Schools and Communities- School Personnel Training       Image: Communities- School Personnel Training         Demonstration Grants for the Prevention of Alcohol and Other Drug Abuse Among High-Risk Youth       Image: Communities- Bigh-Risk Youth         Counselor Training       Image: Community Programs for Educators-Alcohol Abuse       Image: Community Partnership Study Demonstration Grant	Drug-Free Schools and Communities- Regional Centers				,								1		
School Personnel Training       Image: Constraining       Image: Constra	Public Education on Drug Abuse Information	۲			-								1		
Alcohol and Other Drug Abuse Among High-Risk Youth     Image: Counselor Training     Image: Counselor Training       Counselor Training Programs for Educators-Alcohol Abuse     Image: Counselor Training     Image: Counselor Training       Community Partnership Study Demonstration Grant     Image: Counselor Training     Image: Counselor Training	Drug-Free Schools and Communities- School Personnel Training														
Training Programs for Educators-Alcohol     Image: Constraint of the second secon	Alcohol and Other Drug Abuse Among					×.		-			·				۲
Abuse Community Partnership Study Demonstration Grant	Counselor Training														
Demonstration Grant		-								e.					
Total 6 3 4 8 1 4 4 3 1 7 0 10 2	Community Partnership Study Demonstration Grant												4.		۲
	Total	6	3	4	8	1	4	4	3	1	7	0		10	2

We could not identify any specific approaches in two of the programs. Ten other program descriptions for which we did identify specific approaches also indicated that additional approaches could be provided within the objectives of the programs. This is also because the catalog descriptions are not always highly detailed. For example, the Drug-Free Schools and Communities—State Grants allow states to support the development and implementation of broadly based programs for alcohol and drug abuse education and prevention. Although the program description refers to several specific approaches that may be supported, it also indicates that states may support a variety of unspecified approaches. In another case, the description for the Demonstration Grants for High-Risk Youth Programs does not specify the use of any approaches. However, we subsequently learned that several of the approaches we identified may be used by program grantees.

#### Appendix VI

# Major Contributors to This Report

Human Resources Division, Washington, D.C. George Poindexter, Assistant Director, (202) 512-7213 Gail Johnson, Project Manager Linda Baker, Senior Evaluator C. Robert DeRoy, Senior Computer Specialist Kevin Dooley, Senior Evaluator (computer science) Steven Machlin, Statistician Joel Marus, Evaluator Darlene Cartledge, Secretary

## Bibliography

Adolescent Health. U.S. Congress, Office of Technology Assessment, Vols. I-III. Washington, D.C.: 1991.

Alcohol and Health: Seventh Special Report to the U.S. Congress. U.S. Department of Health and Human Services (HHS). Rockville, MD: 1990.

Bachman, Jerald G., and others. "Racial/Ethnic Differences in Smoking, Drinking, and Illicit Drug Use Among American High School Seniors, 1976-1989." <u>American Journal of Public Health</u>, Vol. 81, No. 3 (1991), pp. 372-377.

Bayatpour, Mahin, and others. "Physical and Sexual Abuse as Predictors of Substance Use and Suicide Among Pregnant Teenagers." Journal of Adolescent Health, Vol. 13, No. 2 (1992), pp. 128-132.

Bry, Brenna H., Patricia McKeon, and Robert Pandina. "Extent of Drug Use as a Function of Number of Risk Factors." Journal of Abnormal Psychology, Vol. 91, No. 4 (1982), pp. 273-279.

Centers for Disease Control. "Alcohol and Other Drug Use Among High School Students—United States 1990." Journal of the American Medical Association, Vol. 266, No. 23 (1991), pp. 3266-3267.

Chatlos, J. Calvin. "Adolescent Drug and Alcohol Addiction: Diagnosis and Assessment," <u>Comprehensive Handbook of Drug and Alcohol Addiction</u>, ed. Norman S. Miller. New York: Dekker (1991).

Dembo, Richard, and others. "Physical Abuse, Sexual Victimization and Illicit Drug Use: A Structural Analysis Among High Risk Adolescents." Journal of Adolescence, Vol. 10 (1987), pp. 13-33.

Diagnostic Statistical Manual, 3rd ed., rev. (DSM-III-R). "Psychoactive Substance Use Disorders," Washington, D.C.: American Psychiatric Association, 1987.

Drug Abuse and Drug Abuse Research: The Third Triennial Report to Congress. HHS. Rockville, MD: 1991.

Dryfoos, Joy G. Adolescents at Risk: Prevalence and Prevention. New York: Oxford University Press, 1990. Falco, Mathea. "Preventing Abuse of Drugs, Alcohol, and Tobacco by Adolescents." Carnegie Council on Adolescent Development, Carnegie Corporation of New York, 1988.

Fighting Drug Abuse: Tough Decisions for Our National Strategy, Senate Report 962-2 and 522-3, 103rd Congress (1990).

Flewelling, Robert L., J. Valley Rachal, and Mary Ellen Marsden. Socioeconomic and Demographic Correlates of Drug and Alcohol Use: Findings from the 1988 and 1990 National Household Surveys on Drug Abuse. HHS, National Institute on Drug Abuse (NIDA). Rockville, MD: 1992.

General Reports on Youth and Alcohol: Youth and Alcohol: A National Survey. HHS, Office of the Inspector General. Rockville, MD.

Glantz, Meyer, and Roy Pickens, eds. Vulnerability to Drug Abuse. Washington, D.C.: American Psychological Association, 1992

Goplerud, Eric N., ed. Breaking New Ground for Youth at Risk: Program Summaries. HHS, Alcohol, Drug Abuse and Mental Health Administration (ADAMHA), Office for Substance Abuse Prevention (OSAP) Technical Report-1. Rockville, MD: 1990.

Hawkins, J. David, Richard F. Catalano, and Janet Y. Miller. "Risk and Protective Factors for Alcohol and Other Drug Problems in Adolescence and Early Adulthood: Implications for Substance Abuse Prevention." Psychological Bulletin, Vol. 112, No. 1 (1992), pp. 64-105.

Hechinger, Fred. M. Fateful Choices: Healthy Youth for the 21st Century. New York: Carnegie Council on Adolescent Development, Carnegie Corporation of New York, 1992.

Jessor, Richard, and Shirley L. Jessor. Problem Behavior and Psychosocial Development: A Longitudinal Study of Youth. New York: Academic Press, 1977.

Johnston, Lloyd D., Patrick M. O'Malley, and Jerald G. Bachman. <u>National</u> Trends in Drug Use and Related Factors Among American High School Students and Young Adults, 1975-1986. HHS, ADAMHA. Rockville, MD: 1987. Bibliography

. Drug Use Among American High School Seniors, College Student Young Adults, 1975-1990. Vol. II, College Students and Young Adults. HHS, ADMAHA. Rockville, MD: 1991.

Jones, Coryl LaRue, and Robert J. Battjes. <u>Etiology of Drug Abuse:</u> <u>Implications for Prevention</u>. HHS, NIDA Research Monograph 56. Rockville, MD: 1985.

Kandel, Denise B., and Mark Davies. "Cocaine Use in a National Sample of U.S. Youth (NLSY): Ethnic Patterns, Progression, and Predictors," The Epidemiology of Cocaine Use and Abuse, eds. Susan Schober, and Charles Schade. HHS, NIDA Research Monograph 110. Rockville, MD: 1991.

Kandel, Denise, Ora Simcha-Fagan, and Mark Davies. "Risk Factors for Delinquency and Illicit Drug Use from Adolescence to Young Adulthood." The Journal of Drug Issues, Vol. 16, No. 1 (1986), pp. 67-90.

Kumpfer, Carol. "Prevention of Alcohol and Drug Abuse: A Critical Review of Risk Factors and Prevention Strategies," <u>Prevention of Mental</u> <u>Disorders, Alcohol and Other Drug Use in Children and Adolescents</u>, eds. David Shaffer, Irving Philips, and Norbert Enzer. HHS, ADAMHA, OSAP Monograph-2. Rockville, MD: 1990.

Lorion, Raymond P., Danielle Bussell, and Richard Goldberg. "Identification of Youth at High Risk for Alcohol or Other Drug Problems," Preventing Adolescent Drug Use: From Theory to Practice. HHS, ADAMHA, OSAP Monograph-8. Rockville, MD: 1991.

Mensch, Barbara S., and Denise B. Kandel. "Underreporting of Substance Use in a National Longitudinal Youth Cohort: Individual and Interviewer Effects." Public Opinion Quarterly. Vol. 52 (1988), pp. 100-124.

National Drug Control Strategy: A Nation Responds to Drug Use. The Office of National Drug Control Policy, The Executive Office of the President. Washington, D.C.: 1992.

National Household Survey on Drug Abuse: Population Estimates 1991. HHS, NIDA. Rockville, MD: 1992.

Newcomb, Michael D., and P.M. Bentler. "Frequency and Sequence of Drug Use: A Longitudinal Study from Early Adolescence to Young Adulthood." Journal of Drug Education, Vol. 16, No. 2 (1986), pp. 101-120. Newcomb, Michael D., Ebrahim Maddahian, and P.M. Bentler. "Risk Factors for Drug Use Among Adolescents: Concurrent and Longitudinal Analyses." <u>American Journal of Public Health</u>, Vol. 76(s) (1986), pp. 525-531.

17th Annual Survey of High School Seniors. HHS news release, January 27, 1992.

The Role of Demand Reduction in the National Drug Control Strategy. House Report No. 992, 101st Congress (1990).

Tobler, Nancy S. "Meta-Analysis of 143 Adolescent Drug Prevention Programs: Quantitative Outcome Results of Program Participants Compared to a Control Group or Comparison Group." <u>Journal of Drug</u> Issues, Vol. 16, No. 4 (1986), pp. 537-567.

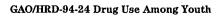
Understanding Drug Prevention. The Office of National Drug Control Policy, The Executive Office of the President. Washington, D.C.: 1992.

Webb, John A., and others. "Risk Factors and Their Relation to Initiation of Alcohol Use Among Early Adolescents." Journal of American Academy of Child and Adolescent Psychiatry, Vol. 30, No. 4 (1991), pp. 563-568.

Windle, Michael. "A Longitudinal Study of Antisocial Behaviors in Early Adolescence as Predictors of Late Adolescent Substance Use: Gender and Ethnic Group Differences." Journal of Abnormal Psychology, Vol. 99, No. 1 (1990), pp. 86-91.

Zimring, Franklin E., and Gordon Hawkins. The Search for Rational Drug Control. New York: Cambridge University Press, 1992.

GAO/HRD-94-24 Drug Use Among Youth



### **Related GAO Products**

Drug Use Measurement: Strengths, Limitations, and Recommendations for Improvment (GAO/PEMD-93-18, June 25, 1993)

Drug Education: Limited Progress in Program Evaluation (GAO/T-PEMD-93-2, Mar. 31, 1993)

Community Based Drug Prevention: Comprehensive Evaluations of Efforts Are Needed (GAO/GGD-93-75, Mar. 24, 1993)

Drug Education: Rural Programs Have Many Components and Most Rely Heavily on Federal Funds (GAO/HRD-92-34, Jan. 31, 1992).

Adolescent Drug Use Prevention: Common Features of Promising Community Programs (GAO/PEMD-92-2, Jan. 16, 1992).

Drug Abuse Research: Federal Funding and Future Needs (GAO/PEMD-92-5, Jan. 14, 1992).

Teenage Drug Use: Uncertain Linkages With Either Pregnancy or School Dropout (GAO/PEMD-91-3, Jan. 15, 1991).

Drug Abuse Research: Federal Funding and Future Needs (GAO/T-PEMD-91-14, Sept. 25, 1991).

Drug Abuse Prevention: Federal Efforts to Identify Exemplary Programs Need Stronger Design (GAO/PEMD-91-15, Aug. 22, 1991).

Promising Community Drug Abuse Prevention Programs (GAO/T-PEMD-91-7, May 17, 1991).

Drug Education: School-Based Programs Seen as Useful but Impact Unknown (GAO/HRD-91-27, Nov. 28, 1990)

Drug Treatment: Targeting Aid to States Using Urban Population as Indicator of Drug Use (GAO/HRD-91-17, Nov. 27, 1990).

Rural Drug Abuse: Prevalence, Relation to Crime, and Programs (GAO/PEMD-90-24, Sept. 14, 1990).

Drug Abuse: Research on Treatment May Not Address Current Needs (GAO/HRD-90-114, Sept. 12, 1990).

Drug-Exposed Infants: A Generation at Risk (GAO/HRD-90-138, June 28, 1990).

#### **Ordering Information**

The first copy of each GAO report and testimony is free. Additional copies are \$2 each. Orders should be sent to the following address, accompanied by a check or money order made out to the Superintendent of Documents, when necessary. Orders for 100 or more copies to be mailed to a single address are discounted 25 percent.

Orders by mail:

U.S. General Accounting Office P.O. Box 6015 Gaithersburg, MD 20884-6015

or visit:

Room 1000 700 4th St. NW (corner of 4th and G Sts. NW) U.S. General Accounting Office Washington, DC

Orders may also be placed by calling (202) 512-6000 or by using fax number (301) 258-4066. United States General Accounting Office Washington, D.C. 20548-0001

Official Business Penalty for Private Use \$300

**Address Correction Requested** 

Bulk Mail Postage & Fees Paid GAO Permit No. G100