
### MOJAS

uting of the new real and the state of teach and contains the filter than the state of the state



ក់ដីក្នុងជាត្រូវជាធ្វើតិស្តារូវ មានការាយការស្ថិត្រជាធ្វើការស្ថិតបក្សាធ្វើស្ថិត ប្រើការប្រើក្រុមស្ថិតប្រធានប្រ ការស្រាតស្ថិតប្រធានរ៉ាស់ នេះសារ៉ា ខែសេស៊ី នេះ សិស៊ីពីពីណ៍ និងសេស៊ីពី ពីណ៍ពីការប្រែការប្រ

rotals of vice or epinious stated to this seculium ace those of the authoris; and do not represent the afficial position or policies of the U.S. Department of last-sec

U.S. DEPARTMENT OF JUSTICE LAW ENFORCEMENT ASSISTANCE ADMINISTRATION NATIONAL CRIMINAL JUSTICE REFERENCE SERVICE WASHINGTON, D.C. 20531



Publication 3

(Prosecutor's Management Information System)

# Curbing the Repeat Offender: A Strategy for Prosecutors



INSLAW Institute for Law and Social Research 1125 Fifteenth Street, N.W. Washington, D.C. 20005

LOAN DOCUMENT
RETURN TO:
NCJRS
P. D. BOX 24036 S. W. POST OFFICE
WASHINGTON, D.C. 20024



Publication 3

### PROMIS Research Project Topics:

- 1. Overview and interim findings
- 2. Enhancing the policy-making utility of crime data
- 3. The repeat offender as a priority for prosecutors
- 4. Police effectiveness in terms of arrests that result in convictions
- 5. The prosecuting attorney as a manager
- 6. The high-fear crimes of robbery and burglary
- 7. The low-conviction crime of sexual assault
- 8. Prosecuting cases involving weapons
- 9. Prosecution of such "victimless crimes" as gambling, prostitution, and drug offenses
- 10. Scope and prediction of recidivism
- 11. Geographic and demographic patterns of crime
- 12. Impact of victim characteristics on the disposition of violent crimes
- 13. Female defendants and case processing
- 14. Analysis of plea bargaining
- 15. Analyzing court delay
- 16. Pretrial release decisions
- 17. Sentencing practices

**%** 

## Curbing the Repeat Offender: A Strategy for Prosecutors

MARK 1 1977



Institute for Law and Social Research 1125 Fifteenth Street, N.W. Washington, D.C. 20005

### **Table of Contents**

List of Exhibits	3
Foreword	4
Preface	5
Acknowledgments	7
Repercussions of Careers in Crime	-8
The repeat offender: new findings	
Indications of change	٠
II. Prosecuting the Recidivist: A Framework for Crime Control	12
Repeat offenders and crime control	
A technique for putting policy into practice	
III. Case Study: Recidivism and the Prosecutory Response to It in	15
Washington, D.C.	
Recidivist-related cases and attrition	
The prosecutory environment in 1973 and 1974	
Did repeat offender cases receive priority attention?	
Reconciling the finding with office policy	
Repeat offender strategy in 1976	
IV. A Closer Look at the Analytical Technique As Applied in the	18
District of Columbia	
Measuring the probability of conviction	
In conclusion	
Appendix: Data Elements Used in the Analysis of Felony-Processing	22
Priorities	

Copyright © 1977 by the Institute for Law and Social Research.

Reproduction in whole or in part permitted for any purpose of the Law Enforcement Assistance Administration of the U.S. Department of Justice, or any other agency of the United States Government.

Government.

All rights reserved. No part of this publication may be reproduced or transmitted in any form or by any means, electronic or mechanical, including photocopy, recording or any information storage or retrieval system, without permission in writing from the Institute for Law and Social Research. This project was supported by Grant Numbers 74-NI-99-0008, 75-NI-99-0111, and 76-NI-99-0118 awarded by the Law Enforcement Assistance Administration, U.S. Department of Justice, under the Omnibus Crime Control and Safe Streets Act of 1968, as amended. Points of view or opinions stated in this document do not necessarily represent the official position or policies of the U.S. Department of Justice.

Printed in the United States of America International Standard Book Number: 0-89504-002-6 Library of Congress Catalog Card Number: 77-71197

### List of Exhibits

۱.	Recidivism in Washington, D.C., As Measured by Rearrests, Reprosecutions. Reconvictions: Felonies and Serious Misdemeanors	9
2.	Other Cases Pending for Defendants Under Criminal Indictment in Federal Court on February 1, 1976; Washington, D.C.	10
	Cases Involving Defendants on Conditional Release at Time of Arrest: Washington, D.C., 1974	11
1.	Overall Approach to Prosecuting Recidivists	13
5.	Effect of Different Numbers of Lay Witnesses and the Recovery of Tangible Evidence on the Probability of Conviction for Selected Felony Offenses: Washington, D.C., 1974	21

raises a question that should concern. every prosecution office in this country: Are the admittedly scarce investigative and prosecutive resources being harnessed to achieve the maximum results for the community?

Using the data from the computerized PROMIS (Prosecutor's Management Information System) files of the United States Attorney's Office for the District of Columbia, IN-SLAW found that a disproportionately large volume of the street crime cases in the Superior Court was accounted for by a small number of repeat offenders. In fact, a mere 7 percent of the arrestees accounted for load over a period of about five years. These 7 percent were arrested in the nation's capital for felonies or serious misdemeanors on at least four separate occasions during the period.

As INSLAW points out, the figures unply that the future work load of the court system and the level of crime in the community could be reduced by making a special effort to convict these highly prolific offenders and to incapacitate them through incarceration.

By applying rigorous statistical tools to the PROMIS data, INSLAW attempted to infer whether prosecutors were in fact making such special efforts in the felony cases involving repeat offenders for the years 1973 and 1974.

The statistical analyses failed to uncover any evidence that prosecutors were devoting extra efforts to cases simply because they involved

This report by the Institute for Law repeat offenders. On the contrary, ion as misdemeanors. and Social Research (INSLAW) the inherent convictability of a case appeared to be the most important fice, in conjunction with the Metconsideration to the prosecutors. The ropolitan Police Department. higher the intrinsic convictability, the greater the prosecutive effort. The seriousness of the current offense was found to exert a secondary but much less powerful influence on the amount of prosecutive effort devoted to the cases.

There is a special irony in this study for me. I was the Chief of the Superior Court Division of the U.S. Attorney's Office for most of 1973, one of the two years included in this study. I was also one of the earliest and most persistent proponents of the creation and development of almost one-fourth of the court's case PROMIS, which now has become the source of evidence of management problems during my tenure as Chief of the Division.

> The need to devote special attention to the prosecution of repeat offenders involved in serious misdemeanor cases was clear to us much earlier and, consequently, we established a Major Violators Unit to devote extra pre-trial attention to the repeat offenders' cases on our misdemeanor assembly line.

In retrospect, the same logic that led to the creation of the Major Violators Unit for misdemeanors should have prompted us to create a similar unit for repeat offenders in felony cases at the same time. I think the fact that we had felonies assigned to specific experienced prosecutors for assuring that those policy after indictment lulled us into forgetting that, in the preindictment stage, felonies were handled in the same assembly-line, mass production fash-

In 1976, the U.S. Attorney's Oflaunched Operation Doorstop. Under this program, experienced prosecutors and investigators remove repeat offender cases from the preindictment felony assembly line for extra effort. Early indications are that the program is having significant success in increasing the conviction rate in such cases.

Although I regret that we did not realize the need for such a felony unit during my tenure. I find some satisfaction in the fact that I was later able to put our experience with the misdemeanor Major Violators Unit to good use. While Deputy Administrator of the United States Law Enforcement Assistance Adminstration, my ex erience with the Major Violators Unit became the primary catalyst for the creation of the Career Criminal Program.

This pathbreaking study by IN-SLAW in effect provides the intellectual framework for the Career Criminal Program, as well as the empirical evidence of its need. One of the most salient points of this study is that you cannot rely entirely on "spontaneous combustion" in reaching management objectives. Our policy guidelines on the importance of repeat offender cases were not enough. What was lacking, until Operation Doorstop, was a mechanism or tool guidelines were implemented.

> CHARLES R. WORK JANUARY 1977 WASHINGTON, D.C.

### **Preface**

In keeping with statements of previous commissions, a 1973 report of the National Advisory Commission on Criminal Justice Standards and Goals highlighted a basic idea on which an effective and evenhanded criminal justice process depends: "Official judgment in criminal justice, as in other policy areas, is not likely to be sounder than the available facts." (Criminal Justice System, p.

The publications of the PROMIS Research project present findings de- Project. There are 17 publications in rived from what is probably the richest source of criminal justice facts ever gathered within a jurisdiction: 100,000 "street crime" cases (felonies and serious misdemeanors) processed by District of Columbia prosecutors over a six-year period. Up to 170 facts on each case are stored in PROMIS (Prosecutor's Management Information System), facts that help fill the information gap which has long existed between arrest and incarceration, a void that has seriously impeded informed decisions by policymakers in most jurisdictions.

Exploiting these facts in the District of Columbia, staff members of the Institute for Law and Social Research (INSLAW) analyzed data that arose out of normal operations and generated a wide range of findings pertaining to what some observers regard as the criminal justice system's nerve center—the prosecution and court arena. This empirical research has yielded recommendations regarding criminal justice priorities. policies, and procedures.

Funded by the Law Enforcement Assistance Administration, the PROMIS Research Project is a demonstration of how automated case management information systems serving the prosecutor and court can be tapped in order to provide timely information by which criminal justice policymakers may evaluate the impact of their decisions. The significance of this demonstration is by no means restricted to the District of Columbia. At this writing, approximately 50 state and local jurisdictions throughout the nation have implemented PROMIS, or are planning to do so. In the foreseeable future. PROMIS is expected to be operational in as many as 100 jurisdictions.

Hence, many areas in the United States are, or soon will be, in a particularly advantageous position to benefit from the types of insights and the research methodology employed to obtain them—described in the reports of the PROMIS Research the current series, of which this is Number 3. A noteworthy feature of this series is that it is based primarily on data from a prosecution agency. For those accustomed to hearing the criminal justice system described as for prosecutors. After describing the consisting, like ancient Gaul, of three party-police, courts, and corrections—the fact that most of the operations of the system can be assessed from the perspective of an agency usually omitted from the system's description may come as a surprise. The major topics addressed by these publications are summarized as fol-

1. Overview and interim findings, Presenting highlights of interim findings and policy implications of the multiyear PROMIS Research Project, the report provides thumbnail sketches of INSLAW studies in such areas as police operations when analyzed in terms of the percentage of arrests resulting in conviction, prosecution operations as viewed from the standpoint of their potential impact on crime control, and criminal justice system effectiveness as viewed from the victim's vantage point as well as from a crime-specific perspective. Findings related to robbery, burglary, sexual assault, and "victimless crimes" are summarized. Further analyses pertain to recidivism, female offenders, victims of violent crimes, court delay, plea bargaining, bail, sentencing, and uniform case evaluation, among other topics.

2. Enhancing the policy-making rejections, nolles, dismissals, pretrial

utility of crime data. Why do statistics that are valuable indicators of the performance of individual agencies often tend to obfuscate the combined, systemwide effectiveness of those same agencies? How might the collection of crime data be improved to enhance their utility to policymakers? Addressing these questions, INSLAW made various statistical adjustments so that court, prosecutory, police, and victimization data could be compared to obtain systemwide performance measures for various crimes and to analyze at what points-from victimization to conviction—criminal incidents dropped out of the criminal justice process.

3. The repeat offender as a priority disproportionate share of the criminal justice work load accounted for by repeaters (whether defined as those rearrested, reprosecuted, or reconvicted), the report suggests that greater emphasis on the prosecution of recidivists may be an appropriate strategy from a crime-control standpoint. A method is presented by which prosecutors could implement and monitor such a strategy.

4. Police effectiveness in terms of arrests that result in convictions. What can the police do to reduce the enormous volume of arrests that do not result in a conviction? After describing the magnitude of this problem, the publication analyzes three aspects of the question: apprehension procedures, legal and institutional factors, and personnel characteristics. Police-related factors that influence the likelihood of conviction are analyzed, as are the reasons given by prosecutors for rejecting arrests. Policy implications of the research findings are emphasized throughout the report.

5. The prosecuting attorney as a manager. Focusing on "street crime" prosecutions, the research analyzes the cumulative impact of various case-level prosecutory decisions, such as those relating to case

gaining, and sentencing. Broad discretionary power exercised by prosecutors over the fate of individual cases is contrasted to the role played by prosecutors in providing overall the criminal justice system. Examples of policies that harness the prosecutor's power over individual cases to achieve systemwide objectives and priorities are presented. The research focuses on the challenge of measuring, monitoring, and enforcing priorities and evenhandedness in a large, high-volume court system.

6. The high-fear crimes of robbery and hurglary. Comprising a substantial portion of the prosecutor's work analyzed from the perspectives of the victim, defendant, and court case. Robberies and burglaries are traced from victimization through disposition; defendants in those cases are compared to other arrestees in terms of their characteristics and criminal career patterns; prosecution of robbery and burglary cases and sentencing of convicted defendants are explored in detail. Policy implications of the findings are highlighted throughout.

7. The low-conviction crime of sexual assault. From victimization to sentencing, the report traces the processing of sexual assault cases and Findings are discussed in terms of their policy implications.

Columbia weapons-related statutes jury. are applied by prosecutors, the publication contrasts the handling of cases in which a weapon is used—such as robbery—to those involving possession only. Recidivism patterns of the two sets of defendants are analyzed. The findings and their impact on policy are likely to have applicability beyond the jurisdiction studied.

less crimes and to prosecute offenders? Is this process different searchers analyze plea negotiations

release recommendations, plea bar- from that utilized with regard to non- from the standpoint of both defenvictimless crimes? What factors affect decisions regarding enforcement and prosecution? To what extent are criminal justice resources allocated to combat victimless and nonvictimdirection to policies and priorities of less crimes? What are the policymaking ramifications? These and other questions are addressed by the report.

10. Scope and prediction of recidivism. This report describes the nature and extent of the repeatoffender problem in the District of Columbia in terms of three definitions of recidivism: rearrest, reprosecution, and reconviction. By tracking a group of defendants over a number of years, INSLAW identified load, robbery and burglary are the habitual offenders by crime category and analyzed their patterns of crime switching. A predictive technique is developed to identify defendants who are most likely to recidivate within the same jurisdiction. Policy implications are highlighted.

11. Geographic and demographic patterns of crime. Of significance to policymakers, this report analyzes the geographic distribution of offenses and arrests in the District of Columbia and the residential patterns of the defendants. Possible differential processing by the criminal justice system of defendants from different areas is explored.

12. Impact of victim characterisindicates the reasons why those cases ties on the disposition of violent are more likely to fall out of the sys- crimes. Analyzing how the victims' tem than other types of cases. age, race, sex, relationship to of-Characteristics of victims and defen- fender, and other characteristics afdants are described, particularly the feeted the case processing of violent recidivism patterns of the latter. crimes, iNSLAW research views the victim both as a decision maker (in terms of his or her behavior as a wit-8. Prosecuting cases involving ness) and as an influence on the deciweapons. Analyzing how District of sions made by prosecutor, judge, and

13. Female defendants and case processing. The types of crimes for which females are arrested are compared to those for which males are apprehended. Differential handling of cases by sex is analyzed. The implication of the research findings for policy formulation is presented.

14. Analysis of plea bargaining. 9. Prosecution of such "victimless After describing the nature and excrimes" as gambling, prostitution, tent of plea bargaining in the District and drug offenses. These crimes are of Columbia, the report explores the examined from arrest to sentencing. impact of work load, codefendants, By what process are decisions made and recidivism on plea rates. Looking to enforce laws proscribing victim- at charge reduction, pretrial detention, and sentencing, INSLAW re-

dant and prosecutor. Suggestions aimed at enhancing the equity and efficiency of the plea bargaining process are offered.

15. Analyzing court delay. Probing the data recorded in PROMIS regarding the elapsed time between various case-processing events, and comparing actual case-processing times to standards advocated by national commissions, the report attempts to isolate the determinants of delay and its impact on case dispositions. The publication also explores the reasons for continuances and the effect of nonprocedural continuances on delay, and addresses the policy implications of the findings.

16. Pretrial release decisions. The range of possible pretrial release decisions in the District of Columbia is analyzed, including cash bond. surety, third-party custody, personal recognizance, and preventive detention. Factors influencing the likelihood of various pretrial release decisions are probed. Methods of using data commonly available at the bail hearing for the purpose of predicting crime on bail and flight are explored.

17. Sentencing practices. Focusing on the Superior Court of the District of Columbia, the research seeks to identify how the incarceration rates and lengths of sentences are affected by the characteristics of the defendant and his or her criminal history as well as by the seriousness of the charge for which the conviction was secured, and other factors. These analyses attempt to measure the consistency and evenhandedness of the sentencing process.

Obviously, research is not a panacea. Much knowledge about crime must await better understanding of social behavior. And research will never provide the final answers to many of the vexing questions about crime. But, as the President's Commission on Law Enforcement and Administration of Justice observed in 1967: ". . . when research cannot, in itself, provide final answers, it can provide data crucial to making informed policy judgments." (The Challenge of Crime in A Free Society, p. 273.) Such is the purpose of the PROMIS Research Project.

> WILLIAM A. HAMILTON PRESIDENT INSTITUTE FOR LAW AND SOCIAL RESEARCH WASHINGTON, D.C.

### Acknowledgments

have made valuable contributions to this and the other reports of the PROMIS Research Project that full acknowledgment of their assistance would consume more pages than are available here.

Of critical importance to the success of the PROMIS Research Project has been the farsighted, progressive stance of the United States Attorney's Office for the District of Columbia, both in terms of its willingness to permit INSLAW to submit many of its operations to detailed examination and in terms of its active assistance regarding the development, analysis, and dissemination of data. The office is deserving of great admiration and respect.

INSLAW is also indebted to the Superior Court of the District of Columbia, which has been extremely generous in making data available for the project's studies and in helping researchers assess the meaning of the statistics.

Similarly, we have received exemplary cooperation from many other District of Columbia agencies, including the Metropolitan Police Department, Public Defender Service, the D.C. Bail Agency, and the Department of Corrections. Among other forms of assistance, they have facilitated access to data and to persons who have provided valuable insights.

Of invaluable assistance in reviewing, evaluating, and critiquing the research plans, methodologies, and findings are the project's national and local advisory committees, whose members are listed below and whose generous help is gratefully acknowledged.

National Advisory Committee: Robert A. Shuker (Chairman), Chief, Superior Court Division. United States Attorney's Office for the District of Columbia; Colonel Curtis Brostron, Secretary, St. Louis Board of Police Commissioners; The Hon-

County (Detroit) Prosecuting Attorney: The Honorable William H. Erickson, Justice, Supreme Court of Colorado: Professor Edith E. Flynn, College of Criminal Justice, Northeastern University: Paul L. Friedman, Attorney, Washington, D.C.: Mr. Phillip H. Ginsberg, Attorney, Seattle, Washington; Lester C. tute. Goodchild, Senior Attorney, Temporary State of New York Commission on Judicial Conduct, Buffalo, New York: Professor Willie King, Antioch School of Law, Washington, D.C.: Professor Albert J. Reiss, Jr., Institution for Social and Policy Studies, Yale University: Professor Leslie T. Wilkins, State University of New York, Albany: Professor Marvin E. Wolfgang, Director, Center for Studies in Criminology and Criminal Law, University of Pennsylvania; and Professor Hans Zeisel, University of Chicago Law School.

Local Advisory Committee: Bruce D. Beaudin, Director, District of Columbia Bail Agency: William Golightly, Assistant Director for Washington, D.C.: The Honorable Harold H. Greene, Chief Judge, Superior Court of the District of Co-Public Defender Service, Washington, D.C.: Assistant Chief Burtell Jefferson, Metropolitan Police Headquarters, Washington, D.C.; Dr. Irving A. Wallach, Director, Office of Criminal Justice Plans and Analysis, Washington, D.C.; and The Honorable Earl J. Silbert, United States Attorney, Washington, D.C.

Without the funding and support of the Law Enforcement Assistance Administration (LEAA), U.S. Department of Justice, the PROMIS Research Project would not exist. A special debt of gratitude is owed to Alvin Ash of LEAA's System Development Division for his farsighted

So many individuals and agencies orable William L. Cahalan, Wayne and steadfast support of PROMIS its development, nationwide transfer, and research potential, INSLAW is also grateful to LEAA's National Institute of Law Enforcement and Criminal Justice for its encouragement and advice, particularly that of Cheryl V. Martorana, Chief of the Courts Division of the National Insti-

> Finally, no list of acknowledgments about PROMIS would ever be complete with mentioning the role of Charles R. Work. His creative imagination and determination were indispensable to the origination and growth of the whole PROMIS pro-

> Even though we have received outstanding cooperation from the above individuals and agencies, IN-SLAW does not intend to imply that there is always perfect agreement about the conclusions of our research.

Ultimate responsibility for the research and the interpretation of the data rests with INSLAW, Staff members Brian E. Forst and Kath-Administration, Office of the Direc- leen B. Brosi assumed primary retor, Department of Corrections, sponsibility for the research and analyses on which this report is based. They are indebted to William D. Falcon for organizing this preslumbia; J. Patrick Hickey, Director, entation of their research, much of which appeared in a more technical version in the January 1977 Journal of Legal Studies, under the title "A Theoretical and Empirical Analysis of the Prosecutor." And they wish also to acknowledge Sidney H. Brounstein for his helpful comments, and Kristen M. Williams for many of the recidivism statistics contained herein. Katherine Falkner carried the principal typing and proofreading burden, and did so in a conspicuously effective and supportive manner.

> WILLIAM A. HAMILTON PRESIDENT INSTITUTE FOR LAW AND SOCIAL RESEARCH WASHINGTON, D.C.

### Repercussions Of Careers in Crime

an individual . . . can be charged the number of times he was charged . . .

and no one seems to have done anything about it.—Governor of Maryland (1976), wondering how the jurisdiction in which a murder defendant compiled an extensive criminal history could have failed to note this and

permitted him to remain at large.1

Our biggest problem is the lack of protection of the people from the criminal elements in our society. We should begin to be less tolerant with repeat offenders . . . We should stop protecting the criminal until we can guarantee victims the same protection.—Hospital Administrator (1975), Hawaii,<sup>2</sup>

symptomatic of heightened awareness among the general public and government officials of crimes committed by the habitual criminal. And the media—both reflecting and generating this awareness-seem to have stepped up coverage of the questions addressed by a prosecuproblem with in-depth reports on the tory approach developed by INmore dramatic examples.3

has been at least intuitively known by prosecutors and other criminal justice officials for many years, pressure to do something about repeaters may be at an unprecedented level.

Recognizing the problem is one matter. Responding to pressure to take effective action is something else.

As with other components of the criminal justice system, prosecutory time and budgets are limited. In the absence of additional resources, devoting more attention to cases involv-

It's hard for me to understand how ing defendants with extensive criminal records would mean diverting some resources from nonrecidivists' cases, perhaps even rejecting more of them for prosecution than otherwise would have been permitted.

> To what extent would this be justified?

> What are appropriate guidelines to assist prosecutors in deciding whether cases involving recidivists should be carried forward or receive extra attention at the expense of other cases?

How may a consistent policy in this area be developed and monitored. especially in those high case load jurisdictions where a burgeoning volume of work precludes the collective These two comments are memory of effice staff from even recalling which among the hundreds of weekly incoming cases involve defendants with extensive criminal histories—assuming such defendants were identified in the first place?

Those are precisely the types of SLAW through its ongoing LEAA-Though the impact of recidivists funded research program. To assess the implications of this approach, however, a review of recent insights into the impact of repeat offenders on society and on the criminal justice system's work load is warranted.

The Repeat Offender: New Findings

Traditionally, the impact of the habitual criminal has been illustrated by media and officials alike by publicizing dramatic examples, such as

• A former U.S. Attorney General highlighted the career of (1) a bur- for nonfederal felonies or serious

glary suspect who was arrested and freed on bail 11 times in 17 months without standing trial and (2) a suspected thief and forger who was arrested and freed on bail 17 times over 30 months without coming to trial.4

 A Boston newspaper published the profile of a habitual offender who, over the years, appeared in Greater Boston courts 40 times on at least 50 charges, including kidnapping, rape, armed robbery, and receiving stolen goods.5

• The 1975 White House message to Congress on crime noted that, in less than a year, 10 persons committed 274 crimes in one jurisdiction: 200 burglaries, 60 rapes, and 14 murders.6

Frequently cited is a landmark study of 10,000 juveniles whose criminal involvement, if any, was tracked until they reached age 18. Findings revealed that those committing five or more offenses accounted for only 6 percent of the youths but were responsible for more than 50 percent of the reported delinquencies and approximately 66 percent of reported violent crimes attributed to the 10,000.7

More recently, an analysis based on New York State crime data led researchers to conclude that 80 percent of solved crimes are committed by recidivists. Regarding the 70 percent of crimes never solved, "the most likely possibility is that they are committed by the same group of re-

INSLAW's LEAA-funded research resulted in the development of a profile of 45,575 persons arrested misdemeanors in Washington during the 56-month period ending September 1975. As the first group of three paired bars in Exhibit 1 indicates, a relatively small percentage of persons account for a disproportionate number of arrests. For example, those arrested four or more times within the 56-month period represented only 7 percent of arrestees but accounted for 24 percent of the arrests, which is a substantial portion of the work load for police and screening prosecutors.

A similar relationship applies regarding persons who experienced multiple prosecutions and convictions. Exhibit 1 illustrates that those prosecuted at least four times during the period constituted 6 percent of persons prosecuted but were defendants in 20 percent of the prosecutions. Regarding persons convicted three or more times during the period studied, they comprised 5 percent of those convicted but 15 percent of the convictions. The apparent conclusion is that a small number of individuals represent a significant portion of the prosecutor's and court's work load, not to mention the disproportionate impact those recidivists have on citizens who are the victims of crime.

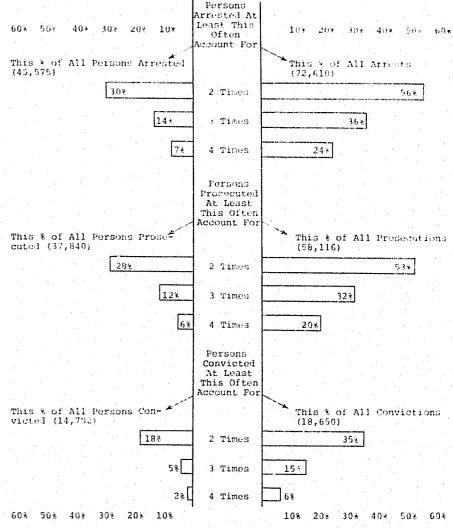
The statistics of Exhibit 1 are likely to understate the repeat-offender problem, for they are based only on those crimes resulting in arrests and include only those arrests prosecuted in the Superior Court of the District of Columbia, whose jurisdiction encompasses local "street crime" cases (that is, arrests processed by the U.S. District Court in Washington or by the courts in the neighboring Maryland and Virginia suburbs are excluded).

Looking at the repeat-offender problem from a different perspective. Exhibit 2 indicates that about 23 percent of 180 defendants under criminal indictment in the U.S. District Court in Washington also had other cases pending either in that court or in the local court (D.C. Superior Court).

For selected crimes, Exhibit 3 illustrates the percentage of D.C. Superior Court cases involving defendants who were arrested while on conditional release. Significantly, 26 percent of all felony cases involved such defendants, 32 percent of burglary cases, 31 percent of robbery cases, and 28 percent of murder cases.

### EXHIBIT 1

Recidivism in Washington, D.C., as Measured by Rearrests, Reprosecutions, Reconvictions: Felonies and Serious Misdemeanors (January 1, 1971, through August 31, 1975)



Data Source: PROMIS (Prosecutor's Management Information System) U.S. Attorney's Office, Superior Court Division, Washington, D.C.

Statistics such as the foregoing reinforce the already widely held belief that habitual criminals, while relatively few in number, generate a major problem for society and for the criminal justice process.

### Indications of Change

Reflecting past concern about recidivists, repeat-offender statutes or habitual-offender laws have been enacted in many states. Designed to permit stiffer sentences for repeaters, the legislation also is often used by prosecutors to provide leverage for plea bargaining. More recently, some

As quoted in The Washington Star, April 25,

<sup>2</sup> Dale Tarnowieski et al., Not of One Mina

(New York: AMACOM, 1976), p. 27. <sup>3</sup> For example, "Why Criminals Go Free," U.S. News and World Report, May 10, 1976, p. 40; further examples are in the next section.

4 Richard Kleindienst, "Is Crime Being Encouraged?" (A speech delivered before the National District Attorneys Association.

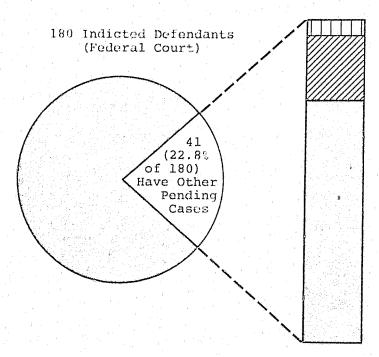
March 7, 1973), p. 1. Boston Sunday Herald Advertiser, July 13, 1975, p. A3.

<sup>6</sup> President Gerald R. Ford, Message on Crime to the Congress of the United States, June 19,

7 The study was conducted by Marvin Wolfgang and his associates at the University of Pennsylvania, Only about one-third of the 10,000 juveniles committed reported crimes; of those who did, 18 percent (or 6 percent of all 10,000) were responsible for more than half of all the recorded delinquencies of the group. 'Shlomo and Reuel Shinnar, "The Effects of the Criminal Justice System on the Control of Crime: A Quantitative Approach," Law and Society Review, Summer 1975, p. 597.

### **EXHIBIT 2**

Other Cases Pending for Defendants Under Criminal Indictment in Federal Court on February 1, 1976 (Washington, D.C.)



- 2 (1.1% of 180) Have Other Cases Pending in Both Federal and Local Courts
- 9 (5% of 180) Have Another Case Pending in Federal Court

30 (16.7% of 180) Have Cases Pending in Local Court

PROMIS (Prosecutor's Management Information System), U.S. Attorney's Office, Superior Court Division, Washington, D.C.

jurists have advocated the develop- The rest of the American people have the extent to which case-processing ment of methods to assist judges assess the relative seriousness of the offense and prior record of the defendecisions.9

Others, including Chief Justice Warren Burger, have suggested that the seriousness of the crime and the extent of the defendant's prior criminal record be consistently included case-scheduling priorities. 10

crime is committed by repeaters, probably far less important than what we do with habitual offenders."11

The 1975 White House message on crime said much the same thing: "These relatively few persistent criminals who cause so much worry and fear are the core of the problem. on INSLAW's empirical research on

a right to protection from their violence."12

Citizens themselves seem to be indant in connection with sentencing creasingly vocal over the issue. For example, a budding citizen organization is proposing to focus its activities "on the habitual, serious offender who despite multiple arrests and convictions is free for long periods awaiting trial and soon after convicamong those factors influencing tion is at large again." The group plans "to put such pressures on the James Q. Wilson, a noted scholar, criminal justice system as are needed has also voiced concern about the to assure that the relatively small habitual criminal: "Most serious population of habitual, violent offenders is incarcerated in order to What we do with first offenders is eliminate the inordinate danger which they present to the community."13

A proposed strategy that may help prosecutors focus on the serious repeat offender is outlined on the following pages. The approach is based

priorities (1973-74) of District of Columbia "street crime" prosecutors were affected by the seriousness of the crime, the extensiveness of the defendant's criminal history, and the probability of conviction (see Chapter III).

9 Marvin E. Frankel, Criminal Sentences: Law Without Order (New York: Hill and Wang,


10 Warren E. Burger, "The Image of Justice" (Remarks delivered to the Second Circuit Judicial Conference, Manchester, Vermont, September 10, 1971). See also National Advisory Commission on Criminal Justice Standards and Goals, Courts (Washington: Government Printing Office, 1973), p. 95: "Priority scheduling recognizes habitual offenders, violent offenders, and professional criminals as major contributors to the crime problem. Differential treatment of these few offenders for scheduling purposes will be a positive contribution to reducing crime and assuring safer

11 James Q. Wilson, Thinking About Crime (New York: Basic Books, Inc., 1975), p. 199.

12 President Gerald R. Ford, *op. cit*.
13 Draft prospectus for the Nicky Solomon Foundation, Washington, D.C., 1976.

### EXHIBIT 3

Cases Involving Defendants on Conditional Release at Time of Arrest: Washington, D.C., 1974



### Prosecuting the Recidivist: A Framework for Crime Control

are confronted with an incredible mix of cases, involving a wide spectrum defendants ranging from the innocent to the habitual criminal. In view of its limited resources, the prosecutor's office must exercise its substantial powers of discretion when deciding which cases to prosecute and how intensively.1

Given the disproportionately large share of crime committed by repeat offenders, prosecutors seem more than justified in structuring their discretion so that an appropriate percentage of time and staff is focused on recidivists, even though this might mean that other cases with as much or more evidence and involving less frequent or less serious offenders would have to be rejected or pursued with less-than-normal intensity.

Put another way, even though a recidivist's case may be a relatively difficult one for the prosecutor to "win" in trial, prosecutors need not reject it automatically; rather, the chances of investigation and preparation.

cally made when a district attorney is confronted with a relatively weak case (which may or may not involve a recidivist), but one that involves a particularly serious crime: because of the gravity of the offense, the case is accepted for prosecution and carefully prepared.

Likewise, though evidentiary difficulties may be present, a recidivist's case (which may or may not in-

Typically, prosecuting attorneys volve a serious crime) could gener-pared with 56 percent for the others. ally be accepted and receive special attention because it involves a of crimes, testimonial evidence of habitual criminal as determined by varying quality, and an assortment of the extensiveness and recency of the have been deterred under a more agdefendant's criminal history.

Repeat Offenders and Crime Control

Such decisions are analogous to an investment whereby a person reduces current purchases of consumer items in favor of acquiring a capital asset such as a stock whose appreciation prospects and dividends comprise the potential for greater benefits over the long term: Similarly, the prosecutor may have to give up some convictions in the current period by diverting some office resources from relatively convictable cases to more difficult but still convictable ones involving repeat offenders, in order to secure a greater reduction in future bility of conviction) or the seriouscrime rates and future work loads that is likely to follow the incarceration of those whose criminal histories reflect their relatively high potential for future criminality.

This reduction in future crime is conviction could be enhanced by as- likely to result from the swift prossuring the case receives a thorough ecution and incarceration of recidivists, which would not only in-This is similar to the decision typicapacitate the defendants but quite possibly deter their like-minded associates at large as well.

Such a policy appears likely also to reduce recidivism in serious crime. It is noteworthy that homicide arrests in the District of Columbia during 1973 involved defendants who were substantially more likely than other defendants to have prior arrests; 72 percent of homicide defendants had at least one previous arrest, as com-

This suggests that homicide may be the culmination of a violent criminal career and that some homicides could gressive program of targeting on repeat offenders.

The incapacitation effect of taking recidivists out of circulation is apt to be substantial. According to one study: "If we send every convicted mugger and robber to prison for five years, we could reduce this type of violent crime by a factor of five. It will take two to three years for the policy to be effective, for this is the time span needed to convict the majority of recidivists."2

Concentrating more resources on cases involving repeat offenders does not mean ignoring the strength of the evidence (as reflected by the probaness of the crime. It does mean district attorneys should consider investing prosecutory time in cases whose evidence is of below-average quality if and when recidivists are involved, just as prosecutors often do if and when a defendant has committed a heinous crime. This overall approach is illustrated by Exhibit 4.

Obviously, if the prosecutor's office seeks to win as many cases as possible during the year ahead, its priorities will be determined exclusively by its assessment of the strength of evidence and its enhanceability: the greater the perceived probability of conviction per unit of prosecutory resource to be expended for a given case, the more likely the case will be carried forward and receive the needed preparation. Likely

exceptions to such a policy would be prosecution of relatively weak cases EXHIBIT 4 when they involve especially serious crimes.

But if a district attorney is interested in pursuing a strategy whose purview includes maximizing future reductions in the crime rate (and prosecutory work load), office priorities will be governed by indications that the defendant is a repeat offender as well as (not instead of) the strength of evidence and seriousness of the crime.

The greater the prosecutor's desire to affect the future crime rate, the more weight he or she will give to the indications that the defendant is a repeat offender. How much more weight should be assigned is a question that each prosecutor's office must decide for itself. Given that decision, how might such a policy be applied on an evenhanded, systematic basis to the myriad cases urban prosecutors must process?

### A Technique for Putting Policy into Practice

Translating the foregoing policy into practice requires careful management of prosecutory discretion to assure that it is systematically and evenhandedly applied. The goal is to treat similar cases similarly. In effect, an evenhanded prosecutory policy for repeaters requires adherence to past prosecutive precedents in much the same way as court decisions are governed by judicial precedent.

But due to the typical prosecutor's enormous work load, this cannot be achieved by careful analysis of each recidivist's case individually and comparison with past cases to determine whether or how intensively to carry it forward.

However, there is a rough "proxy" for this kind of research. It is by no means infallible. The exercise of independent judgment by prosecuting attorneys is still reguired. Nonetheless, this proxy enables one to channel the recidivistoriented policy described earlier (Exhibit 4) from the theoretical plane to the operational level.

This proxy can estimate the probability of conviction, the gravity of the crime, and the extensiveness of the defendant's criminal history and, in conformance with the relative importance the office attaches to those meet certain criteria (for instance. three factors, can indicate (among

Overall Approach to Prosecuting Recidivists

The prosecutor's limited resources will Probability of Conviction 100% not only focus on an appropriate percentage of cases having a relatively high probability of conviction but also will be applied to cases involving serious crimes or recidivists even if probability of conviction initially seems lower than average.

prime candidates for more intensive preparation. The proxy is actually a statistical technique, or "model." that can express office policy in quantitative terms. Used in conjunction with a computer, the technique is an automated high-speed mathematical substitute for the type of research and wise have to be done manually, if at

This technique may be described as an automatic filtering device or a sieve that, when placed in the stream of cases, can pick out those that seem to warrant prosecution because their characteristics match office criteria in terms of extensiveness of the accused's criminal record, the seriousness of the offense, and the probability of conviction (as measured by the strength of the evidence). This is analogous to the Internal Revenue Service's use of computers to scan the multitude of tax returns in order to red-flag those containing items that charitable contributions that are abother things) those cases that are normally large in relation to reported

income).

The technique might be utilized in a way that permits screening assistants to request the computer (1) to take into account for a given case the probability of conviction, the gravity of the offense, the defendant's criminal history, and (2) to display on the decision making that would other. T.V.-like screen of the computer terminal an indication of the amount

> <sup>1</sup> Commenting on the discretionary authority of the prosecutor, a prominent criminologist writes, "By legal authority and by practice, U.S. prosecutors have the greatest discretion in the formally organized criminal justice network," Albert J. Reiss, "Discretionary Justice in the United States," *International Journal of Criminology and Penology*, May 1974, p. 195.
> <sup>2</sup> Shlomo and Reuel Shinnar, "The Effects of the Criminal Justice System on the Control of Crime: A Quantitative Approach," Law and Society Review, Summer 1975, p. 605.

> This assumes, of course, that the prosecutor's office collects and stores in a computer appropriate data for the statistical technique to 'work on"-that is, information on the accused's crime and criminal history and various elements indicative of the strength of the evidence (probability of conviction). Jurisdictions that have implemented PROMIS (Prosecutor's Management Information System) already routinely collect that data, and much more, on

of prosecutory effort that seems jus- appropriate for utilization retrospectified by those three characteristics of the case. 1

If the statistical technique has been designed to give extra weight to a defendant's criminal history, the computer-calculated estimate for the ing month) are analyzed by the comamount of prosecutory effort to allocate to a repeat offender's case could be large even though the probability of winning a conviction might be inone-half the average for all "street crime" arrests in the District of Columbia, for example). One interpretation of this small figure is that, even though the evidence as it now stands. seems of poor quality, the accused's criminal history (and/or seriousness of the crime) is such that the office appears justified in allocating more prosecutory attention than for most other cases in order to preserve or likelihood of a conviction could be enhanced.

On the other hand, the estimated low probability of conviction could signify (1) the defendant is, in fact, innocent, or (2) though he or she is guilty, the evidence is so poor that no amount of future prosecutive effort would secure a conviction. Hence, a proper interpretation of the computer-calculated estimate of prosecutive effort requires the exercise of independent judgment by screening prosecutors, who have at their fingertips many more facts than are taken into account by the statistical technique. application—prospectively and ret-In the example, the 16 percent proba-rospectively—of a prosecutive policy bility of conviction may be acceptable considering the criminal history of the defendant, but totally unacceptable if the evidence were tainted by patently illegal search and seizure—something a prosecutor would usually be aware of but a factor not among the data currently evaluated by the statistical technique. (The various elements the technique considers when determining "probability of conviction" are described beginning in Chapter IV.)

In addition to (or instead of) being used on a prospective basis to help district attorneys determine whether a case should be more carefully prepared in accordance with a recidivist-oriented policy, the technique is in an indictment: 16 percent.

tively. That is, it could serve as an auditing tool, whereby all cases (or a particular prosecutor's cases) processed at the screening stage during a past period (for example, the precedputer to spot those cases that seem as if they should have received more attention, but did not, and vice versa.

For example, the prosecutor's preceding month's incoming cases and red-flag 20 of those that were rejected for prosecution or terminated soon after acceptance even though they involved arrestees whose criminal histories were extensive enough to have apparently warranted more toward recidivists, assuming this intensive prosecution efforts accord- were desired? As noted earlier, such ing to office criteria.

The jackets of the 20 cases could be gather additional evidence so that the retrieved from the files and examined. Some, upon a closer look, may indeed have warranted rejection or dismissal; as indicated earlier, the technique that red-flagged them is not infallible—the judgment of prosecuting attorneys must still be applied, but preferably after the automated statistical analysis greatly narrows the cases to a manageable number so that attorney judgment can be brought to bear.

> Though not perfect, the statistical technique permits what otherwise would have been impossible: a reasonable, systematic, and evenhanded that focuses on recidivists to an appropriate degree (Exhibit 4).

> INSLAW staff are currently modifying the technique so it can be stages, taking into account changes in the probability of conviction either because new evidence was uncovered (or prior evidence invalidated) or, for example, because the case is closer to trial and this may induce the defendant to negotiate a plea. Once modified, the technique would be able to provide information along the lines of the following example:

- Probability that arrest will end in conviction: 10 percent.
- Probability of an arrest resulting

• Probability of a plea if the defendant is indicted: 48 percent.

 Probability of a guilty verdict if the case goes to trial: 79 percent.

Yet another application of the notion of case priorities might center on its use before a prosecutor's office consciously formulates a recidivistoriented policy. Decisions that relate to whether cases actually went forward can be analyzed as a basis to dedicated as low, say 16 percent (about computer, programmed to use the termine the relative weight given to statistical technique, could scan the criminal histories, seriousness of the crimes, and probabilities of convic-

> If the finding is that little or no weight was attached to the defendants' criminal histories, what are the implications of this for a firmer policy a finding would not imply that the probability of conviction and the seriousness of the crime should be ignored.

> However, a firmer prosecutory policy toward repeaters might involve establishing a career criminal unit and accepting more cases involving recidivists even when the strength of the evidence and seriousness of the crime are marginal. To add those cases might require accepting fewer cases of other types, in the absence of additional resources.

A tougher stance toward habitual criminals might mean policies that result in a reduced preindictment nolle prosequi rate for cases involving recidivists, more intensive efforts to secure stringent bail conditions and revocation of probation and parole, a speedier handling of these cases, and more intensive preparation of repeaters' cases, such as more thorough inapplied at successive prosecutive vestigative work and better communication with witnesses.5

> <sup>1</sup> The indication representing the amount of prosecutory effort could be based on past experience of the office, on current office policy (which may give more weight to the criminal history factor than was done in the past), or on the importance an individual assistant prosecutor may wish to assign to criminal history, offense seriousness, and probability of convic-

> Causes of, and solutions for, witness problems are treated in Institute for Law and Social Research, Witness Cooperation-With a Handbook of Witness Management (Lexington, Mass.: Lexington Books/D.C. Heath and

### Case Study: Recidivism and The Prosecutory Response To It in Washington, D.C.

The foregoing statistical technique at least five prior arrests. was applied to prosecutory operations in Washington, D.C., in order to obtain an overall indication of the extent to which the recidivist-oriented approach illustrated by Exhibit 4 was

reflected during the processing of street-crime felonies in 1973 and 1974. That is, to what degree were case-processing priorities in 1973 and 1974 affected by the seriousness of the crime, the extensiveness of the defendant's criminal history, and the and murder defendants.

probability of conviction?

appeared to have virtually no indecase-processing decisions, which were moderately influenced by the seriousness of the crime and heavily determined by the strength of the evidence. Prior to a more detailed discussion of these findings, a few comments about the prevalence of repeat-offender cases, the attrition of cases, and the conditions under which prosecutors had to work during the period studied are in order.

### Recidivist-Related Cases and Affrition

Statistics on recidivism in the District of Columbia for 1973 are similar to those reported earlier for the 56month period ending September 1975. For example, of the 15,460 local street-crime cases (including 6,750 felonies) prosecutors received in

- 9 percent of the defendants had at least ten previous arrests, exclusive of those for such relatively minor matters as disorderly conduct and traffic violations.
- 22 percent of all defendants had

• 17 percent of the defendants were arrested at least twice during the 12-month period

• 12 percent had at least two cases pending simultaneously in the local court having jurisdiction over street-crime cases.

• 20 percent of all defendants were on some form of conditional release at the time of their arrest, including about one-third of all robbery

Regarding felonies only, 62 percent The prior record of the defendants involved defendants with arrest records: 51 percent included defendants pendent influence on actual office arrested during the previous five years; and 11 percent involved defendants with ten or more prior ar-

Against this backdrop of recidivism, the attrition or fallout of cases during prosecution and adjudication was such that less than one of three arrests resulted in a conviction for anything. Of all felonies received by prosecutors in 1973, 23 percent were refused prosecution; 30 percent, nolled or dismissed; 2 percent, ignored by the grand jury; 3 percent, found not guilty; and 31 percent, found or pled guilty. (About 12 percent were still open by the end of 1973.) Therefore, even if arrested (and the chance of that for some offenses appears to study found was fairly common. Nor, be less than 5 percent<sup>1</sup>), the habitual offender seemed likely to escape court sufficiently inform witnesses conviction. Similar conditions prevailed in 1974.

### The Prosecutory Environment in 1973 and 1974

Several reasons help to explain why felony cases—and a significant number of recidivists—fell out of the

system after arrest but prior to the point where a plea or trial could oc-

For instance, an INSLAW study in 1973 found that the leading reason recorded by District of Columbia prosecutors to explain rejected or dropped cases was insufficient cooperation by lay (nonpolice) witnesses. According to prosecutors, witness noncooperation accounted for nearly 40 percent of the cases refused prosecution or subsequently dropped by prosecutors or dismissed by the court.

Witness problems appeared, in large part, to be caused by procedures that led to breakdowns in communications between police or prosecutor and witnesses. Of a sample of 2,997 witnesses, for instance, one in four could not be located at the address recorded by police at the crime scene. Thus, future communication with those witnesses—such as requests to appear at a lineup or in court—was severed. If these witnesses were regarded as essential, prosecutors probably had little choice except to reject or drop cases.

Also contributing to the noncooperation problem was insufficient sensitivity by police and prosecutor to witnesses' fear of reprisal, which the apparently, did police, prosecutor, or

1 See PROMIS Research Project Report No. 2, Expanding the Perspective of Crime Data: Performance Implications for Policymakers. For example, in 1973 there were an estimated 8,600 commercial burglary victimizations in the District of Columbia and 196 arrests for the

when or where it was expected. The prosecution and adjudication. net effect seemed to be an often confused witness who, despite the best of intentions, did not appear at the prosecutor's office or in court on time or even at all.

1973 and 1974 could keep pace with a burgeoning case load, the prosecutor's office processed misdemeanors and preindictment felonies in a mass-production, assembly-line fashion, where responsibility for a case and its witnesses shifted repeatedly from one prosecutor to another as the case proceeded from one prosecutive or court event to another. As with a manufacturer's assembly line, responsibility for a case was fragmented among several persons and time was at a premium. When someone was unable to supply a key prosecutive component, such as effective communications with witnesses, the case stood an excellent chance of being rejected, dropped, or dismissed—time pressures were often too great to permit identification of inadvertent errors, much less their correction.

Such a system left little or no time for prosecutors to determine why witnesses did not show up. Nor did operating conditions allow prosecutors to prepare cases as thoroughly asthey otherwise might have. The prosecutor's office, for example, did not have the budget to employ investigators, who could have enhanced the evidence in cases involving repeat offenders.

Resource constraints may also help explain the practice of utilizing the least experienced attorneys of the office at the beginning of the assembly line—that is, at case intake and screening. These less experienced prosecutors could not generally have cally devoting more effort to them in been expected to be as knowledgeable as veterans in such areas as interviewing witnesses, establishing a rapport with victims, initiating action to build up cases so they could withstand rigorous scrutiny at subsequent yound a reasonable doubt. prosecutive stages, and developing effective relationships with police investigators, who might have been prevailed upon to do additional spade work. The ability to perform such functions is likely to be especially critical when screening prosecutors deal with cases of habitual criminals, for many of these defendants seem to be extremely skillful in exploiting

about what was expected of them or weaknesses that develop during

The heavy case load in 1973 and 1974, in relation to prosecutory and judicial resources, surely affected the length of time cases were pending in the system, which, in turn, had an So that the resources available in impact on how effectively repeat offenders could be prosecuted. In 1973, for example, the average indicted felony spent 124 days in the system. from case screening to final disposition. Felonies that went to trial were in the system an average of 181 days. Average time from case screening to indictment was 36 days. The time a given case is pending between the various stages of case processing appears to be an important factor bearing on the likelihood that the defendant will fail to appear for a court proceeding. Delay tends to increase the failure-to-appear rate, which, in turn, is likely to mean further delay. during which time evidence could sour and witnesses' memories fade. thus reducing the probability of con-

Also, it is clear that the longer a defendant is on the street awaiting trial—especially a repeat offender the more likely he or sne is to commit another crime pending disposition of the current case. This would be particularly probable in jurisdictions where pretrial release criteria are generous. In 1973, over 80 percent of the "street crime" defendants in the District of Columbia were released pending disposition of their cases.

One way for the prosecutor's office to deal with such pressures on limited resources is to increase the proportion of recidivists' cases that would be among the 30 percent or so resulting in convictions. This objective could be accomplished by advancing repeat-offender cases and systematiorder to maintain a high level of witness cooperation and generally enhance the quality of evidence to increase the likelihood that the case will meet the trial standard of "be-

Indeed, senior prosecutors have stated that office policy was and is to devote extra effort to potentially convictable cases that involve repeat offenders.

INSLAW research findings indicate that such a policy might wellfocus on repeaters who are arrested not only for felonies but also for misdemeanors. This is so because many

habitual criminals appear often to diversify their offenses.2 Many repeat offenders do not appear to commit felonies exclusively. A recidivist arrested on a misdemeanor charge today may well have a string of prior felony arrests and vice versa. Obtaining a conviction in a current misdemeanor case might prevent a future

### Did Repeat Offender Cases Receive **Priority Attention?**

The foregoing statistics regarding the 1973-74 prosecutory environment in the District of Columbia were obtained from information stored by prosecutors in PROMIS (Prosecutor's Management Information System).3 whose extensive body of data on each case also encompasses those items used to analyze how case-processing priorities are affected by the seriousness of the offense, the gravity of the defendant's criminal history, and the probability of conviction. (The Appendix lists more fully the data used in the analysis.)

The analysis of the felony processing priorities suggested that the prosecutory effort given a case was generally insensitive to the defendant's criminal history; that is, eases involving repeaters were given priority only to the extent that convictions seemed relatively likely to result. The fact that the defendant was a recidivist did not reveal itself as having a separate. independent impact on the prosecutor's decision to allocate resources to

Such a finding does not mean that few recidivists were convicted or that the majority of felony convictions involved first offenders. Indeed, the conviction rate was higher for repeat offenders than for others. However, the findings suggest that this results from recidivists' cases being inherently more convictable, and not from the consistent implementation of a policy that targeted on repeaters per se. Witness problems were less likely in cases involving repeat offenders; the prosecutor was able to use leverage in plea bargaining in these cases. leverage that results both from repeat offender statutes and multiple pending cases: the nature of the crimes committed by repeaters appears to have made their cases inherently more convictable; and defendants who revealed ineptness by being frequently arrested cannot be expected to have contributed as much toward

the defense of their cases as other defendants.

Case-processing priorities did appear sensitive to the seriousness of the offense that gave rise to the case. Put another way, prosecutors were found to direct more effort toward felonies involving relatively serious crimes than they would have if they had been interested only in maximizing the probability of conviction.

Prosecutive effort was found to have been especially sensitive to the strength of evidence (probability of conviction)—about ten times more sensitive than to the seriousness of the crime.

To summarize, the prior record of defendants was found to have had virtually no independent influence on office case-processing priorities, which appear to have been moderately influenced by the seriousness of the crime and heavily determined by the strength of the evidence.

### Reconciling the Finding with Office

Prosecutors in the District of Columbia consider the finding that their prosecutive effort in 1973 and 1974 was not influenced by defendants' criminal histories to be at variance with their own experience and intuition. As noted earlier, senior prosecutors report that it was and is a matter of office policy to devote extra effort to potentially convictable cases that involve repeat offenders.

One possible explanation for the paradox of an expressed office policy on repeat offenders and a statistical finding that fails to disclose evidence of the policy may lie in the lack of suitable tools for monitoring and enforcing the policy. One way that senior prosecutors monitor adherence to policies is to review the daily calendars that have been annotated to reflect dismissals and associated reasons, the nature of plea settlements, and so forth. These calendars. however, do not contain any characterization of the seriousness or extensiveness of the defendant's prior criminal record, thereby depriving top management of the type of feedback by which to evaluate whether the office policy is being consistently followed by assistant prosecutors.

Under such conditions, it is understandable that assistant prosecutors would inadvertently deviate from office policy, for their instinctive criterion of success appears to focus more four experienced prosecutors and six

on conviction rates than on allocation police investigators, who focus exof more time to the prosecution of repeat offenders.

The typical prosecutive management system might be described as one where rank-and-file prosecutors are given extensive latitude in the handling of cases. The management system may generally intrude on this latitude only to the point of requiring sources, have highlighted some of the special accountability for a relatively small portion of the work load; those cases involving very serious crimes.

In a small-town environment where prosecutors would recognize the names of repeat offenders, the prosecutory management system might typically also hold rank-andfile prosecutors to a special level of accountability regarding the habitual offender. But in a large, urban office. the collective memory of the staff is not likely to recognize recidivists by name, and, consequently, the office is deprived of a "handle" to use when communicating priorities on that issue, whereas the legal charges constitute a "handle" to use when evaluating whether assistants are allocating sufficient time to cases involving serious crimes.

The rating that PROMIS generates to reflect the gravity of each defendant's criminal history is intended to be the "handle" or "proxy" for the seriousness of the accused's criminal record. However, in the jurisdiction studied, the ratings did not appear to have been utilized extensively.4

Given the foregoing conditions, the finding that, in 1973 and 1974, a defendant's criminal history did not have an independent effect on prosecutive effort is not necessarily inconsistent with top-management policy to the contrary.

### Repeat Offender Strategy in 1976

Recent developments indicate that the implementation of top-management policy regarding prosecution of recidivists seems much more effective in 1976 than in prior years.

Both the police and the court have also taken recent steps to deal more effectively with aspects of the repeat-offender problem.

Launched in August 1976 by the Metropolitan Police Department and the U.S. Attorney's Office for the District of Columbia, whose Superior Court Division prosecutes local street-crime cases, a special unit (Operation Doorstop) is staffed by

clusively on the serious, habitual criminal. According to the prosecutor's office, the objective of Operation Doorstop is to "stop the revolving-door justice that permits repeat offenders to escape the punishment they deserve."5

Press accounts, among other policies governing Operation Door-

- Repeat offenders are investigated, as appropriate, after arrest by the unit's prosecutors and police officers to build as strong a case as possible in order to minimize the chances of subsequent dismissals and to maximize the probabilty of conviction, (Similarly, the police department itself seems to be even more aware than in the past that arrests must be of a quality that they not only are accepted for prosecution but also can withstand closer scrutiny at later prosecutive stages.)
- A case involving a habitual criminal is not passed from one prosecuting attorney to another, assemblyline fashion; rather, it receives detailed attention from one prosecutor.
- Career criminals arrested while on probation or parole can expect the unit to try to hold them in jail while seeking to expedite the revocation of parole or probation. (The Superior Court has ruled that a probationer or parolee charged with a serious offense may be held without bond for five days, to permit sufficient time for a decision regarding revocation.) During its first 2 months, the unit identified 60 repeaters: 52 were jailed because of failure to make high bail or because of revocation of parole or probation.

of Columbia, as quoted in the Washington Post, August 12, 1976.

Washington Evening Star, August 11, 1976; Washington Post, August 12, 26, and October

<sup>&</sup>lt;sup>2</sup> Kristen M. Williams and Kathleen B. Brosi, "A Description of Patterns of Recidivism in the District of Columbia," INSLAW paper. November 1976.

<sup>3</sup> PROMIS has been designated as an Exem-

plary Project by LEAA. Such a designation is reserved for criminal justice programs judged outstanding, worthy of national attention, and suitable for adoption by other communities. "Street crime" prosecutors in Washington, D.C., rely upon PROMIS to help them manage more effectively an annual work load involving allegations of 8,500 serious misdemeanors and 7,500 felonies.

The PROMIS rating reflecting the gravity of the defendant's criminal history is being restructured by INSLAW in an attempt to enhance the rating's utility and acceptance.
5 Earl J. Silbert, U.S. Attorney for the District

- have been significantly reduced; for example, indictments have been returned within eight days of arrest. And the court is reported to have agreed to attempt to schedule preliminary hearings in a manner that will conserve the unit members' time in court.
- Realization by the police and prosecutor's office of the importance of witness management appears heightened. For example, the Met-
- duced a training film—for viewing at roll call—to acquaint officers with the scope and significance of the witness noncooperation problem and to instruct them in new procedures.
- being tightened. To keep repeat offenders off the streets, preventive detention procedures are expected to be used more frequently than in the past. In a related matter, legislation is pending that would reduce the likeli-

• Case-processing time is said to ropolitan Police Department has pro- hood of pretrial release for those arrested while already on conditional release (bail, probation, parole).

> Thus the conditions under which District of Columbia prosecutors now work with regard to targeting on • Criteria for pretrial release are repeat offenders—in terms of the resources, procedures, and assistance from other criminal justice components—seem to be markedly improved in relation to the prosecutory environment of 1973 and 1974.

### A Closer Look At the Analytical Technique As Applied in the District of Columbia

IV

The number of days District of Columbia prosecutors carried each case was used by INSLAW researchers as an indication of the amount of effort allocated to the felony case by the of-

Some may question whether the figure representing the number of days a prosecutor carries a case is an accurate enough proxy for the prosecutive effort or resources allocated to the case for the figure to have been used by INSLAW to draw inferences about the relative importance the District of Columbia prosecutor's office attached, in 1973 and 1974, to the seriousness of the crime, the gravity of the defendant's record, and the probability of conviction.

However, INSLAW is persuaded that the number-of-days figure is a suitable proxy even though it is less than perfectly correlated with the true amount of prosecutive effort in felony trial cases (if, indeed, one could imagine a perfect measure of prosecutory effort). The decision to carry forward a felony at each stage of prosecution appears, with few exceptions, to be equivalent to the decision to allocate more resources to the

lumbia, about one-fourth of all find empirically that cases with the more serious offenses.

felonies were rejected by the prose-best evidence and those involving the cutor at initial screening in 1973. Those rejected, obviously, received less prosecutive effort and were in cases. However, an examination of the system for less time than those the facts indicates that these presumaccepted. Slightly more than half of ably important cases were, during the those that were accepted were in-period studied, in the system longer. dicted in 1973. Indicted felonies were in the system 109 days longer, on av-tion that time-in-system might be an erage, than other cases originally ac-unreasonable measure of prosecucepted as felonies; we know that in- tory case-processing priorites. dicted felonies received more prosecutive attention per case than unindicted felonies. At the next stage, 27 percent of the indicted felonies went to trial. Indicted cases that went to trial were in the system 78 days longer, on average, than those that were dropped or involved guilty pleas; in all likelihood, the former received more attention per case than the latter. Similar conditions prevailed in 1974.

Other facts also support the soundness of using time-in-system as a proxy measure of the amount of prosecutive effort or resources allocated to a case. If the cases that the prosecutor viewed as most important were, in fact, speeded through the system so that time-in-system were not a good measure of prosecutory To elaborate, in the District of Co-priorities, then one would expect to

most serious offenses would be in the system for shorter periods than other This operational reality belies the no-

In short, we are not aware of any factors that would make errors in the proxy measure (number of days the case is carried) distort the study's findings, reported earlier.1

Another reasonable question to pose is this: If felony cases involving defendants with criminal histories received no more prosecutive effort than other felony cases, could this have been caused by a greater tendency for defendants with prior records to plead guilty (rather than risk going to trial), and not by any lack of concern by the prosecutor about the defendant's record? The data indi-

From would have to be nonrandom ones to distort the findings, such as those that would have been generated had the prosecutor's office consistently followed the practice of accelerating the processing of recidivists' cases. but not of cases involving stronger evidence or

cate that felony cases accepted by the fenses or convictions, and that the technique prosecutors can use to prosecutor and involving defendants with prior arrest records were no more likely to leave the D.C. Superior Court with a plea of guilty than felony cases accepted by the prosecutor and involving defendants with previously "clean" records (33.5 percent for both groups), and were more likely to go to trial (19.8) percent and 13.9 percent, respectively).

What about the validity of defining a defendant's criminal history in terms of prior arrests (rather than convictions) and of using this as an indicator of recidivism and a predictor of future criminality by the defendant? For purposes of statistical analysis, at least, arrest data seem valid<sup>2</sup> for these reasons among others:

- Arrests are likely to be correlated with convictions if only because the latter cannot occur without the
- Exhibit I illustrated that a small number of persons accounted for a disproportionately large number of arrests, prosecutions, and convictions. This phenomenon would be highly unlikely if arrests were not correlated with convictions and reeidivism.
- Two researchers report; "The best data on recidivism we have are those based on arrests . . . This is regrettable, for intuitively we hesitate to use arrest data. . . . Fortunately, there are several very exhaustive studies investigating this problem, each involving several thousand arrests. Both showed that above 90 percent of the arrests investigated were based on solid evidence, and the reasons charges were dismissed or reduced to misdemeanors were not related to the weight of the evidence but were extraneous (desire to reduce court loads, unwillingness of the witness to appear in court, etc.)."3
- A preliminary report of ongoing INSLAW research on recidivism suggests, "Past criminal history seems to be a good predictor of future criminal activity." (Of the six items used to define "criminal history," all but one—use of an alias—pertained to prior arrests.4)
- An alternative measure of recidivism was used, but this did not significantly change the findings. Recognizing that the number of prior arrests is unlikely to be perfectly correlated with the number of prior of-

most adept repeat offenders might have the fewest arrests, INSLAW attempted to minimize this problem in a subsequent analysis by using another measure of criminality; whether the victim in the current case knew the defendant prior to the crime. This was done on the theory that persons who choose illegal activities as an "occupation" will be inclined to select strangers as their victims to reduce the likelihood of being anprehended. The introduction of this factor did not materially after the conclusion of the earlier work.

Other INSLAW research has found that defendants with prior convictions are relatively more likely to be convicted in the future. Is not this inconsistent with the present finding that, in 1973 and 1974, the criminal histories of defendants in the District of Columbia had no bearing on the amount of prosecutive effort devoted to their cases? No, because recidivists, by definition, are arrested more frequently than other types of defendants and, therefore, have a greater exposure to conviction. Whether these arrests received prosecutive attention appeared to depend primarily on the likelihood of described in greater detail in Chapter conviction, secondarily on the seri- III, cases involving repeat offenders ousness of the crime, and not at all on can be expected to be more convictathe defendant's criminal history.

Although findings indicated a lack of special concern during 1973 and 1974 about repeat offenders by prosecutors in the jurisdiction studied, perhaps this really reflected legal constraints and not prosecutor preferences. That is, to the degree that the findings reveal an indifference about defendants with criminal records, it may be the law's indifference rather than the prosecutor's. However, it would seem naive to ignore the simple fact that the prosecutor does have latitude in allocating resources to cases and in electing to drop cases, and can increase the likelihood of conviction in a given case by becoming thoroughly acquainted with its details and by initiating investigative activities. Hence, while prosecutory discretion is limited, the prosecutor appears to have an opportunity to concentrate resources on cases involving repeat offenders.

### Measuring the Probability of Conviction

As noted previously, the statistical

monitor repeat-offender policies generates estimates of the probability that a given case will end in conviction. The method does so by considering whether various factors, relating to the strength of the evidence. such as those listed below, are present (see Appendix). Note that some of the seven strength-of-evidence items listed below are not evidence per se but, for purposes of analysis. are valuable as indicators of (or proxies for) the strength of evidence:

- Witnesses constitute a measure of the amount of testimonial evidence on behalf of the government in a case.
- Tangible evidence refers to such items as recovered stolen property. weapons, etc.
- Days between offense and arrest is included because of the expectation that, as the time gap widens, the quality of testimonial evidence will decline.
- Victim is a business or institution; if so, one would anticipate that a better case will result because of the availability of employees paid by the employer to make court appearances, guards, cameras, and the like.
- Defendant's criminal history: as ble than others because witness problems are less likely and the prosecutor's plea bargaining leverage is enhanced, among other reasons.
- Involves a stranger-to-stranger situation; if so, the expectation is that testimonial evidence would be less difficult to obtain from the victim than when the victim and defendant knew one another prior to the offense, in which case fear of reprisal might be a more important factor.
- Age of the defendant: older defendants are anticipated to be more experienced and interested in beating the system than are young suspects.
- Number of codefendants: complications are expected to increase as

<sup>2</sup> Future research will utilize conviction data to define criminal history in order to determine if the findings will be different from those based on arrest data.

<sup>3</sup> Shlomo and Reuel Shinnar, "The Effects of the Criminal Justice System on the Control of Crime: A Quantitative Approach, \*\* Law and Society Review, Summer 1975, pp. 592-593. <sup>4</sup> Kristen Williams, Preliminary Report:

Predicting Recidivism with PROMIS Data-Preliminary Results from the Analysis of Defendants in 1973 (Washington: INSLAW,

increases.

The strength-of-evidence items above are listed in descending order of their impact on the probability of conviction. As indicated, witnesses and tangible evidence are the top determinants of whether a prosecution will result in a conviction. Exhibit 5 indicates the extent to which their presence enhances the chances of conviction.

### In Conclusion . . .

The standard on screening criteria proposed by the National Advisory Commission on Criminal Justice Standards and Goals states that "the prosecutor should consider the value of a conviction in reducing future offenses, as well as the probability of conviction on appeal.'

pected to continue. . . . "5

rating technique described on these creased. The only thing that depages are wholly consistent with the creases—as it should—is the amount Commission's recommendation and of time between indictment and ulticonstitute a reasonable response to mate disposition."7 the plea of the citizen quoted at the beginning of this report: "We should begin to be less tolerant of repeat offenders."

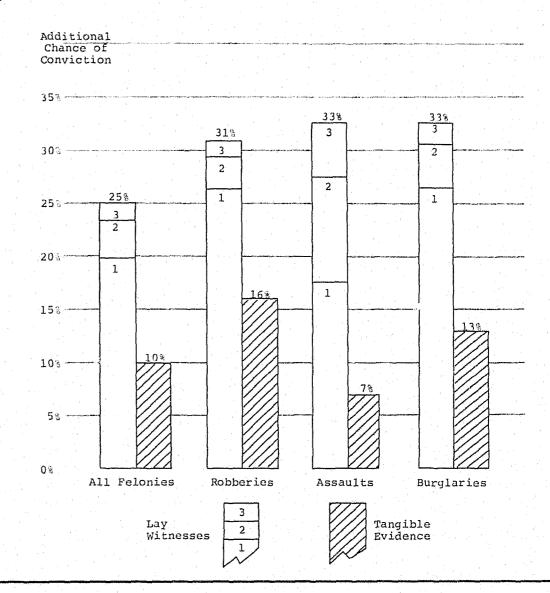
As a Justice Department spokesman remarked, "It is just a question of putting . . . your professional prosecutors-competent, experienced, full-time lawyers—against the professional criminal. When this conviction and affirmance of that happens, it is no contest. With proper screening of defendants to make sure When considering the value of carthat resources specially set aside are rying a case forward, prosecuting at- actually used on the professional

the number of codefendants in a case torneys are asked to take into ac- criminal, the results have shown that count "the offender's commitment to the likelihood of indictment, the criminal activity as a way of life; the likelihood of conviction—usually by seriousness of his past criminal activiplea, but often through a wellity, which he might reasonably be exprepared and well-tried case leading to a guilty verdict—and the likelihood The general strategy and the case of appropriate sentencing are all in-

Richard L. Thornburgh, Assistant Attorney General, Criminal Division, U.S. Department of Justice—as quoted in LEAA Newsletter, June 1976, p. 2.

### EXHIBIT 5

Effect of Different Numbers of Lay Witnesses and the Recovery of Tangible Evidence on the Probability of Conviction for Selected Felony Offenses (Washington, D.C.: 1974)



<sup>5</sup> National Advisory Commission on Criminal Justice Standards and Goals, Courts (Washington: Government Printing Office, 1973), p.

Additional information about the technical aspects of the analytical technique discussed here is contained in an article by INSLAW staff members: Brian E, Forst and Kathleen Brosi, "A Theoretical and Empirical Analysis of the Prosecutor," Journal of Legal Studies, Volume 6, January 1977.

### Data Elements Used in the Analysis of Felony-Processing Priorities

### Appendix

(Washington, D.C.: 1973-1974) Data Flements

Seriousness of the offense that gave rise to the case:

Sellin-Wolfgang index of crime seriousness Maximum sentence in years associated with the most serious charge brought by police officer Defendant's criminal history:
Number of known prior arrests
Whether arrested within past 5 years
Probability that the defendant in the case will be convicted.

As Estimated by Strength-of-Evidence Indicators:

Number of nonpolice witnesses cited by police at time of arrest.
Whether stolen property, weepon, or other

Whether stolen property, weapon, or other

tangible evidence was recovered Number of days between offense and arrest Whether the victim is a business or institution

Defendant's criminal history
Whether a stranger-to-stranger crime
Age of defendant in years
Number of codefendants
Number of days the prosecutor carries the case

