# MICHICAL DEPARTMEN' OF CORRECTION\_



	-					
		o di indi				
						I
•						
						i
						; ;
						£
						2
					•	

### NCJRS

APR 3 1979

## ACQUISITIONS

# **DIMENSIONS 1977-78**

#### **Michigan Corrections Commission**

G. Robert Cotton, Ph.D.
Florence R. Crane
Thomas K. Eardley Jr.
Don P. LeDuc
Duane L. Waters, M.D.

Governor William G. Milliken Director Perry M. Johnson Editor Gail R. Light

# Foreword


The appearance of this report is a decided departure from previous annual reports. In many ways it more closely resembles a typical annual report than did its predecessors. Previous reports gave readers substantially more explanation of institutions and bureaus. This report excludes most background material and discusses only activities, accomplishments and problems during calendar year 1977 and the first half of 1978. Persons wishing more information on prisons and bureaus, including probation, parole and community

corrections should contact the department's Office of Public Information.

Another important change in this year's report is the appearance of the statistics. We think they are easier to read and understand this year.

We also are pleased at the contributions of the state's prisoner-artists. We think they give Dimensions a new dimension.

The Editor



Lawrence Kuligowski

## **Production Notes:**

#### **Statistics**

The statistical data in this report came primarily from information systems maintained by the Data Systems Section, Management Services Division within the Bureau of Administrative Services. Information on court dispositions came from the various felony courts in Michigan.

Those involved in the preparation and presentation of the statistics:

Jack A. Boehm, administrator of Management Services Division

Donald L. Matthews of the Data Systems Section David C. Viele of Management Services Division

#### **Printing**

All phases of production including typesetting, keylining and printing were provided by Reproduction Services, Department of Management and Budget.

Additional information on the production and content of this publication can be obtained by contacting the Office of Public Information, Michigan Department of Corrections, Stevens T. Mason Building, P.O. Box 30003, Lansing, Michigan 48909.



Otto Bryan

## The Artists

# Robert Pingilley Camp Brighton The Boss' Daughter

I was born in Detroit on Feb. 18, 1930. I have three fine boys — 20, 23 and 25 years of age. Necessity is the mother of invention, and when I came to prison I had to invent an income as I was completely without money. Painting was my choice of hobbycraft because it costs practically nothing to get started. I have been painting now for about 10 years. It has supplied money for my every need in prison and enabled me to put a little away for economic needs upon my release. I hope to paint a number of pictures when I get out and have a one-man show. Then I will decide if painting will be my vocation and life's work.

#### Richard Ward State Prison of Southern Michigan Glass Mind

Rick Ward has been an inmate in the State Prison of Southern Michigan for 14 years for armed robbery. The past three years have been spent in the psychiatric ward after numerous suicide attempts. His almost total alienation and inability to communicate his feelings led his therapist to introduce art as part of his therapy. The only materials available were crayons, oils, pastels, and clay. What resulted was a cathartic purge of expression that has led Rick to achieve what he calls a "rebirth" in that the therapeutic uncovering and reconstructive processes have provided a change from self-destruction to living.

#### S. Laal Allen State Prison of Southern Michigan Child and Doll

I am 37 years old, born and raised in Detroit and attended public schools there but had no interest nor did I display any artistic talent while in school. Only years later while in federal prison did I discover my natural talent. There was another artist there whose work inspired me to obtain the necessary materials and try it myself.

That was in 1968, and I've been into art ever since, but my break came in cultivating my talent in New York City. I was fortunate to study privately with Edward Abdo who was an instructor at the Art Student's League in New York City.

I've been in shows all over New York State and New York City. The most recent before my incarceration was a show sponsored by the Detroit Council of Arts.

#### James Wimberley Muskegon Correctional Facility

He was born on July 4, 1955 in Detroit. He started drawing at about six but never took any classes in art: "It was just something for me to do in my spare time. My favorite things to draw are animated objects."

#### Roger Stephenson Muskegon Correctional Facility

Art is a hobby that demands much of my time, although I have no complaints about that. I intend to attend Wayne State in the future and continue my education. Of course, art will be my major.

#### Gordon Dawson Muskegon Correctional Facility

I am 22 years old and interested in all types of art. My favorite medium is quill pen and ink, because I have to discipline myself, and it shows in my work. I intend to expand my knowledge of art through further training.

#### **Rubin Smith**

#### **Muskegon Correctional Facility**

Since I have been a resident here at the Muskegon Correctional Facility my activities have produced a newly discovered channel for my direction, with being constructive, as well as engaging. My direction, which stems from my rapid development within the field of fine art, has indeed enhanced my mentality in dealing with life on a personal and social basis. Speaking perspectively, I am now provided with an identity, along with a source to identify with.

#### R. Otto Bryan State Prison of Southern Michigan

Otto is self-taught in the field of art but has gained substantial recognition over the years. His work has been shown in several Michigan exhibits, and he has sold much of it. Much of the money from the sale of his art work goes to charities. He has been a resident of the honor block at SPSM for several years and was an assistant to the art instructor at the prison. He works for the prison newspaper.



Carlton Inveard

#### Lawrence Kuligowski Michigan Reformatory

I started drawing in September, 1977. Before that, the only art work I did was in grade school. I became inspired to draw by observing one of the other residents doing some portraits.

I am attending the COPE college program here at the Reformatory and will have my associate's degree in May, 1979. After that I plan to get into the extension program through Central Michigan University and work on my bachelor's degree.

I doubt that art will be my career, because I am the resident supervisor of the NARCONON drug program and am going to continue working to help people when I get out by coming into various institutions and running drug programs. I do know that my art work will be a predominate hobby.

I am only 22 and have a long time yet to improve myself not only in my art work but also in life.

#### Carlton Inyeard Marquette Branch Prison Bar Scene

The pastel is a copy of a picture about awakened memories of a neighborhood bar where we used to stop after work. We often sat and discussed the world situation and on rare occasions, confided our dreams of rising above this.

#### Maxine Kelly Huron Valley Correctional Facility

As a child I was extremely hyperactive and channeled my energy into drawing. While incarcerated at SHAR House — Huron Valley — I was encouraged by staff and residents and the institutional art teacher to gear my artistic talent to a professional level.

At the age of 23, I'll be returning to society. I plan to work with children. I hope that my encouragement will be used in a positive way: Perhaps preventing one of them from having to go through a life style of drugs.

#### Gail McRaft

#### **Huron Valley Correctional Facility**

It was discovered at an early date in my childhood, the ability I possessed as an artist. Throughout the years, I've done several paintings and drawings, along with exhibiting in an art show in Detroit.

My greatest ambition is to receive a high school diploma and later attend Wayne State University. I would like to study sociology so that I may become a counselor working with parolees. My other goal is to, one day, present the Detroit area with a one-person art exhibit.

#### DeWayne D. Weaver State Prison of Southern Michigan

Weaver is a 32-year-old Pontiac resident. When he first came to prison he was physically disabled and couldn't go on work assignment so he was put in school. It was here that he got interested in art.

#### George G. Johnson State Prison of Southern Michigan

Johnson, 30, is from Minneapolis, Minn. He became interested in art by watching other prisoners in similar activities and decided to try his hand.

# Raymond L. Gray State Prison of Southern Michigan I Remember Malcolm

I am 26 years old, a native of Detroit. I am a self-taught artist; have been involved seriously for about six years.

The picture "I remember Malcolm" was done in the latter part of 1975, early 1976. It's an attempted biography done in pastels.

I enjoy the freedom and flexibility that art allows me in self-expression.

In the event I ever get out of here I plan to continue my artistic search.

#### Jerry D. Williams Kinross Correctional Facility The Cell

I'm a 30-year-old Detroiter. Unfortunately, I've spent the greater part of my life searching for some elusive quality — or maybe self-identity. Confusion and inner conflict have been the causes of countless mishaps with life, the laws of society, and myself. Before coming to prison with a 12 to 24 year sentence, I'd been completely unaware of the natural order of life. Perhaps this was because I've always looked outward or away from myself while searching for something to give my life meaning, but one day while laying in my cell trying to keep from going crazy, I came to the realization that one can only find himself by first looking inward. As a reminder of what it took to make me discover myself I painted "The Cell."

I've taken classes and earned a general education diploma (GED), and I'm presently enrolled in Lake Superior State College. Someday, I hope to be able to secure my livelihood as an artist, writer, and most important, a servant of God, for had I not come to believe in Him, I could never hope to find self-fullfillment.



George G. Johnson

# **Table of Contents**

Foreword	2
Production Notes	3
The Artists	4
Michigan Corrections Commission	
Change	13
Prisons	14
Health Care	27
Prison Industries	30
Probation and Parole	36
Community Corrections	40
Outside Forces	42
Internal Operations	46
Appendix	47
State Corrections at a Glance	
Charts	51



Otto Bryan

# The Michigan Corrections Commission

January, 1978

#### Thomas K. Eardley, Jr.

Chairperson

Wyoming

First Joined the Commission: December, 1975

#### Don P. LeDuc

Vice Chairperson

Okemos

First Joined the Commission: October, 1977

#### G. Robert Cotton, Ph.D.

Grass Lake

First Joined the Commission: September, 1966

#### Florence Crane

Ann Arbor

First Joined the Commission: September, 1964

#### Duane Waters, M.D. (not pictured)

Manistique

First Joined the Commission: April, 1964



Left: Thomas K. Eardley, Chairperson Right: Don P. LeDuc



Left: Florence Crane Right: Director Perry Johnson



Left: Warden Charles Anderson Right: G. Robert Cotton

# Director's Message

By Perry M. Johnson

Scientific classification of offenders is the most effective way I know to protect the public, save tax dollars and make the best use of human resources. Failure to develop a valid, effective classification system can crowd prisons and increase the possibility of risk to the public from parolees, correction center participants and escapees.

Consider the following: We had 14,700 prisoners in Michigan (July, 1978,) which is more than 2,000 over our rated capacity. Our immediate problem is that 2,000. But there are 48,000 persons under felony sentences in Michigan. The majority are on probation; others are on parole or in community halfway houses. A large part of our problem, and that of other states as well, is that there has been a shift in policy which has classified more of the 48,000 to prison and fewer to probation over recent years. With a pool of 48,000, it does not take a profound shift to add several thousand to the prison count. In the present instance, it isn't a formal change in policy which has occurred. It is one of those general public reactions reflected in the day-to-day practices of prosecutors and judges. In many respects it is an emotional response — not one that was planned or which has a rational basis or which has even been formally enunciated in any way. But it has brought thousands of people to prison across the country.

(At the time of this writing it appeared likely that Michigan voters would approve the elimination of good time on the minimum sentences of a variety of crimes ranging from attempted burglary to murder. The department predicts a prison increase of from 2,000 to 4,000 over a period of time.)

And yet the vast majority of people in our prisons will never be reimprisoned for a new crime following their release. On the other hand, we are all familiar with probationers, parolees or persons housed in corrections centers who have gone on to commit very serious crimes.

The advantage of being more accurate about who we confine and who we release is obvious to us all.

Fortunately, there are sound alternatives available to us. As I have already noted, we are classifying or screening people inefficiently in the broad view of the best interest of the public. (Obviously, I am using the term "classification" broadly to include decisions at all points in the correctional process.) But decisions as to who is to be locked up, for how long and under what conditions are particularly crucial. This is because secure institutions are exorbitantly expensive and in short supply. And we know that many convicted felons can be managed safely in the community, and there are alternative ways of punishing people. Restitution is one of the oldest and best examples of what I mean. However, if we can properly identify those offenders who are truly dangerous or persistent repeaters, we can use our scarce resources effectively and still provide for the public protection without inflated prison

A few years ago we became acutely aware of the inadequacies of traditional wisdom in Corrections with reference to security classification and the parole decision-making process. Key staff agreed that our first order of business had to be to develop objective, valid, and effective classification criteria. So our main push in research for several years has been to develop these tools. By order of priority, we wanted to develop criteria for identifying dangerousness, property risk, escape proneness, and to be able to identify potential problem offenders within the institution. We have, as you know, developed the criteria for dangerousness and property risk.

Because of the department's improved ability to classify according to risk, we have dramatically increased the number of prisoners we house in community status in Michigan. During this time, we have tripled the population in the community and now have more than 1,200 of our prisoners living in the community at any given time. They are carefully screened for that placement, and their risk potential is an important part of that screening. We have some people out in centers not only months but years ahead of their earliest possible parole date. Let me review the record of performance of the people in our halfway houses last year:

Nearly 3,400 people went through the center with a new felony rate (charge) of 3½ per cent — much lower than for parolees. The annual cost savings to the state was more than \$2 million in operating funds not to mention the \$50 million to \$60 million it would cost to construct prison beds for those persons.

If the kind of screening for risk we were beginning to use in the prison can be expanded to the much larger arena of the criminal justice system so that it is done all the way down the line by prosecutors and judges and in the juvenile system, the payoff can be profound. Frankly, if there is another way to go which will allow us to really do the job of protecting the public without bankrupting it, I don't know what that might be.

Imprisoning more people indiscriminately is not the right way to go, and it is not necessary. If we simply classify people intelligently and rationally, we can better protect the public, provide them more for their tax dollars and, incidentally, improve public confidence in the system.



Maxine Kelly



Raymond L. Gray

# Change.

We make it ourselves because it seems needed. Outside influences force change, too.

We can start out wanting one kind of change and end up getting another.

We can ignore change, encourage it, feel helpless in its movement or direct it to our best advantage. Change. It must happen.

It happens in Corrections. We make it happen; we watch it happen.

Prisons change. Employees get more training and learn more skills. Prisoners know more about their rights and the rules; due process is increased.

Prisons change. They look different — less bars, more glass. They get crowded.

Prisons change. The public seems angrier; new laws are passed; more people come to prison; sentences are longer.

The entire correctional process changes: It redefines itself or it reminds itself of an old direction which had been forgotten. It puts new stress on old goals. It finds new ways to do old jobs better. It changes.

The community forces change above all else—not by a logical A to B plan but often by its anger and criticism. Other parts of the public system respond. They change and cause change. More people come to prison and they come to stay longer. New laws are written; old laws are interpreted differently.

Change is not synonymous with good or bad. But it can be turned into one or the other.

When prisons become crowded, they change their operation to compensate. Usually, the change is bad. But crowded prisons also cause good changes — expansion of prison alternatives is the most obvious.

Ideally, change should come only after a close look at the possible results and the alternatives.

In Corrections, intuition is not acceptable. Concepts and programs must be tested, evaluated, examined. Then comes change — elimination, expansion, redirection.

Michigan's correctional system grew substantially in 1977 and the first half of 1978. It examined the changes it had made or had been forced to make earlier and tried to refine and polish them.

It looked at old programs and asked questions: Should this change? How should it change? It worried about the changes it saw coming and those that wouldn't come but should.

There were practical matters — more beds to find, more prisoners to contain, new prisons to be opened and staff hired.

How do you make the best use of the space — 7,500 "secure" beds and 14,800 prisoners? Who should go to a halfway house; who is dangerous; who is likely to escape; what's the best way to keep prisoners from escaping; how should we supervise parolees and probationers; how do we hire more minority and women employees; how do we train our staff to be "professionals"; how do we get the public to understand; what functions of the correctional system best protect the public — punishment, isolation, rehabilitation or deterrence?

Where are we going; how are we going to get there?

The Michigan Department of Corrections reached for those answers in 1977 and the first half of 1978 knowing that the answers would help to control and direct the changes.

# **Prisons**

Sound classification of prisoners is essential to good prison management and to public protection.

Security classification is the chief concern: Is the prisoner likely to escape? Will he assault other prisoners and staff? Can he be trusted in a community setting? How well will he behave on parole?

Program classification also is important in providing opportunities for change. If a prisoner completes certain programs and activities, does that mean he is more likely to succeed on parole than one who does not? Should the State of Michigan improve vocational offerings and in what areas? Is it more important to give a prisoner an academic education or on-the-job work experience?

Every year the Department of Corrections reaches out for more definitive answers to these questions through scientific research and study. Every year more answers are found.

## **Prison Escapes**

The number of escapes, walkaways and prisoners going AWOL from furloughs and correction centers was down during the first six months of 1978 when compared with the first six months of 1977 (362 in 1978 compared with 489 in 1977).

Nevertheless, the problem remained serious enough to warrant the continued attention of department executives.

Research on how to predict whether a prisoner is likely to escape began in 1978 and was expected to be completed in early 1979.

It was estimated in 1978 that the state's correctional system contained 7,500 "secure" beds while the prison population nudged 14,800. Accurate classification became more and more essential.

#### **Risk Prediction**

New risk factors to better predict behavior of male parolees and to be fairer in prisoner classification were adopted in January, 1978, after research which had begun more than three years earlier.

Preliminary factors predicting assaultive crimes were first used in parole and classification decisions in June of 1976.

The refined risk factors were expected to allow department personnel to correctly classify a higher proportion of prisoners as either high or low risk for violence and property crimes while on parole. In addition to being able to make fewer mistakes in classification, the new factors are believed to be more equitable for prisoners because they are based more closely on a person's behavior and less on things over which the prisoner has no control.

In addition to refining the factors that predict assaultive crime, the department came up with factors that predict property crimes.

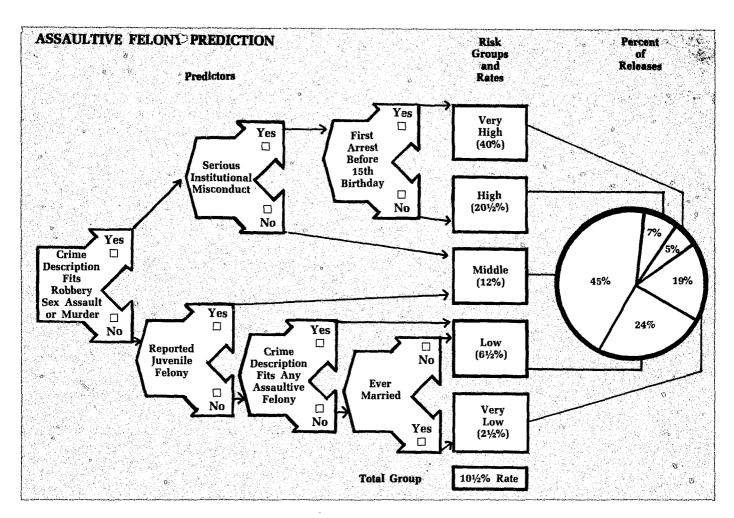
All factors were identified by using a sample of 2,000 men paroled in 1971. Half the sample was set aside for validation. Using the other half, various combinations of variables were tabulated against behavior on parole to determine which combinations seemed to best predict violence.

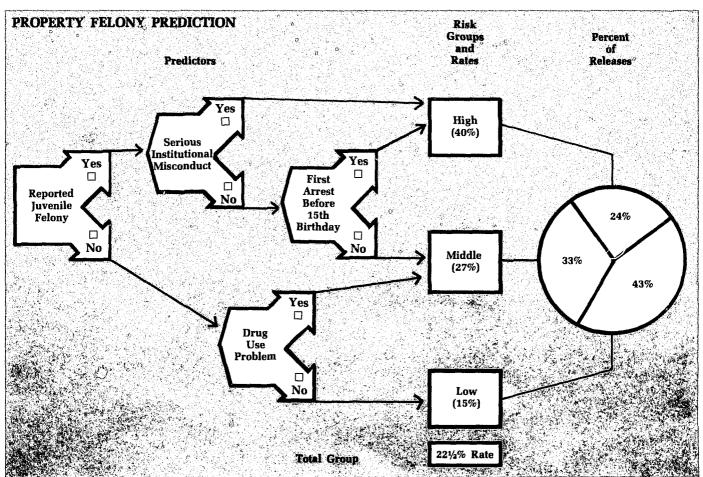
If prisoners have all the following characteristics, they will be classified as being a very high risk for violence:

- Serving time currently for a crime that fits the description of a robbery, sexual assault or homicide.
- Being found guilty of major misconduct while in the institution or involuntarily placed in administrative segregation by the prison's Security Classification Committee.
- First arrested or had a petition filed for any criminal behavior prior to his 15th birthday.

Those with only the first two characteristics are classified as "high" risk for violence.

Prisoners identified as very high or high risk are restricted from participating in some community programs and are less likely to be paroled. For this reason, persons with these designations are entitled to administrative hearings to challenge the factualness of the information that was used in determining the risk category.





Those screened as high risk for property crimes also are entitled to an administrative hearing.

A prisoner with all the following characteristics is likely to commit a property crime while on parole:

- Has a reported juvenile felony.
- Is guilty of serious institutional misconduct.
- Has his first arrest before his 15th birthday.

Persons who fall into the "very high risk" for violence category probably represent about 5 per cent of all persons released from prison in any one year. Of that, 5 per cent, or 40 out of every 100 can be expected to be arrested for a violent crime within a year or two after release from prison.

Of all parolees, about 10.5 in 100 are arrested for crimes of violence while on parole, which means the very high risk offender is four times as likely to commit a violent crime as the average parolee. The "high" risk for violence offender probably makes up 7 per cent of all persons released from prison in a year. About 20.5 of every 100 can be expected to be arrested for a crime of violence.

At the other end, prisoners who do not have those characteristics, who are not serving time for any crime that would fit the description of an assaultive felony and who were married before the current offense are classified as very low risks for violence.

-These persons probably account for 19 per cent of all prisoners released every year. Of those, about 2.5 in every 100 will probably be arrested for a crime of violence a year or two after release from prison. A prisoner will be classified as "low" risk if he does not have a reported juvenile felony but his crime fits the description of any assaultive crime. If it does not but he was not married before the offense, he is classified as "low" risk also.

Middle risk offenders probably account for 45 per cent of all persons released from prison and are expected to do about as well as the average parolee.

The study covers only persons released from prison. The department continues to believe that it should be expanded to all convicted offenders so the judges who wish to do so may use this kind of information in their sentencing.


## **Crowding**

In an 18-month period (Jan. 1, 1977 to June 30, 1978) Michigan's prison population grew by nearly 2,500; the capacity of its prisons had expanded by only 1,300. At the end of June, 1978, 14,800 prisoners were in a system designed for 12,800.

The lopsided population-capacity figures were nothing new to a system which had been crowded since early 1975. The disparity between capacity and population remained fairly steady despite the acquisition of:

- The Riverside Correctional Facility in January, 1977.
- The new medium security unit on the north end of the State Prison of Southern Michigan at Jackson in June, 1977.
- The Kinross Correctional Facility near Sault Ste.
   Marie in January, 1978.
- The Michigan Dunes Correctional Facility near Saugatuck and Holland in July, 1978.

The new state prison for women near Ypsilanti (Huron Valley Women's Facility) did not expand the capacity of the system but it did provide a more humane setting for the incarcerated female offender.



James Wimberley

The department was not successful in acquiring two facilities in southeastern Michigan for prisons.

One was the Child Development Center in Wayne County for which the Women's Division of the Detroit House of Correction was sought as an alternative.

The other was the L. H. Hudson Warehouse in downtown Detroit, which had been sought for a 600-bed prison. It was withdrawn from the market by its owners in early 1978.

Legislation enabling the state to purchase the Women's Division from the City of Detroit and to construct a 600-bed multi-security prison on the site was adopted in 1978, but it had not been purchased by July, and negotiations on the sale continued. Initially the existing structure was to be used for 320 men until the new 600-bed prison was done.

The department made little headway in finding sites other than the DeHoCo land for its proposed regional, multi-security prisons.

In the meantime, the number of women committed to prison for felony crimes was increasing dramatically.



Rick Ward

The alarming rate at which the population of incarcerated women was growing was noted in the department's August, 1977, population projection report.

It said the number of women sentenced to prison climbed from 191 in July, 1973, to 502 in July of 1977, an increase of more than two and one-half times over a four-year period.

By July, 1978 there were 602 women in Michigan serving a prison sentence; in July, 1974, there were 188.

Of the total, 394 were imprisoned at the women's prison, 52 were in the Kalamazoo County Jail because of the lack of space at the state prison and another 156 were living in corrections centers.

By mid-1978 the state was looking for a facility to convert to additional prison housing for women and planning for a second state facility for women.

During 1978 the department was formally told that it would have to abandon Camp Hoxey near Grayling in November of 1979, a loss of 80 beds.

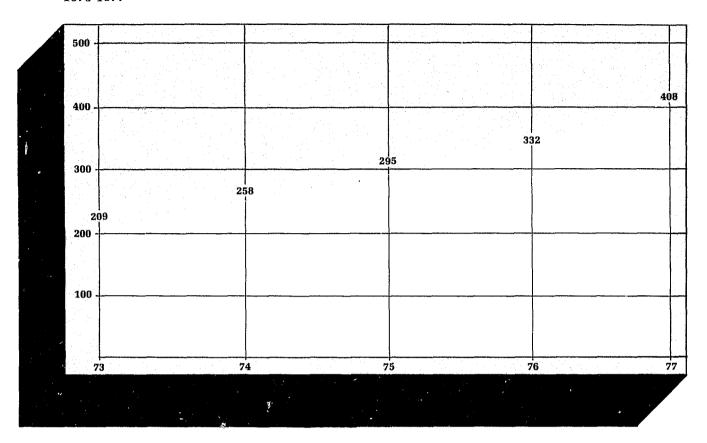
The department's lease with the federal government for the land on which Camp Hoxey is located expires in 1979, and the federal authorities decided not to renew it. The department had not found a replacement camp by mid-1978.

#### The New Prisons

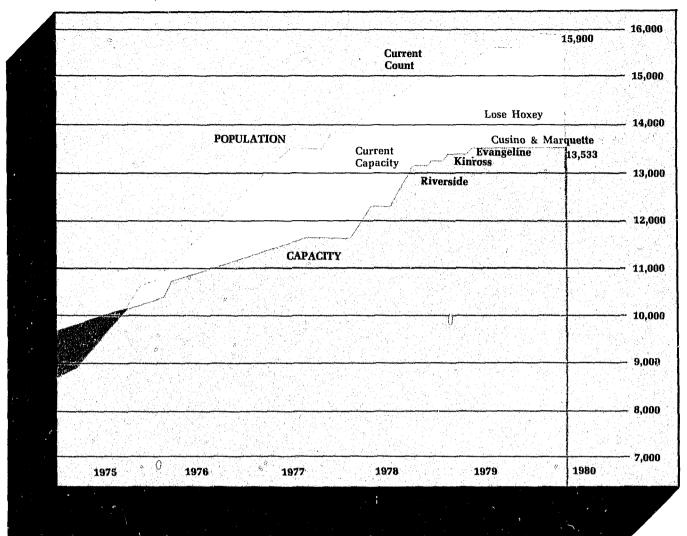
Two new prisons were opened in 1978 — one in the Upper Peninsula on an abandoned Air Force base and the other in western Michigan in a Catholic seminary.

In 1977 the department acquired the Riverside facility in Ionia and added a medium security unit at Jackson. The new women's prison was opened on Aug. 5, 1977. (These institutions were discussed in the 1976-77 Dimensions.)

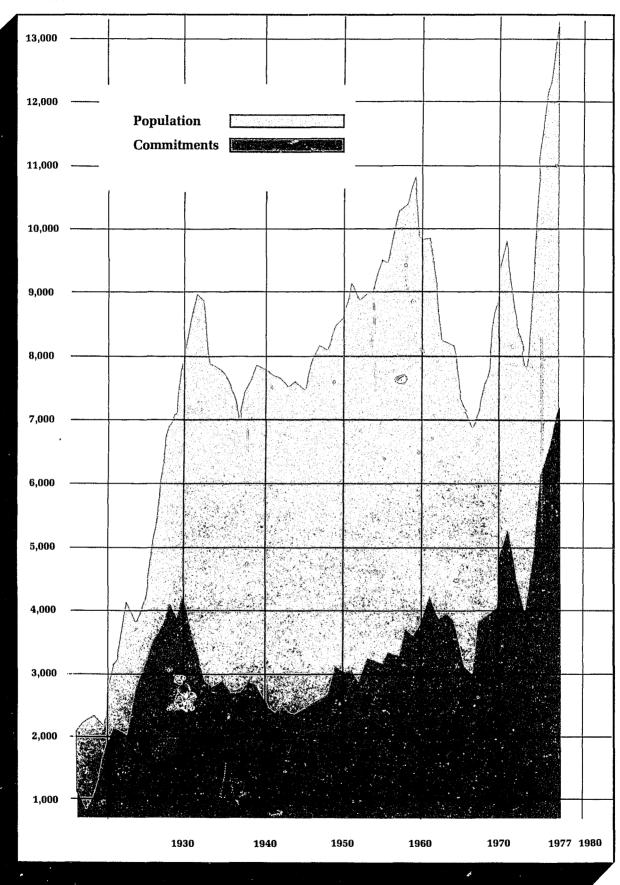
FEMALE COMMITMENTS 1973-1977



# PRISON POPULATION AND RATED CAPACITY THRU APRIL 1, 1980



# ANNUAL COMMITMENTS AND POPULATION OF MICHIGAN CORRECTIONAL INSTITUTIONS 1917-1977



#### The Kinross Correctional Facility

This medium security prison is on the abandoned Kincheloe Air Force Base near Sault Ste. Marie. It opened on Jan. 16 and will eventually hold 648 male prisoners. Eventually, the department would like to reduce the capacity to 500, since that is the optimal size for a medium security prison.

The institution, which makes use of dormitories formerly occupied by airmen, is the only one in the state to have two-man rooms.

Serious discussion about using the soon-to-be abandoned base for a prison began early in 1977. It was known then that the federal government would close the base soon, and that there were no immediate plans for other uses. In March, 1977, the U.S. Department of Defense announced that the base would close Oct. 1, 1977.

Conversion was desirable because of the economics — the base was given to the state at no cost — and because few renovations would be necessary before it could be used for prisoners. Remodeling cost the state \$3.5 million.

Efforts to put the medium security prison for men at the base progressed rapidly. This was largely because of the support of the Governor and the Legislature and a number of influential local citizens and community leaders.

Some local opposition to use of the base for a prison existed initially, but as the department and the community became better acquainted, most citizens appeared receptive and, many, in fact, applied for jobs at the new prison.

By August, 1977, a superintendent was hired, and he, in turn, began hiring staff and preparing for the first prisoners, who arrived on Jan. 16, 1978.

The prison takes its name from the village and township of Kinross, where it is located.

As of June, 1978, it employed 256 persons of which 158 were from the area. Employment of as many local citizens as possible was a commitment by the department to the community. When prison industries begins operation, more local people are expected to be hired.

Security is important to a prison and to the community which expects to be safe from prison inmates.

To meet these expectations the prison has two chainlink fences, each 16 feet high, around the prison; an electronic detection system; and rolls of wire with razorblade-like protrusions strung between the fences.

To maintain community rapport and understanding, the superintendent meets monthly with local community leaders. A speaker's bureau is active. Volunteer activities and a student intern program with Lake Superior State College also keep the community and the prison working together.

#### Physical plant

The prison covers 130 acres of which 94 are behind the fence.

It has five dormitories, three floors each, which will eventually house 648 prisoners. Two prisoners share each room, except in the segregation wing in which prisoners have single rooms.

Each dormitory floor has its own dayroom. There also is a large recreation building with a weight lifting room, two regulation-size indoor basketball courts, and two handball courts.

One building houses the institution's dining room and kitchen; another houses administrative offices, the control center, library, some academic classrooms and the visiting room. Vocational classes are in two separate buildings.

The institution's infirmary is one wing of the base hospital. Prisoners who need more intensive, long-range care or surgery are sent to War Memorial Hospital in Sault Ste. Marie.

Outdoor facilities include an ice rink, three tennis courts, two basketball courts and two softball diamonds with bleachers. Plans also call for horseshoe pits, handball courts and a football field surrounded by a quarter mile track, all to be in the outdoor yard area.

#### Programs.

Prisoners at Kinross can take part in a wide variety of programs and activities. These include:

#### **Academic Education:**

Remedial education, preparation for the General Education Development (GED) test, college classes leading to associate and bachelor's degrees through Lake Superior State College.

#### **Vocational Trade Training:**

Automobile mechanics, body repair, building trades, and food service.

Michigan State Industries is expected to locate one or more industrial operations at the site beginning this Fall.

#### **Recreation and Other Programs:**

The institution has a varsity and intramural sports program. Prisoners can take part in basketball, softball, and flag football. They can ice skate, play tennis and handball and lift weights.

Special Programs include membership in Alcoholics Anonymous, a chapter of the Jaycees, the Prisoners' Progress Association, the Pinto Project and a substance abuse therapy group. Hobbycraft also is available. Some prisoners work in the prison's photography laboratory and others on the institution's newspaper.

Inmates may also take part in lay counseling and in individual and group psychotherapy.

Religious activities are coordinated through the institutional chaplain.

# The Michigan Dunes Correctional Facility

St. Augustine Seminary, formerly a high school residential unit for young men preparing for the priesthood, was converted to a 400-bed medium security prison on July 17, 1978. A 12-foot double fence and electronic instrusion detection device plus a "buffer zone" separate the prison from an adjacent state park facility.

It was purchased by the state for \$4.2 million in late 1977 after an out-of-court settlement was reached in a lawsuit filed by some Allegan County residents who had attempted to stop the state from buying and converting the school into a medium-security prison for men. Remodeling cost \$2.3 million.

The new prison will hold 396 prisoners when it reaches full capacity. Only men below 21, who are not serving a sentence for a sexual offense, who are not identified as homosexual or as having those tendencies and who appear not to be escape risks can be placed at the Dunes prison. It is not restricted to property offenders.

In contrast with the campus-like grounds of MTU and Muskegon, the Dunes houses, feeds, educates, counsels, and provides recreation for its residents under a single roof.

Most prisoners live in 12 dormitory rooms, each housing 26 men. There also is one 40-man dormitory room, and, for those that earn the privilege, there are eight single rooms and nine four-man rooms.

The institution also contains classrooms, a library, a dining room, a chapel, a gymnasium, areas for indoor and outdoor recreation and group activities and a visiting room for families and friends.

Prisoners can finish high school and get training in several vocational trades including food services and office occupations. College classes are planned for the future.

Counseling, religious activities, clubs and arts and crafts programs also are offered.

A licensed physician and a certified physician's assistant are on call 24-hours a day, and a dentist and dental hygienist are on duty five days a week. A staff registered nurses are at the institution 16 hours a day.

The prison has a staff of 190, of which 55 per cent were hired from Allegan and Ottawa counties.

Although there was significant opposition to the prison initially, recent community support has been noteworthy, with over 500 individuals volunteering to participate in lay and religious counseling and other activities.

#### **Conditions of Confinement**

"The humane administration and direction of institutional care are paramount in preserving individual rights and responsibilities and, in turn, the ultimate protection of society."

 Manual of Standards for Adult Correctional Institutions by the Commission on Accreditation for Corrections

The physical condition of many Michigan prisons remained substandard in 1977 and early 1978. The Corrections Camps Program has been cited by the Department of Public Health and other regulatory agencies for operating substandard facilities.

Camp Cusino in the Upper Peninsula was being replaced in mid-1978 with a new camp. Funds for this purpose came through a \$1.2 million grant from the Economic Development Administration within the U.S. Department of Commerce. Completion of the new 80-bed minimum security camp is expected in mid-1979. Cusino had been in operation since 1951.

The Department began looking in 1978 for a new site to replace Camp Hoxey, west of Cadillac.

Hoxey, also substandard, is on federal park land which has been leased to the state. The U.S. Forest Service refused in 1978 to renew the special permit citing the deteriorated condition of the camp. The permit expires November of 1979.

About 25 per cent of the prisoners at Cassidy Lake Technical School near Chelsea live in outdated cabins with inadequate toilet facilities.

Construction began in 1978 on a building for academic and vocational training, special activities and recreation at the Muskegon Correctional Facility.

The multi-service building, which is to be completed in 1979, is being paid for with a \$4,105,000 grant from the Economic Development Administration within the U.S. Department of Commerce.

The department had attempted to acquire funds for the Muskegon school for several years — shortly after the first phase of the prison was completed in 1974.

Completion of such a facility will mean that prisoners will have adequate space for schooling, vocational training and indoor recreation, something that has not been available before. This is particularly important for those prisoners who do not have minimum-security status and who cannot leave the institution to take part in activities in the community.

The new building will have space for remedial education programs including a reading laboratory; high school completion including a science room; a closed circuit television studio to produce




Roger Stephenson

educational programs; a 10,000-book library for pre-vocational programs and building maintenance and repair; administrative offices; a gymnasium; an auditorium, canteen, barbershop and game area.

The Economic Development Administration also gave the state \$900,000 in 1977 to help pay for replacement of the dormitory at the Marquette Branch Prison. The dorm will replace substandard housing in the Trusty Division of that prison and temporarily increase the capacity of the system by 85 beds. Completion is anticipated by late 1979.

Two-thirds of the remodeling needed to bring the Riverside Correctional Facility to full capacity was completed by mid-1978. All requirements of the State Fire Marshall were met.

Conditions of confinement became legal issues in two major suits — one involving crowding and the other equal programming opportunities for women in prison.



Gordon Dawson

The crowding suit began May 20, 1976, when the Human Rights Party wrote a letter to Director Perry Johnson requesting declaratory rulings under the state's Administrative Procedures Act. Rulings were requested concerning the applicability of various statutes governing administration of prisons to prison crowding. The Human Rights Party said the crowding violated due process, equal protection and the guarantee against cruel and unusual punishment in state and federal constitutions.

On advice of the state's Attorney General the department declined to act saying it believed it did not have the authority to issue such rulings.

The Human Rights Party then filed a complaint in Ingham County Circuit Court asking the court to declare that present prison conditions violated prisoners' rights. It asked that the court issue preliminary and permanent injunctions enjoining the department from administering policies and statutes which result in prison crowding, and it asked the court to order the department to refuse to accept additional prisoners and to discharge prisoners until prison facilities were within proper limitations.

The department's attorneys then filed for accelerated judgement claiming the circuit court lacked jurisdiction and that the Human Rights Party could not sue because it was not directly affected by prison conditons.

Circuit Court Judge Ray C. Hotchkiss denied the motion and ruled that a citizens' jury would be impaneled to assist the court in visiting the prisons and determining the merits of the case. The department then appealed to the Michigan Court of Appeals for superintending control.

In mid-1978 the Court of Appeals said the circuit court does have jurisdiction and that if "aggrieved" prisoners were added to the suit, it would be sufficient to give the Human Rights Party standing. The case was remanded back to the Circuit Court.

The suit alleging unequal treatment of women prisoners was filed in May, 1977, in the U.S. District Court, the Eastern District, Southern Division.

Several women prisoners filed the class action suit asking the court to declare that the department was violating the Equal Protection Clause of the 14th Amendment and Title IX of the Education Amendments of 1972. The suit had not been resolved by mid-1978.

Giving the prisoners the opportunity to grieve conditions of confinement is important in making the prison system responsive to the prisoners. It can force staff to be more accountable and give prisoners the feeling that the system is trying to be fair and humane.

Michigan has had an inmate grievance procedure since 1973. Evaluations of it have shown it to be achieving what was intended.

An increasing number of grievances are filed every year. Most are resolved at the institution level but a significant number come to the Office of the Director.

In 1976 a total of 957 came to the director; by 1977 that number had reached 1,700, and it appeared that 2,652 would need the director's resolution during 1978.

Of the grievances sent to the director, 29 per cent were resolved in favor of the complaining prisoner.

Except for allegations of abuse and racial discrimination, a grievance goes through three steps before reaching the director.

By mid-1978 efforts were being made to hire a full-time staff person to handle grievance matters, prisoner complaints and allegations of prisoner abuse.

Despite crowding, no institutions experienced extreme dissention or major disturbances by prisoners.

#### **Treatment**

Although crowding tempered the flexibility of the prison system's treatment programming and caused long delays in many areas, some expansion occurred in 1977 and the first half of 1978.

The Huron Valley Women's Facility received a \$35,000 federal grant to enrich its recreation and cultural activities. With the money it was able to purchase a substantial amount of recreation equipment, to take field trips to cultural events, to give women prisoners bowling lessons and to offer classes in painting, bargello, jewelry making, egg coloring and yoga. Therapeutic drama and creative dancing also were offered.

A vocational program at Northern Michigan University was started for eligible prisoners from the Marquette Branch Prison in 1977. Prisoner-students took part in welding, machine tool operation, appliance repair and refrigeration, heating and air conditioning.

A building maintenance program was started at the Michigan Training Unit and a full school program including college classes was started at the Riverside Correctional Facility in late 1977.

The Riverside school welcomed its first students on Feb. 28, 1978 and began operating out of temporary quarters. Over 180 students were enrolled and attended classes from adult basic education through completion of the General Education Development tests. Six college classes with 87 students enrolled began.

The institution began planning for new classes in business education, general shop and life coping skills.

The permanent school facility at Riverside was opened in June of 1978, and the student enrollment was expected to double.

The Camp Program became more selective in academic offerings. School teacher positions at Camp Baraga, Waterloo, Pontiac, Brighton, Sauble and Lehman were removed in late 1977. This occurred primarily because of the strong work-pass program at Pontiac and Brighton, and the high number of prisoners employed with the Department of Natural Resources in other camps. Vocational offerings continued at the successful dental laboratory program at Waterloo and in diesel mechanics at Sauble. Prisoners working on college degrees go to Camp Lehman where they can attend classes at Kirtland Community College.

Teachers are employed at the other camps, and prisoners are assigned to camps based on their program needs.

By the end of 1977, all basic academic programs were being tailored to the individual needs of the students through a method called Competency Based Instruction. This approach attacks the problem of educating prisoners who may be transferred from one institution to another at times that do not correspond to traditional class schedules. It also gives student prisoners more opportunities to succeed in an academic setting.

Department administrators continue to address the problems of curriculum revision and upgrading and the training of teachers in this special approach. Along with this technique came zero-based budgeting in the area of education. This meant the elimination of some more traditional high school classes and forced administrators and educators into setting priorities and standards.

Zero-based budgeting forces departments into examining programs and activities to find out how well they work and whether the results justify continued funding.

One program which appeared to be less successful than had been hoped was the parole contract.

It was cut back during 1977 when eligibility criteria were changed to focus on persons with longer sentences. A study began in 1978 to measure the program's ability to predict parole success. The program was expected to be terminated if nothing significant came out of the research.

Prison crowding strained treatment programming; waiting lists were long.

Administrators at the Reception and Guidance Center noted a large and expanding population of mentally ill individuals coming into the system in 1977. Services were not always equal to the demand. However, one treatment approach in the area of mental health has been the assignment of clinicians from the Reception Unit to various cell blocks at the State Prison of Southern Michigan and to camp control at Waterloo. Besides helping prisoners, this approach is expected to improve the department's team concept with custodial and treatment staff working closely to achieve a common goal of safe and humane working and living conditions. (See Health Care for discussion of Psychiatric Services Unit.)

The demand for psychological evaluations continued high during the year. They averaged 10 requests a week.

Likewise, more requests were made for psychotherapy. During 1977 a total of 428 prisoners were in psychotherapy, and the waiting list had reached 2,000.

During 1977 the number of emergency crisis intervention contacts averaged over 300 a month throughout the system. Personnel from the Reception Center's Psychological Services Unit were called in to react to these problems.

Work continued in 1978 on the opening of a new reception center for all male prisoners under 21 at the Riverside Correctional Facility in Ionia.

#### **Work Pass**

Significant developments in the work pass program in 1977 resulted in almost double the number of jobs for prisoners compared with 1976.

For the first time in the history of Michigan's work pass program, employment specialists were hired specifically to find work pass jobs. Over 1,200 posts were found in 1977 compared to 700 in 1976.

Salaries for the 11 employment specialists came from federal funds and the community, and Family and Children's Services of the Catholic Diocese of Gaylord.

Jobs varied from dish and car washing to assisting with natural gas or oil exploration.

The largest growth occurred in Camp Pugsley and Camp Lehman and as many as 36 jobs were found in one month. The program at the Trusty Division of the Ionia Reformatory also grew from an average of six jobs to 37.

During 1978 the program continued to expand, reaching a record 288 employed prisoners during May. The average number of prisoners employed monthly for the first seven months of 1978 was 247. In 1977 the number was 180.

The most beneficial aspect of work pass employment for the prisoner is the opportunity to earn a competitive wage while in prison. Those participating have agreed to support their dependents; if without dependents, the prisoner agrees to hold 50 per cent of his wages in escrow for release.

Those prisoners terminating employment for parole or other community placement earned \$832,259 in 1977 compared to \$528,799 in 1976. Over \$61,000 was contributed to support dependents and over \$294,000 was saved for release.

The extra funding for the 1977 work pass program enabled the department to offer expanded job readiness classes and to help women prisoners at the Huron Valley Women's Facility plan for jobs after incarceration.

# Health Care

Expansion of health care services in the Department of Corrections has been dramatic since the Office of Health Care was established in 1975.

The most notable increases have come in the form of additional clinical staff and in larger operating budgets.

In the 1976-77 budget of \$8,165,000 a total of 188.1 clinical positions were authorized. The budget increased to \$10,103,000 and 340.3 staff positions in 1977-78. Toward the middle of 1978 it appeared that the 1978-79 budget would hit \$15,536,100 and that 449.8 positions would be authorized.

The initial appropriation for this office in 1975-76 was \$800,000.

The significant increase in authorized positions permitted recruitment of qualified civilian nurses, medical record and clinical staff to replace most prisoners whose involvement in sensitive areas of health care delivery was considered inappropriate.

Rubin Smith

Nevertheless, this office continues to encounter substantial problems in the recruitment of health care professionals.

Adequate salaries are necessary to attract and retain competent professional and support staff given the unavoidably negative aspects of working in a prison setting. The office worked with the Department of Civil Service in raising the salaries of physicians and registered nurses.

Increased financial support during 1977 allowed the department to upgrade and replace a substantial amount of dental, optometric, radiographic and emergency equipment. Several new ambulances were purchased.

Extensive renovation of the infirmary at the State Prison of Southern Michigan was begun in 1977. The remodeling, which was expected to be completed in late 1978, was undertaken to comply with health and fire safety regulations and to improve the efficiency of health services provided there.

The renovation is considered an interim improvement falling far short of adequacy for long-term use of the building. With the assistance of a professional consultant firm, detailed plans for an infirmary and outpatient clinic at the prison were completed in 1977 and approved by the Department of Management and Budget in 1978. The facility is expected to be completed by 1981.

A new psychiatric services unit for mentally ill male prisoners in need of inpatient care was opened January, 1978, at the Riverside Correctionial Facility. It replaced "Top 6," a cell block at the State Prison of Southern Michigan.

The new unit is in a recently remodeled 15-year-old building at the Riverside prison. It is divided into four wards with a total capacity of 152. Of that, 14 beds are used for medical and psychiatric emergencies.

The wards are organized as follows: A 19-bed admissions ward, two 44-bed rehabilitation wards, a 31-bed intensive treatment ward and 14 special beds.

Sleeping areas are divided between single rooms and dormitories. All but one of the dorms contains five beds; the exception is a 15-bed dorm on the intensive treatment ward for depressed, suicidal prisoners.

The unit employs a specially trained core of security staff called Corrections Medical Aides. These persons provide security for the unit and also function as an integral part of the treatment team, participating in staff conferences, in meetings with staff and patients and in such activities as occupational and recreational therapy and in group therapy.

In addition to the required five-week department specialist school, these employees also participate in an intensive Office of Health Care training program. This includes training in psychiatric and medical topics with the high point being over 100 hours of Emergency Medical Technicians (EMT) training provided by faculty of the EMT Program at Grand Valley State College.

By virtue of his or her training, the technician is qualified to assist in a variety of medical emergencies. Further, the aide is trained to perform not only in the psychiatric unit but also in medical areas such as the emergency room and the outpatient clinics. The goal of the Psychiatric Unit is to allow prisoners to function as independently as possible and to cope with the demands of everyday life in a reasonable manner. To do so, a full range of treatment programs, including chemotherapy, group and individual psychotherapy, and recreational and occupational therapy are offered. To promote mature responsible behavior, a "therapeutic community" approach is used on both units. Here staff and patients meet in groups to discuss ward problems and to come up with ways of handling them.

In conjunction with the abandonment of Top 6, a small 17-bed acute psychiatric inpatient unit was opened at the infirmary at the State Prison of Southern Michigan at Jackson.

The Michigan Mental Health Code allows for the transfer of prisoners who need long-term care from the Department of Corrections to the Department of Mental Health (DMH). Currently, the Legislature is considering some amendments to the chapter dealing with transfer of prisoners. One of the



Roger Stephenson

proposals is to assign responsibility for long-term psychiatric services to the DMH Center for Forensic Psychiatry. The Department of Corrections would continue to be responsible for providing short-term psychiatric inpatient services and for providing a "protective environment and supportive milieu" for residents released from an inpatient unit.

Other improvements in the health care system occurred.

Considerable attention was devoted to upgrading the intake health screening process at the Reception and Guidance Center. The improved multiphasic screening, examination and documentation was expected to occur in late 1978.

Eleven more physician's assistants were added so that one or more are working at each prison. Working under the supervision of licensed physicians, these professionals are authorized to perform limited diagnostic and treatment functions.



Gordon Dawson

Ten senior optometric students were placed at the Jackson prison and in the Ionia complex in mid-1978 through negotiations with Ferris State College. The students work under licensed faculty optometrists at no cost to the department.

Once the essential improvements have been made, management of health care services must focus on maintaining an acceptable level of quality in the care provided. Beginning in 1977 a "peer-review" mechanism began on a pilot basis for dental services. It is expected that a similar program will be adopted in early 1979 for medical services. In this process, a team of two or three dentists or physicians, either departmental supervisory staff or outside consultants, review randomly selected health records, interview patients and inspect the clinic arrangements. Attention is given to accuracy, completeness and professional judgment.

In December of 1977 the office was awarded a \$1 million grant from the federal Law Enforcement Assistance Administration to assist 10 other states to improve their correctional health care services. It is believed that the grant is evidence of the recent progress made by the state in improving its health care system for prisoners.

## **Prison Industries**

Growth continued in 1977 and the first half of 1978 in sales, diversity of products and in wages and bonuses paid to prisoner-employees.

Michigan State Industries extended its efforts toward professionalism. It took on more of the production processes it formerly had done elsewhere. Included in this was the addition of \$282,892 worth of equipment for the textile factory at the State Prison of Southern Michigan (SPSM). Part of the money was used to improve processing of the cloth. The textile factory also was able in 1978 to order equipment for cloth dying to avoid having to send material to North Carolina, as was the previous practice.

A separate metal chair factory was established for prisoners in the Northside Unit at SPSM. These chairs were originally manufactured along with other metal furniture at the Central Unit of the SPSM complex. Division of the production was expected to speed up shipment of chairs to customers.

The new chair factory has a designed capacity of 20,000 metal chairs annually.

Men's colored undershirts were introduced, and the shoe factory began producing steel cap safety shoes. A new line of Naugahyde was started.

The tailored garment factory was closed down because of the decline in sales. Some products were discontinued and others are now being made at the Michigan Reformatory or the Marquette Branch Prison.

Industries staff spent time investigating establishment of industries plans at the Kinross Correctional Facility and the Huron Valley Women's Facility. Long-range plans also call for a factory at the Muskegon Correctional Facility.

The bureau also continued with its efforts to expand the sales market by advertising and by attending conferences and meetings of government agencies.

In its efforts to become more self-sufficient and progressive, the Industries Bureau began in 1977 to seek revisions of the statute under which it operates: The Corrections Industries Act.

The bureau wants to:

- Put its operation on a sound fiscal basis.
- Provide meaningful work for meaningful pay.
- Teach and develop good work habits.
- Reduce idleness in prison.
- Reduce the cost of the operation.

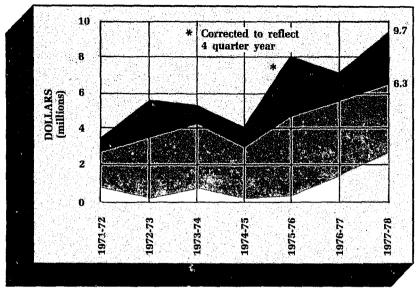
Revisions of the act would help industries become self-supporting — the goal is to be so in five years.


This could be done by opening up the industries market to out-of-state customers; by allowing non-profit organizations to buy the products; and by requiring all state agencies, offices and departments to buy industries products if prices and quality are comparable to private sources and if the goods can be delivered on a timely basis.

Expanding the market should also allow industries to hire more prisoners. The goal is to double the number of prisoner-employees to 2,000 and to increase prisoner wages.

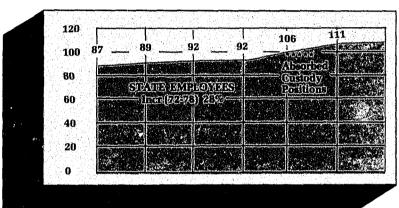
House Bill 6576 to amend the statute was introduced in the Michigan Legislature on June 26, 1978.

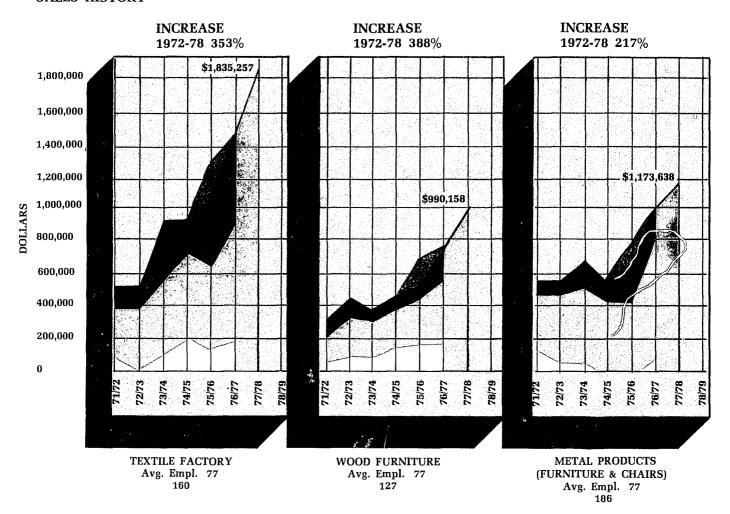
#### MICHIGAN STATE INDUSTRIES





RETURN TO GEN. FUND



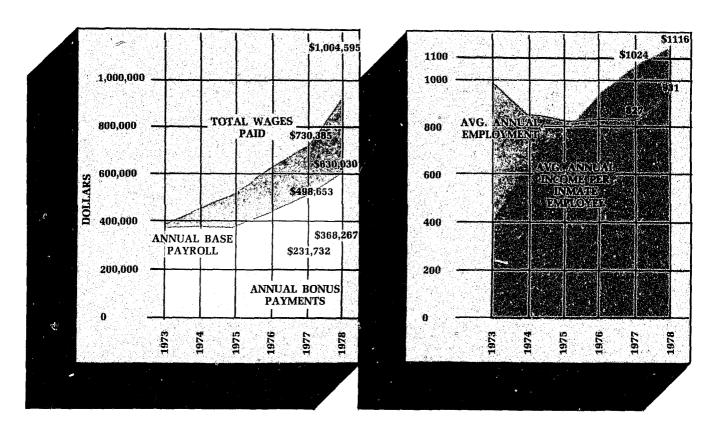


STATE ONLY (5 QTR.) ALL SALES MARGIN Inter-factory & Misc.

<sup>\*</sup> All sales includes State, Non-State,

<sup>\*</sup> Includes new chair plant

# MICHIGAN STATE INDUSTRIES 1973-1978



TOTAL INMATE WAGES BASE PAY-BONUSES-AND TOTAL

EMPLOYMENT LEVELS AND INDIVIDUAL AVERAGE ANNUAL INCOME

#### MICHIGAN STATE INDUSTRIES STATEMENT OF INMATES EMPLOYED

<u> </u>	AONTH EN	DING: SEPTEN	IBER 30, 1978		YEAR TO	DATE: OCTO	BER 1, 1977 th	ru SEPTEMBE	R 30, 1978
BEGINNING INMATES ON ASSIGNMENT	HIRED	RELEASED	ENDING INMATES ON ASSIGNMENT	TURNOVER	TOTAL HIRED	TOTAL RELEASED	AVERAGE # OF INMATES	AVERAGE MONTHLY TURNOVER	AVERAGE ANNUAL TURNOVER
					2				
166	12	15	163		182	157	160		
60	11	10	61		108	100	54		
149	16	20	145		168	103	132		
164	9	13	160		165	208	163		
25	5	3	27		36	28	22		
27	2	2	27		41	14	23		
95	5	2	98		87	80	93		
686	60	65	681	9%	787	690	647	9%	108%
38	. 3	2	39		55	53	37	,	
125	26	24	127	•	187	182	127		
58	7	11	54		76	74	55		
6	-0-	-0-	6		9	9	66_		
227	36	37	226	16%	327	318	225	12%	144%
53	1	3	51		18	20	56		
3	-0-	-0-	3	Andrew Marie Control	-0-	1	3	Control to the second state of the second stat	Protection in Maria Contract of the Contract o
56	1	3	54	5%	18	21	59	3%	36%
969	97	105	961	11%	1,132	1,029	931	9%	108%
	BEGINNING INMATES ON ASSIGNMENT  166 60 149 164 25 27 95 686  38 125 58 6 227	BEGINNING INMATES ON ASSIGNMENT HIRED  166 12 60 11 149 16 164 9 25 5 27 2 95 5 686 60  38 3 125 26 58 7 6 -0- 227 36  53 1 3 -0- 56 1	BEGINNING INMATES ON ASSIGNMENT         HIRED         RELEASED           166         12         15           60         11         10           149         16         20           164         9         13           25         5         3           27         2         2           95         5         2           686         60         65           38         3         2           125         26         24           58         7         11           6         -0-         -0-           227         36         37	INMATES ON ASSIGNMENT         HIRED         RELEASED         INMATES ON ASSIGNMENT           166         12         15         163           60         11         10         61           149         16         20         145           164         9         13         160           25         5         3         27           27         2         2         27           95         5         2         98           686         60         65         681           38         3         2         39           125         26         24         127           58         7         11         54           6         -0-         -0-         6           227         36         37         226           53         1         3         51           3         -0-         -0-         3           56         1         3         54	BEGINNING   INMATES ON ASSIGNMENT	BEGINNING   INMATES ON ASSIGNMENT   TURNOVER   TOTAL   HIRED	BEGINNING   INMATES ON ASSIGNMENT   TURNOVER   TOTAL RELEASED   TURNOVER   TURNO	BEGINNING   INMATES ON ASSIGNMENT   TURNOVER   TOTAL   TOTAL   AVERAGE # OF INMATES ON ASSIGNMENT   TURNOVER   TURNOVER   TOTAL   RELEASED   AVERAGE # OF INMATES ON ASSIGNMENT   TURNOVER   TURNOVER   TOTAL   RELEASED   TOTAL   AVERAGE # OF INMATES ON ASSIGNMENT   TURNOVER   TURNOVER   TOTAL   AVERAGE # OF INMATES ON ASSIGNMENT   TURNOVER   TURNOVER   TOTAL   RELEASED   AVERAGE # OF INMATES ON ASSIGNMENT   TURNOVER   TOTAL   RELEASED   AVERAGE # OF INMATES ON ASSIGNMENT   TURNOVER   TOTAL   RELEASED   AVERAGE # OF INMATES ON ASSIGNMENT   TURNOVER   TOTAL   RELEASED   AVERAGE # OF INMATES ON ASSIGNMENT   TURNOVER   TOTAL   RELEASED   AVERAGE # OF INMATES ON ASSIGNMENT   TURNOVER   TOTAL   RELEASED   AVERAGE # OF INMATES ON ASSIGNMENT   TURNOVER   TOTAL   RELEASED   AVERAGE # OF INMATES ON ASSIGNMENT   TURNOVER   TOTAL   RELEASED   AVERAGE # OF INMATES ON ASSIGNMENT   TURNOVER   TOTAL   RELEASED   AVERAGE # OF INMATES ON ASSIGNMENT   TURNOVER   TOTAL   RELEASED   AVERAGE # OF INMATES ON ASSIGNMENT   TURNOVER   TOTAL   RELEASED   AVERAGE # OF INMATES ON ASSIGNMENT   TURNOVER   TOTAL   RELEASED   AVERAGE # OF INMATES ON ASSIGNMENT   TURNOVER   TOTAL   RELEASED   AVERAGE # OF INMATES ON ASSIGNMENT   TURNOVER   TOTAL   RELEASED   AVERAGE # OF INMATES ON ASSIGNMENT   TURNOVER   TOTAL   RELEASED   TOTAL   RELEASED   OF INMATES ON ASSIGNMENT   TURNOVER   TOTAL   RELEASED   OF INMATES ON ASSIGNMENT   TURN	BEGINNING   INMATES ON ASSIGNMENT

#### MICHIGAN STATE INDUSTRIES

\*\* WAGES — BONUSES — MAN HOURS — SALES

	SCAL YR. ENDING	AVG. DAILY WAGE W/O BONUS	AVG. DAILY WAGE W/BONUS	TOTAL ANNUAL PAYROLL W/O BONUS	TOTAL BONUS PAID ANNUAL	TOTAL INMATE ANNUAL EARNINGS	TOTAL ANNUAL SALES (INCL. LIC. PL)
J	une 1972	N/A	N/A	N/A	N/A	N/A	\$3,292,569
Ĵ	une 1973	\$1.74	\$1.84	\$395,759	\$ 14,268	\$ 410,027	5,666,143
IJ	une 1974	2.03	2.50	385,976	77,995	463,971	5,292,206
J	une 1975	2.48	2.98	381,709	134,089	515,798	3,939,445
F'S	ept. 1976	2.42	3.63	430,694	211,635	642,329	8,038,086
S	Sept. 1977	3.00	3.94	498,653	231,732	730,385	7,263,784
	ept. 1978	3,01	4.75	636,328	368,267	1,004,595	9,665,599

<sup>\*</sup> Factored for 12 months, also major license plate year.
\*\* Wages and bonuses relate to prisoners only.

### **Jails**

County jails and city lockups throughout Michigan housed about 355,000 adults and 5,000 juveniles in 1977. During that same period 27 prisoners committed suicide and another 192 attempted suicide. There were 74 assaults by prisoners on other prisoners; 20 assaults in which inmates assaulted staff; 42 fires; 28 escapes and 135 walkaways.

The department's Office of Facility Services is charged with inspecting all county jails and lockups as well as state prisons. Such facilities are inspected to ensure compliance with state rules on such facilities. These administrative rules, adopted in 1975, were being revised in 1978 to include some court rulings and because experiences by the Office of Facility Services showed that not all existing rules were practical or valuable to enforce.

A total of 119 inspections were conducted in 1977. Of those, 54 were county facilities; 50 were city lockups and 15 state prison inspections were held. In addition, 36 visits were made to county jails to inspect food service areas. Staff made 16 on-site investigations in response to complaints about county jails. Plans were reviewed for 25 county and eight city facilities.

Assistance in planning for new facilities and in remodeling existing jails and lockups is provided by this office. In 1977 personnel from this unit helped local officials in a number of such projects. They included:

- Designing a new Wayne County Jail.
- Helping Sanilac County analyze its facility.
- Assisting Gratiot County in planning for construction of a new jail with federal funds.
- Working with Midland County to plan a new jail addition.
- Helping with a major renovation of the Jackson County Jail.
- Consulting with Bay and Washtenaw counties in constructing new facilities.

During 1977 the office completed development of extensive training programs for county correctional officers. New classes include: Operation Security, Admission and Release in the Local Correctional Setting, Discipline and Supervision, Emergency Procedures, the Corrections Officer's Concern with Treatment Programs. These new programs are in addition to earlier training programs developed by this office. From Jan. 1 through Dec. 31, 1977, a total of 35 agencies received 9,980 hours of training for 366 personnel. Programs ranged from one day seminars to two-week programs. During the same period, 337 persons took a correspondence course from the Federal Bureau of Prisons' Jail Operations. Another 229 persons took the Jail Management course.

In 1977 office staff visited 25 county and city facilities to gather and assess information obtained about the 27 suicides during that year. From this information it is hoped that insight can be gained about potential suicide victims and how to minimize the problem.



Maxine Kelly

# **Probation and Parole**

Parole supervision. How much or how little? Should it be the same for everyone or more intense for some offenders?

In 1977 a three-year experiment to find the answers to these questions was begun in Wayne County.

The experiment was started with an \$18,000 grant on Nov. 9 to the department by the National Institute of Corrections in Washington, D.C.

Besides finding out whether supervision levels make a difference in parole success or failure, the project is expected to give the department information on the value of risk categories in predicting parole failure and the factors which predict parole failure.

Parole failure is defined as conviction for a new offense or return to prison for a technical violation.

It is anticipated that 1,600 parolees will become part of the experiment during the three years it is scheduled to run.

Briefly, the project involves dividing the parolees into three groups of differing dangerousness and then assigning them rendomly to some but not all supervision levels. Parolees with a classification of very high risk are excluded and those with low and very low classifications are combined. The three groups, then, are: High, medium and low. Parolees are assigned to one of the three risk categories based on a departmental evaluation.

Each parolee within a risk category is then randomly assigned to one of three supervision levels — intensive, average or exception.

Intensive supervision is four contacts a month, at least two in person and two collateral. Average supervision is two contacts a month, one in person and one collateral; those assigned to exception reporting must only make a contact every six months with the parole office to monitor any absconding.

High risk offenders can only be assigned to intensive or average supervision, because of the need to protect the public; medium risk offenders are assigned to all levels of supervision and low risk offenders to average or exception supervision. Six months after the initial assignment, the supervision level is decreased one step until the lowest level for that risk category is reached. The parolee stays at that level for the balance of his parole period.

The importance of this is to find out whether a particular risk category does better with a certain type of supervision than with another or if there is no difference at all.


Also during 1977 a concentrated effort was made to bring parole workloads down to 75 units, and the goal was achieved in most locations. It was particularly difficult to strike a perfect balance as during the same year the parole work load increased by over 20 per cent. This necessitated opening or expanding new parole offices around the state.



Robert Pingilley

It was a busy year in parole supervision with 4,517 new parolees under supervision, up 916 from 1976. Of the total number of people during the year, however, only 12.5 per cent were returned for conviction of a new crime. An additional 12 per cent were returned as technical violators. The number of formal parole revocation hearings increased, however, by nearly 50 per cent in 1977 over the previous year and 95 per cent of those had an attorney at their hearing. Most of the attorneys were appointed by the state at the violator's request.

The two-year effort to standardize probation agent workloads at 75 units was accomplished, with few exceptions. The achievement of this goal and that of lowering parole work loads required the tripling of field staff. This significant increase in staff led to many problems. The timely recruitment of new agents and the training of these agents along with new supervisory staff and clerical staff was a monumental task. The logistics of procuring office space, equipment, telephones and supplies added many tense moments to the expansion process. To add to the many associated problems of expansion and change, several judicial circuits started "crash"



programs" to reduce the criminal case backlog in the court system. With the increase of state staff many offices that had mostly county agents switched. This switch caused several problems concerning lines of authority and equity in workload distribution.

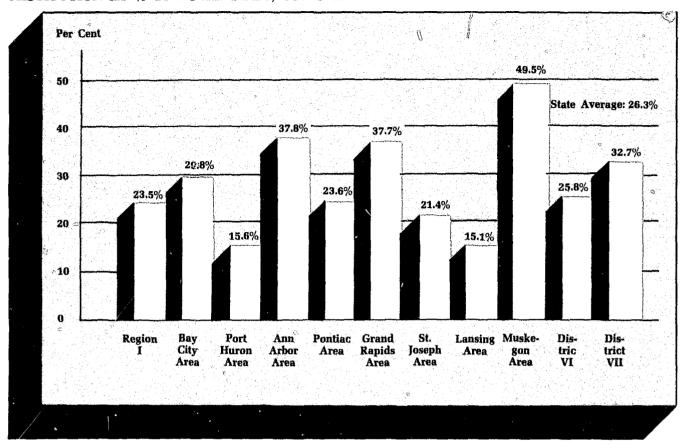
Experiments in probation continued in 1977 and the first half of 1978.

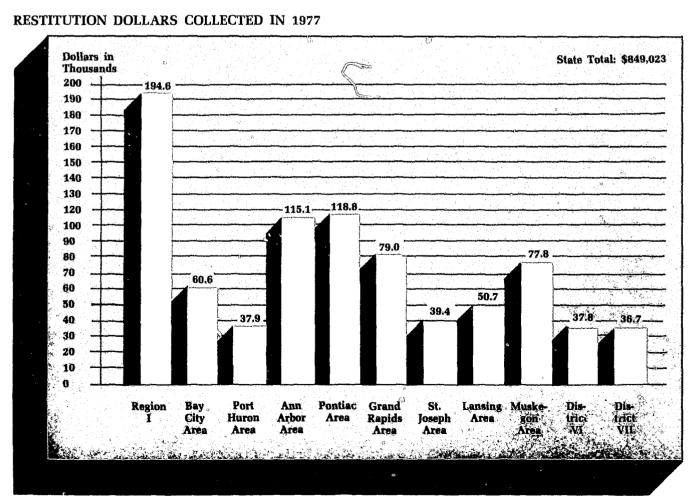
The Probation Incentive Program (PIP) and Mutual Objective Program (MOP) were to complete their experimental phase of operations in 1978. These projects offered two unique opportunities to the courts to encourage the use of probation as an alternative to incarceration. Basically, PIP paid the participating courts \$3,000 for each felony case diverted from prison below base commitment rates. These monies had to be used to enrich probation services in the county.

MOP involved writing performance contracts with the probationer. Funds were provided the agent to purchase services for the probationers, such as job training, GED testing, counseling, bus transportation to work and emergency housing. A final evaluation report was due in September, 1978. Each of these approaches had measurable successes in the interim evaluations in decreasing the percentage of convicted felons being sent to prison.

During 1977, the second year of a three-year study comparing workload levels between agents was completed. In four judicial circuits probation agent workloads were reduced to 50 work units per agent compared to the state-wide 75 units. Four judicial circuits as near equal in demographic characteristics as possible were maintained at 75 units with no added probation enrichment programs. Preliminary results of this test program were to be available in late 1978.

#### RESTITUTION AS % OF TOTAL FINES, COSTS AND RESTITUTION COLLECTED FOR 1977





During 1977, the state and counties combined spent some \$19.7 million for parole and probation services. A cost-study showed that state and county personnel completed over a half million work units. These units included supervision of parole and probation cases, pre-sentence investigation and other related investigative functions. Probation accounted for 85 per cent of the total workload. State and county probation agents conducted 26,166 pre-sentence investigations and supervised on the average of 25,744 probation cases. It cost on the average \$220 to complete a pre-sentence investigation. Costs of supervising a parolee or probationer for 12 months was \$528.

Probation usage increased in 1977 with a net growth of 12.2 per cent. However, during the year a substantial shift between investigative and supervision work units occurred. Pre-sentence referrals declined 15.7 per cent. Over the course of the year probation workloads declined by just over 1 per cent.

The assessment of court costs, fines and the order to pay restitution to the victim of a criminal act are often conditions of probation. During 1977, the state's felony courts collected \$3,223,766 in fines, costs and restitution.

In late 1977, the legislature funded three enrichment programs, primarily for the benefit of probationers. Project START in Wayne County had been operating for two years under a federal grant, and the state continued the project for another year to provide adequate time for evaluation. Project Transition, a training program for women felons in Detroit that has been providing services for prison inmates for the past several years, was opened up to provide similar services for female probationers.

The state also funded the Pinto Project, which offers services to Latino and American-Indian inmates, parolees and probationers in the areas of job and family counseling and other assistance.



Gail McRaft

# **Community Corrections**

Despite continued resistance by communities toward establishment of halfway houses for parole-bound offenders the program managed to grow by 39 per cent in 1977 over 1976.

The average daily count went from 676 in 1976 to 939.3 in 1977. This is equivalent to having an institution with 939 beds, each filled every day of the year. The number of prisoners served increased from 2,769 in 1976 to 3,369 in 1977.

Disciplinary returns, escapes and new felony arrests remained fairly consistent, however.

Little progress was made in acquiring Evangeline House in Detroit. The facility, on Cass Avenue, was to be purchased from the Salvation Army for a 100-bed corrections center for men. The purchase has been delayed for almost two years



Jerry D. Williams

because of two suits — one involving the city's school desegregation plan and the other, zoning. By mid-1978 it appeared that the state would win the school district's suit against it.

The question of zoning depended on the outcome of another case in Detroit involving a leased corrections center on Pingree Street. If the question of zoning were resolved in favor of the state, it was felt that Evangeline Hall could be salvaged.

In other communities including Ypsilanti and Monroe, citizens objected to existing facilities once they were discovered to exist.

In spite of the increasing population and the community record of success in the program, the difficulty of acquiring new space remained acute.

Gross earnings of program participants increased more than 75 per cent in 1977 reaching a total of \$3.4 million. A study of the income distribution shows that prisoners paid over \$663,000 in taxes, \$311,000 toward family support and \$1,056,000 toward their own support in 1977.

Corrections centers continued to be used to house some technical parole violators and for selected federal prisoners. A total of 83 offenders in these groups were served in 1977 with an average daily count of 11.

The state began experimenting in 1977 with halfway house placement of some probationers. The department requested funds for development of the program during the 1978-79 fiscal year.

The funds were to be used to contract with local agencies to house offenders convicted of a prisonable offense who need a program more structured than standard probation but less restrictive than prison.

It was proposed that some funds also be used to help qualified agencies start up live-in programs for probationers.

The department proposed that community correction centers be established for probationers in all counties with a jail capacity of 50 or more. It was proposed that counties with a prison commitment rate about 33 per cent be selected during the first year.

The target population would be first felony offenders whose stability in the community is sufficiently poor so a prison commitment would likely occur, and second felony offenders whose first conviction was disposed of through probation, jail or both. Members of organized crime, major drug dealers and dangerously assaultive offenders would normally be excluded from the program.

By mid-1978 it appeared that the funds would be appropriated to test the project for at least one year.


## **Outside Forces**

Public interest in treating the convicted felon more harshly as a deterrent to others and to control crime by ex-offenders continued in 1977.

In January of that year the state's felony firearm legislation went into effect. It mandates at least two years in prison for any person convicted of a felony while in posession of a firearm.

The department closely monitored the impact of the new law to see how prison population would be affected. It believed that if the law seemed to be effective in deterring crime that other such legislation would be enacted.

In April of 1978 conflicting accounts of the law's effectiveness emerged. The department conducted a study showing virtually no impact; other sources, including the office of the Wayne County prosecutor claimed a significant reduction in the number of reported crimes in which weapons were involved.



Otto Bryan

The department's Program Bureau, which analyzed the impact of the firearms legislation, said it appeared that about 200 persons would come to prison annually under the law who would not have been given such a sentence before January of 1977.

It also said its research showed no observable impact on the proportion of felonies in which a weapon is used, or the type of weapon. This was determined by obtaining presentence and sentence information for every person in the state sentenced for a felony during two sample periods: One two-week period in 1976 (before the gun law was in effect) and one two-week period in late 1977.

During the period in 1976 a total of 683 persons were sentenced for felony crimes; in 1977 the number totaled 539. Of the 1976 sentences 10.7 per cent had a firearm in possession and in 1977 the proportion reached 12 per cent.

The apparent difference between the department's statistics and those of Wayne County apparently came because the department's sample was of felony convictions and was statewide but covered only a two-week period. The Wayne County information involves only reported crimes and covers only that county, but for the entire year.

Petitions were circulated in 1977 and 1978 to collect enough signatures for an initiative referendum that would eliminate good time on the minimum sentences for felons convicted of about 80 different crimes. Sufficient signatures were gathered, and the citizens of Michigan were expected to vote on the issue in November, 1978, general election.

The department opposes passage of any law eliminating good time but has long supported simplification of the good time law.

The petition for the initiative referendum was felt by the department and others to be carelessly drafted in that it said good time would be removed for crimes of violence but left out felonious assault and included possession of burglary tools.

It was believed that the amendments, if adopted in November, would prevent some crimes but, at enormous cost, and not as efficiently as other programs currently in operation in the state.

The department expressed concern at the possible financial impact of such amendments. It estimated that they might eventually cause a population increase of more than 4,000 prisoners and the need for about seven new prisons.

Department officials also expressed concern with the possible effects on prisoner morale and behavior.

Good time is an incentive for good behavior in prison and is used for this purpose in every correctional system in the United States. Without it, prison employees face greater risks on the job from prisoners who have lost incentive for staying out of trouble while incarcerated. Four new laws went into effect in 1978 creating harsher penalties for drug dealers. They were:

Act 147 of the Public Acts of 1978: This legislation requires mandatory life imprisonment for possession or conspiracy to possess 650 or more grams of opiate narcotics or cocaine, 20 to 30 years for 225 to 650 grams, and 10 to 20 years or irrevocable probation for life for 50 to 225 grams. Sentences may not be suspended and cannot run concurrently with a prison sentence for another felony. Additionally, cocaine was added to the list of drugs for which an adult, giving or selling to a person under 18 years of age, may be fined up to \$25,000 and/or imprisoned up to 40 years.

Act 80 of the Public Acts of 1978: This legislation limits good time to five days per month for individuals sentenced to prison for major narcotic offenses. This legislation was a companion measure to Public Act 147 and provides the good time limitation for individuals sentenced pursuant to that act.



Rubin Smith

Act 77 of the Public Acts of 1978: This legislation is also a companion measure to Public Act 147 and provides that individuals sentenced to mandatory prison terms pursuant to Public Act 147 would not be eligible for parole or suspended sentence. Additionally, the mandatory sentences would run consecutively with other prior sentences, and such persons would be exempt from special provisions provided for first offenders or youthful offenders between the ages of 17 and 20.

Act 81 of the Public Acts of 1978: This legislation is also a companion measure to Public Act 147 and eliminates parole for individuals sentenced to prison for major controlled substance offenses as defined in Public Act 147. It also provides that offenders sentenced pursuant to PA 147 are not eligible for release after ten calendar years under the Lifer Law.

Other significant new laws passed in 1977 and effective in 1978:

Act 16 of the Public Acts of 1978: This legislation provided for reimbursement to counties which hold department prisoners who have escaped, not returned pursuant to agreement, or violated the terms of parole. Reimbursement is limited to actual and reasonable cost not to exceed \$20 per day, and does not apply to the holding of prisoners awaiting prosecution on new felony charges.

Act 118 of the Public Acts of 1977: This legislation provided the appropriation necessary for the acquisition of the St. Augustine Seminary. The seminary was renovated and opened July 17, 1978 as the Michigan Dunes Correctional Facility. The facility has a designed capacity of 396.

Act 164 of the Public Acts of 1977: This legislation makes it a felony for a prisoner to be in control, or possession, of any weapon or other implement which may be used to injure any prisoner or person, or in assisting any prisoner to escape from punishment.

In addition, the department hoped for passage of several major pieces of legislation before the end of 1978. They were:

House Bill 6105: This legislation is designed to create more flexibility in effecting the transfer of mentally ill and mentally retarded prisoners from the Department of Corrections facilities to the Department of Mental Health facilities for intensive treatment. The bill defines the responsibilities of both departments, and sets forth standards and procedures for the departments and the Probate Court to make decisions as to proper placement of such prisoners. The bill is currently in the House Appropriations Committee.

House Bill 5695: The intent of this legislation is to amend the Administrative Procedures Act of 1969 to exempt disciplinary hearings held by the Department of Corrections from certain requirements of the Act. Sections of the Administrative Procedures Act requested for exemption are those which clearly exceed rights provided to prisoners by the Supreme Court in the landmark case of Wolff v McDonnell, 418 U.S. 539 (1974). The department's administrative hearing process is in compliance with the requirements of Wolff v McDonnell.

House Bill 5819 and 6260: These bills are similar, in that they would amend the escape statute MCLA 750.193 by describing standards for the use of duress or necessity as a defense to escape prosecution. Duress would be a defense to escape only when all of the following factors are established:

- a. A specific threat of death, forceable sexual attack, or substantial bodily injury in the immediate future;
- h. No time for complaint to authorities or opportunity to resort to the court;
- No force or violence was used towards prison personnel or other innocent persons in the escape;
- d. The prisoner immediately reported to proper authorities when he/she obtained a position of safety.

This bill was in the House Judiciary Committee.

House Bill 5732: This legislation would permit single member Parole Board hearings. It would also amend statutory language so the Parole Eligibility Report could be prepared by institutional staff rather than the warden.

Legislation is necessary to provide the Parole Board with the flexibility needed to meet its responsibilities for timely interviews and decisions. Additionally, the current statutory language could be interpreted by the courts to require parole interviews to be conducted by the full board.

Another outside force affecting incarcerated felons was the settlement in 1977 of a lawsuit involving good time for persons serving sentences under the habitual offender statutes.

The Michigan Court of Appeals said on Sept. 7, 1977:

"A prisoner sentenced under the habitual offender statute may not be released on parole prior to the expiration of the calendar year minimum sentence imposed by the court without the written consent of the sentencing judge or his successor."

Anyone in prison serving time under the habitual offender statute as of Feb. 6, 1978, must serve his or her calendar minimum unless the sentencing judge gives his or her written approval for an earlier parole.



Roger Stephenson

# **Internal Operations**

The department's operating budget grew substantially in 1977-78, and funds for construction also were increased.

Funds totaling \$124.6 million were approved for expenditure during the 1977-78 fiscal year by Gov. William G. Milliken.

This was \$45.8 million more than was originally appropriated for the 1976-77 fiscal year and \$34 million more than the estimated total expenditures for the 1976-77 fiscal year.

Of the total budget, \$121.9 million came from the state's general fund and \$2.6 million from federal funds.

Of the budget, \$9.2 million was earmarked for expenses involving housing prisoners beyond 14,184 by 1,150.

At the time of this writing it appeared that the department would have a \$150 million operating budget for the 1978-79 fiscal year. If approved, it would mean about \$12 million more than the department spent in the 1977-78 fiscal year.

In that same fiscal year the department was authorized to spend \$20.6 million for new construction, remodeling and the purchase of new facilities. Included in this total: \$7.1 million for the Michigan Dunes Correctional Facility; \$3.5 million for security perimeter and renovations at the Kinross Correctional Facility; \$6 million for the purchase and renovation of the Women's Division of the Detroit House of Correction and surrounding land. (As of this writing negotiations for purchase of this property were underway with the City of Detroit.) Also included was \$1.2 million for special maintenance projects at various prisons.

Work continued on developing the department's internal management information system. Progress was slow due primarily to the bidding and equipment selection process. By July 1, 1978, however, the department's first mini-computer was installed.

Because of the opening of the new prisons and expansion of field service staff, the number of department employees increased steadily also. In January, 1977, there were 3,463 employees and by January, 1978, that number had risen to 4,482.

Although the department did not reach its affirmative action goal, it did better than many other state agencies.

The department got a pat on the back from Gov. Milliken in his State of the State Message to the Legislature in January.

In discussing affirmative action activities among the various state departments, Milliken said: "One department in particular, the Department of Corrections, has made remarkable progress in aggressively implementing this policy and in dispelling many of the myths which have in the past hampered effective affirmative action."

In January, 1978, minorities made up 13.5 per cent of the department's total work force. The department's goal is 15 per cent.

# **APPENDIX**



# State Corrections at a Glance . . . the who, what, where and why

# The Department's Responsibilities:

All adults convicted of felonies in Michigan who are sentenced to a prison term of more than one year come into the state's prison system which is under the direction of the Michigan Department of Corrections.

Many convicted felons are not, however, sent to prison. Instead, they are supervised in the community through a system called probation. Probation services for felons are provided by the department and by the various felony courts in Michigan's counties.

Convicted felons who have served a specific amount of time in prison can be, if eligible, placed back into the community through a system called parole. Parole is a period of supervision prior to full release from the state's correctional system. This function, too, belongs to the Michigan Department of Corrections.

Juvenile corrections is a function of the Michigan Department of Social Service.

#### The Structure:

The Michigan Department of Corrections is one of the 19 principal state departments established under the Executive Organization Act of 1965. Its responsibilities are defined in Act 232 of the Public Acts of 1953.

Final responsibility for operation of the department rests with the five-member Corrections Commission, whose members are appointed by the Governor, with advice and consent of the state Senate.



S. Laal Allen

The department's director is appointed by the Commission and serves at its pleasure. This individual has full power and authority in the supervision and control of the department's affairs and is its chief administrative officer.

Beneath the director are the following bureaus:

Bureau of Correctional Facilities, responsible for the care and custody of all institutionalized felons. It is in charge of prison operations, including the reception and classification process, treatment and transfer and inspection and evaluation of correctional facilities. It is responsible for the department's work-pass program. Its Office of Facility Services offers training and technical assistance to staff of county and city jails and municipal lockups. It also has the authority to set and enforce rules regulating these units.

Bureau of Field Services is responsible for state probation and parole services and operation of the community corrections program. It also coordinates existing county and local programs and administers the Interstate Compact. It provides advisory services to local agencies in matters relating to corrections, maintains liaison with courts of the state, handles departmental employment investigations and performs community liaison work. It is in charge of the issuance of warrants for parole violators and assists in their apprehension.

Bureau of Administrative Services is in charge of budget preparation and fiscal control, facilities planning, data systems and information, operations research and maintenance of files on inmates. The department's central personnel office also is in this bureau.

Bureau of Programs develops and evaluates corrections programs; plans new facilities, long-range programs and projects; and develops and prepares requests for federal grants.

**Bureau of Prison Industries** or Michigan State Industries, manages 12 manufacturing and service functions in three state prisons. It operates through a revolving fund provided by the state Legislature.

The Michigan Parole Board, a separate entity within the department, has the authority to grant, deny or rescind paroles. Its members are appointed by the Corrections Commission but are under the state's Civil Service system.

The **Office of Health Care** directs all health care services for the department and operates an in-patient psychiatric services unit.

# **Court Dispositions**

The A tables represent data supplied to the Michigan Department of Corrections by all Michigan Circuit Courts and Detroit Recorder's Court. The chart covers all prisonable offenses handled by the courts during calendar year 1977.

ø

#### TOTAL CASES PERCENT TO TOTALS GROUP A GROUP C GROUP D GROUP B PROPATION REGIONS IAIL IAIL IAIL JAIL JAIL JAIL AND DISTRICTS TOT. PRIS. PROB. FINE PRIS. PROB. FINE TOT. PRIS. PROB. FINE FINE TOT. PRIS. PROB. TOT. PRIS. PROB. TOT. PRIS. PROB. FINE 21,507 8,045 12,184 1,278 State Totals 37.4 56.7 5.9 11,780 3,015 8,335 .802 1,257 4,482 1,831 2,086 3.443 2.R4R Region I Totals 10,386 4,237 6.000 40.8 57.8 1.4 8,056 2,669 5,301 1.668 1.341 02 Recorders Court 8,271 3,527 4,733 42.6 57.2 .1 6,908 2,447 4,450 1.363 1.080 82 Wayne County 2,115 33.6 6.5 1,267 59.9 1,148 Region II Totals 4,906 1,840 2,712 37.5 55.3 7.2 1,541 1,284 1.858 06 Oakland 1,368 38.6 55.8 5.6 16 Macomb 44.5 50.6 4.9 22 Washtenaw 33.0 55.0 12.0 10A QO 31 St. Clair 34.0 58.6 7,3 35 Shiawassee 32.4 52.9 14.7 -2 38 Monroe 32.1 65.5 2.4 2Ö 39 Lenawee 23.2 65.5 11.3 44 Livingston 35,8 60,5 3.7 ĭö 07 Genesee 48.2 47.7 4.1 10 Saginaw 42.2 16.1 41.7 18 Bav 27.4 71.7 1.0 24 Huron, Sanilac ĜŽ. 26.7 72.1 1.2 40 Lapeer, Tuscola 33.3 53.6 13,1 Ω Region III Totals 5,058 1,692 2,732 33.5 54.0 12,5 1,701 1,374 1.773 01 Hillsdale 27.7 66.0 02 Berrien 42.9 1.2 55.9 47.0 50.1 04 Jackson 2.9 05 Barry, Eaton 19.3 71.3 9.4 RO 09 Kalamazoo 35.7 54.1 10.2 RQ 15 Branch 39.7 49.2 11.1 Ŝ. 30 Ingham 28.1 54.7 17.2 36 Van Buren 39.3 31.0 29.7 37 Calhoun 34.1 58.2 7.7 43 Cass 23.7 53.8 22.6 ġ 45 St. Joseph 38.3 35.1 26.6 ß 43.6 08 Ionia, Montcalm 7.4 49.1 25.7 14 Muskegon 63.2 11.0 17 Kent 31.2 45.8 23.1 20 Ottawa 34.4 55.0 10.6 "ß 'n 27 Newaygo, Oceana 34.0 46.0 20.0 29 Clinton, Gratiot 16.5 76.9 6.6 48 Allegan 23,6 9,1 67.3 49 Osceola, Mecosta 31.5 63.0 5.5 19 Lake, Manistee, Mason 21.5 68.4 10.1 ~6 'n -5 District VI Totals 22.7 61.1 16.2 23 Alcona, Iosco, Oscoda 24.3 71.4 4.3 ~30° R - 5 26 Alpena, Montmorency, Presque Isle, Cheboygan 30.2 10.5 59.3 28 Benzie, Missaukee, Wexford 22.3 61.7 16.0 33 Emmett, Charlevoix 11.8 2.0 86.3 ~9` ີ1ິ 34 Arenac, Ogemaw, Roscommon 29.5 36.4 34.1 46 Crawford, Kalkaska, 27.8 Otsego 63.9 8.3 21 Clare, Isabella, Gladwin, Osceola 13.4 62.7 23.9 42 Midland 24.7 73.0 2,2 13 Antrim, Grand Traverse 24.2 43.9 31.0 . Leelanau

ž.

A-1

CRIMINAL BY PROBATOFFENSES

COURT

DISPOSITIONS

FOR

DISTRICTS

MAXIMUM

SENTENCE

 $\mathbf{SI}$ 

MORE

THAN

ONE

YEAR

FOR

HH

AR

	•		
	\$ .		
			•
•			

Table A-1, Continued

		TOTAL	TOTAL CASES	-	PERCENT	PERCENT TO TOTALS	ALS		GROUP	Ą			GROUP	ьв		1	GROUP	ر ن		i	GROUP D	Ω.	
PROBATION REGIONS AND DISTRICTS	TOT.	PRUS.	PROB.	IAIL	PRIS.	PROB.	JAIL FINE	TOT.	PRIS.	PROB.	JAIL	TOT.	PRJS.	PKOB.	JAIL	TOT.	PRUS.	PROB.	TAIL	TOT.	PRIS. PI	PROB. F	JAIL
District vir Totals	385	ĕ	26.8	18	26.2	89.6	4.2		6	124		19		156		143	2			- -	- 65	-	
11 Alger, Chippewa, Luce, Schoolcraft	49	15	33	7	30.6	67.3	2.0	10		10		16	1	6		16	F	14	-	13	13		
12 Baraga, Houghton,	28	13	F	6	42.8	39.3	17.9	-	-	N	-	•	۸		-	14	100	<b>10</b>	m	6	-		
25 Marquette	88	19	67	3	21.3		3.4	22	-	21		80	1	7		48	80	37	9	=	6	2	
32 Gogebic, Ontonagon	38	6	24	9	25.0	68.7	8.3	20		15	2	9		15	1	10	9	4					
33 Mackinac	18	3	13		27.8	72.2	-	9		9		4		4		5	2	3		F	3		-
(4), Dirkinson, Iron)		=	53	•	18.2	8.6	2.9	*	*	F		P				10	u.			1			
47 Delta	49	15	35		30,6	69.4		18		18		92	3	7	A Company	18	6	6	1	1	1		
(0.00000000000000000000000000000000000	•	316	33		31.3		1	N:	ę,	12.				4		1 38	6	•		EC.	<b>a</b> (	H	
								-			٠,					v							
								36		ŧ.													
							0													* :			

Table A-1 gives the total number of cases handled by each court and the disposition whether it is prison, probation or a jail sentence. The percentage columns show the percentages of dispositions that were prison sentences, probation, or jail terms. The remaining columns provide a breakdown of the type of offender receiving the sentence.

Group A-No prior prison term, juvenile probation only or one jail term.

Group B—Juvenile record, multiple jail terms or one term of adult probation.

Group C-Multiple probation terms, probation violators or prior prison terms

Group D-Institutional resident, escapees, parole violators with new sentence and serious felons.

# A-2 CRIMINAL COURT DISPOSITIONS FOR THE YEAR 1977 OFFENSES AND TYPE OF DISPOSITION INCLUDES ATTEMPTS

COMPILED LAWS	OFFENSE	MAXIMUM	TOTAL CASES	PRISON	PROBATION	JAIL FINE	NOT REPORTED
	Grand Totals		23,413	8,043	12,173	1,278	1,919
750.110	Breaking & entering occupied dwelling	10	2,640	877	1,299	118	346
	Larceny from building	4	2,257	502	1,293	258	204
	Carrying concealed weapons	5	1,614	291	1,157	70	96
	Att. commit crime with penalties under 5 yrs.	2	1,308	354	923		31 /
	Non-narcotic drugs, possession	2	1,261	229	947	35	50
	Robbery, armed	Life	1,175	1,056	86	6	27
	Receiving stolen property	5	999	487	344	71	97
335.19	Non-narcotic drugs, sale, dist, mfg	7	868	323	488	17	40
750.82	Felonious assault	4	740	183	452	41	64
750.356A	Larceny from motor vehicle or trailer	5	688	167	362	50	109
	Uttering & publishing	14	614	194	363	29	28
	Breaking & entering occupied dwelling	15	510	195	180	20	115
	Marijuana, sale, distribution	4	415	35	278	35	67
	Robbery unarmed	157	400	182	196	2	20
	Larceny over \$100	5	385	90	184	27	84
	Narcotic drugs, sale, distr, mfg	20	383	220	121	14	28
	Unlawfully driving away an automobile	2	373	105	199	31	38
	U.D.A.A. without intent to steal	2	364	45	211	81	27
	Entering without breaking	5	346	92	206	23	25
	Second degree murder	Life	332	282	36		14
	Criminal sexual conduct, 1st degree	Life	320	223	87	1	9
	Narcotic drugs, possession	4	312	107	166	22	17
750.357	Larceny from person	10	300	107	160	16	17
750,131A	Checks without account or sufficient funds	2	282	32	194	43	13
750.89	Assault with intent to rob & steal armed	Life	261	156	90	3	12
L I	Manslaughter	15	254	152	96	Teges and	6
	Criminal sexual conduct, 4th degree	2	237	20	177	24	16
750.520C	Criminal sexual conduct, 2nd degree	15	232	96	113	- 8	15
750.84	Assault with intent to commit great bodily harm, less than murder	10	217	99	97	5	16
750.479	Resisting, obstructing officer	2	208	16	137	₹ 33	22
750.193	Escaping prison	5	206	199	3	4	
750.320D	Criminal sexual conduct, 3rd degree	15	199	90	94	9	6
750.83	Assault with intent to commit murder	Life	189	105	69	2	13
400.60	False statement to obtain relief over \$500	4	149	3	128	5	13
750.324	Negligent homicide	2	137	12	104	7	14
750.218	False pretenses with intent to defraud	10	124	33	70	11	10:
335.10	Hallucinogens, sale, distr, mfg	7	124	16	92	2	14
	Criminal sexual conduct, assit with intent to commit	10	118	52		3	4
750.316	First degree murder	Life	117	116			1
750.248	Forgery of records — other instruments	14	106	34		7	12
750.377A	Malicious destruction personal property	4	96	11	55	8	22
750.349	Kidnaping	Life	69	38		1	1
750.72	Burning dwelling house	20	65	25	37	1	2
750.174	Embezziement over \$100	10	62	6	Į.	2	16
750.380	Malicious destruction of bldg. over \$100	4	61	4	46	4	7
750.73	Burning other real property	10	59	15	38	1	5. 4
750.157Q	Sale or use of credit cards unlawfully obtained	4	59	15	33	8	3
\$ 750.157P	Intent to sell or use credit cards	4.	59	14	32	9	4
335.67	Obtain drugs unlawfully	4	59	11	39	7	2
\$%.257.625	Driving while intoxicated, 3rd offense	10	55	46	1	14	
769.12	Fourth felon offender	Life	55	21	2		32
750:362	Larceny by conversion over \$100	5	55	20		70	6/2
752.861	Careless use of firearms to kill	2	39	8	26	,10 5	200
752.88	Assit with intent to rob & steal unarmed	15	337	14	19	777 THE 10	-343
750.224	Mfg or possession of illegal weapons	5	34	2	19	6	7

Table A-2, continued

COMPILED LAWS	OFFENSE	MAXIMUM	TOTAL CASES	PRISON	PROBATION	JAIL FINE	NOT REPORTED
7.750.74	Burning personal property	4	32	10	14	3 .	5
750.77	Preparing to burn property — value over \$50	4	29	9	14	6	220
750:303	Keep gaming room for hire, gain	2	28		27	1	**
752.811	Break and enter coin operated-devices	3	28	5	21	1	1
All the same way and the same of the same to be a second	Cruelty to children	4	26	6	17	2	1 125
800.281	Transport contraband into prison	5	25	10	11	**********	4
750:377B	Malicious destruction of police or fire dept property	4	24	4	12	3	5 %
750.531	Bank safe & vault robbery	Life	21	14	5	2	20
750.226 257.617	Carry weapon with unlawful intent Leave scene personal injury accident		21	2	16	1	2 🔉
750.199A	Absconding or forfeiting bond	5 <b>4</b>	21 -0-20	13	15 2	<u>1</u> 5	2 /
750.157N	Theft of credit cards	4	19	4	11		
750.253	Uttering counterfeit notes	5	19	7	12	1	3
750.505	Common law offense, no express penalty	5	18	4	11		3
769.11	Habitual criminal third felony	Life	17	13	2	1	1/10
750.338	Gross Indecency between males	5	17	3	8	4	2
	Felonious driving	2	16	2	10	1	3
750.213	Extortion	20	15	4	5	1	5
. 750.362A	Larceny of rented motor vehicle or trailer over \$100	2	15	1	11	3	
750.116	Possession of burglars tool	10	13	7	6		
750.520	Rape	Life	11	6	5		
800.285	Transport drugs into prison	5	10	2	6		2
750.75	Burning insured property	10	10	2	6		2 3
750.211A	Explosive devices, use or possession	4	10		8		2
335.16	Narcotic drugs, unlawful use	1	9	9			200
The state of the same of the state of the st	Perjury	15	9	4	5		
750,377	Malicious destruction of animals	4	9	1 1	5	2	1
	Larceny livestock	4	9	$\begin{vmatrix} 1 \\ 2 \end{vmatrix}$	5	3	
	Narcotics obtained by fraud forgery	<b>48</b> . 5	8	2	6		
750.338B • <b>769.10</b>	Gross indecency between male & female Habitual criminal, second felony	Life	8	8		l de la	
257.257	Alter reg, plates, possession of forged registration	5	7		4	1	2
257.254	Possession stolen auto	10	7	3	3 √	$\frac{1}{1}$	<b></b>
750.329	Death, firearm without malice	15	7	5	2		
<b>750.336</b>	Indecent liberties child	10	6	2	1 2	2	4.5
750.251	Forgery of bank bills & notes	7	6	1	3	2	
24.800.283	Jurnish weapons in prison	5	6	5		1	1
750.161	Desertion & non support	3	6		5		1
750.165	Refusing to support wife or children	4	5	1	4		
750.451	Accosting & soliciting 3rd offense	2	5	<b>.</b>	1	4	
♣ 750:81A	Assault with infliction of serious injury	1	5	4	1	1	35.4
750.54	Cut, break, tape wire or cable	2	5		2	3	Promotive transfer of the second
750.85	Assit with intent to rape	10	5	4	3		
70.157U	Forge credit card holder signature — overcharge	4	5	2	1		2
750:350	Enticing away child under 14 yrs	Life	4	1	3	نست	
750.457	Accept earnings of prostitute Accepting, soliciting or enticing child for immoral purposes	0 1	4		3		1
750.145B 750.183	Accounts; souciums or enticing child for immoral purposes Aid escape of & rescue prisoners	7	4	1	1 2	2 1	
750.183	Issuing check wo sufficient funds	0	4	1 1	i -	2	7.6
750.335A	Indecent exposure by sexually delinquent	20	4	1 1	3		
750.335A	Larceny by false personation	5	4	1 1	3	9.000	
750.279	Fraudulent disp, personal prop	4	4	1-1	3		
750.275	Randering	20	4	1-1-	3.7.7		
750.197C	Jail break — armed	4	3	3-			
21750 452 s	Keeping: house; of ill-fame	5	3		2		1 , 1
750,479A	Driver assault police	2	3	تنسسا	1	فتتشكش	2
750:206	Place explosive with intent to do damage.	25 10	3	1. 1.	2	3.55	
335.153	Narcotics unlawful possession	10	"  3	7	3 3 22		3
	•			1	1	ì	1
	II						

Table A-2, continued

COMPILED LAWS	OFFENSE	MAXIMUM	TOTAL CASES	PRISON	PROBATION	JAIL FINE	NOT REPORTED
750.86	Assault with intent to maim	10	3				
750.207	Explosives, use with intent destroy or injure	Life	3	1 3	1	1	
451,809	Violate security act	3	3		1	2	
335.11	Hallucinogens, possession	1	3	ermaken databasan tekan sanatur	3		
750.175	Embezzle — public officer, agent, servant	10	3		3	;	
750.383A	Malicious dest machinery/equip/tools	4	3	1		لعشاها بسائله	2
750.171	Engaging in or challenge to duel	1ô	2			omenical man representation	2 2
750.219A	Fraud use of tel cr card over \$100	4	2	1	1	ساده و حسست	
257.626	Reckless driving		2	1	1.00		
750.136A	Torture by parent or guardian	10	2	1	1		كالمشكل للشيد ويرود والاراد يطأ
750.117	Bribery of public officer	4	2			1	
750.254	Possession of forged notes	5	2		2		لمشاديها لنقاب علداد
750.205	Place explosive by property with intent to discharge	15	2	1	erani in terre	1	
750.78	Set fire to woods, prairie grounds	4	2	alland T. Francis	2		er a visa kana a a
750.167	Disorderly, third offense	2	2	te est according	1	1	
750.87	Assault with intent to commit felony	10	2	2			
750.210	Possession of bomb	5	2		T. 711		The second secon
750.325	Manslaughter due to operation of veh	2	2	*	1		
335.14	Marijuana, distribution to minors	8	2	ment til	2	1	
767.39	Procures, counsel, aid, abet comm/crime	Life	2	e of a second	2	wine 's	
750.158	Sodomy	15	ı	1			Karana and the section of the sectio
750.157S	Use of revoked or cancelled credit cards	1	ì	al Vittoria	1	200	
750.397	Mayhem	10	1	ra aristo jaj	1		er en american de mandichanes de
750.12	Abduction, intent to compel to marry	10	1	aran kan sa		a state 1	en eta arriba esta de la compania e de
750.197A	Escaping from lawful custody	1	1	1	organistic experience	ere se je	a regression and the
750.149	Compound a felony — life penalty off	4	i	1		1 25 - 5	
750.425	Incite or procure to commit perjury	5	i	•			and protesting to the minimum of
750.532	Seduction	5	1	i si mar	1	LVIII.	لشافيلانيا وليادا الانتانا
750.195	Escaping from jail	la de ince	i	1		**	
750.448	Soliciting & accosting	0	1	NT - 1	e with the public of	1	and the first contract of the first contract of the
750.439	Polygamy	4	1		1		n in the second section of
570.152	Violation of building trust act	3	1	All to want his	1	المتحدثة والأد	and a second and a history of the second
750.181	Embezzle prop belong to self & others	10	1		1	17 W - 173	and the second control of the second
750.423	Perjury — wilfully swear falsely	15	1	American Alaksis	1	* 1 · * · · · · · · · · · · · · · · · ·	San Carlo Ca
300.17	Resist, obstruct conservation officer	2	1		1		
259.183	Unlawful use of aircraft	0	1	Carrier San Carrier	1	المدانسة يستان	lee oo oo oo oo oo oo oo oo ahaa ahaa aha
750.424	Subordination of perjury	15	1		1		
338.1516	Residential builders act, violation of	2	1	te been a constitution	1		التاليفه بواليان ليابر الموسطة الورادل
750.379	Malicious destruction of bridge	2	1		1		
750.177	Conceal mortgaged prop over \$100	2	1	Laborate Carlos Carlos Carlos	1	Karaman / Consider	list on a landaring real medical
750.201	Transportation of explosives	2	1				77.74
750.227A	Unlawful possession of pistol	2	1	armin macil disassing	1	سمد و سائل الله	
257.903	Perjury in motor vehicle code viol	15	1		1		
335.18	Non-narcotic drugs, unlawful use	1	1	1	terrorita office restriction such	فالمديه فيبشن	مشكن سينج في المنابع ا
750.11	Taking a woman and compelling her to marry	Life	1	1			
	[20] 이 사람은 사람들은 말을 받는 것이 되는 것은 사람들은 것은						

# A-3 CRIMINAL COURT DISPOSITIONS FOR THE YEAR 1977 BREAK OUT OF DISPOSITIONS TRIED AS ATTEMPTS

COMPILED LAWS	OFFENSE	MAXIMUM	TOTAL CASES	PRISON	PROBATION	JAIL FINE	NOT REPORTED
	Grand Totals		5,594	1,517	3,364	454	259
750.360	Larceny from building	4	898	150	551	145	52
750.110	Breaking & entering occupied dwelling	10	808	262	456	46	44
750.227	Carrying concealed weapons	5	413	62	324	19	8
750.92	Att. commit crime with penalties under 5	2	308	76	227	and the second second second	5
750.535	Rećeiving stolen property	5	275	102	126	40	7
750,358A	Larceny from motor vehicle or trailer	5	252	46	153	26	27
750.249	Uttering & publishing	14	232	62	151	14	5
335.20	Non-narcotic drugs, possession	2	227	49	162	8	8
750,529	Robbery armed	Life	173	137	33	1	2
335.19	Non-narcotic drugs, sale, dist, mfg	7	165	61	94	6	4
750.356	Larceny over \$100	5	135	28	91	11	5
750.82	Felonious assault	4	111	19	81	5	6
	Unlawfully driving away an automobile	2	106	28	62	8	8
	Marijuana, sale, distrib	4	88	4	65	13	6
	Larceny from person	10	84	25	50	6	3
	Robbery unarmed	15	81	35	44		2
	False pretenses with intent to defraud	10	63	16	39	6	2
	Narcotic drugs, sale, distr, mfg	20	61	19	34	4	4
750.317	Second degree murder	Life	57	47	5	ere programma management	5
	Criminal sexual conduct, 1st degree	Life	53	26	25		2
750.248	Forgery of records — other instruments	14	50	15	27	4	4
400.60	False statement to obtain relief over \$500	4	46	1	38	2	5
750.111 335.03	Entering without breaking	5	46	11	28	4	3
335.67	Narcotic drugs, possession	4	45	17	19	8	1 1
750.520C	Obtain drugs unlawfully Criminal sexual conduct, 2nd degree	4 15	43 41	6 11	30 29	5 1	2
	Checks without account or sufficient funds	of what was took in a factor and in	38	5	25	8	
750.131A	Criminal sexual conduct, 3rd degree	2 15	37	15	19	3	and the second second second second second second
	Malicious destruction personal property	4	36	3	24	5	4
750.377A	Manslaughter	15	35	and the second second in the	13		
750.193	Escape or attempt to escape prison	5	28	22 27	<b></b> .		1
750.414	U.D.A.A. without intent to steal	2	27	4	15	1 8	
750,479	Resisting, obstructing officer	2	27		21	6	and the state of t
750.83	Assault with intent to commit murder	Life	27	14	1 11	l i	2
750.157Q	Sale, use credit cards unlawfully obtained	4	26	5	17	3	1
335.10	Hallucinogens, sale, distrib, mfg	7	26	6	18		2
750.84	Assault with intent to commit great bodily harm, less than murder	10	23	2	17	2	2
750.174	Embezzlement, agent, service employee trust over \$100	10	22	1	15	1	5
750.157P	Intent to sell or use credit cards	4	21	7	9	4	1
750.89	Assault with intent to rob & steal armed	Lìfe	19	11	8		
750.362	Larceny by conversion over \$100	5	19	5	9	4	
1750.72	Burning dwelling house	20	17	3	14		
750.520E	Criminal sexual conduct, 4th degree	2	17		12	4	1
750.88	Assault with intent to rob & steal unarmed	15	13	4	8		1
750.224	Mfg or possession of illegal weapons	5	13	1	10	1	1
750.73	Burning other real property	10	13	3	6	1	3
	Kidnaping	Life	12	1	11		The second section and the second section and the second
750,316	First degree murder	Life	12	12			0
800.281	Transport contraband into prison	5	11	2	7		2
750.520G	Criminal sex conduct, assault wint commit	10	10	2	8		
	Burning personal property	4	10	4	4	2	
750.380	Malicious destruction of bldg. over \$100	4	9		8	1	
	Theft of credit cards	4	8	1	5		2
	Fourth felon offender	Life	8	التسالة			8
	Larceny livestock	4	8	11	4	3	
750:303	Keep gaming room for hire, gain	2	8	1	8		1 - 2 - 3 - 10 - 6 -

COMPILED LAWS	OFFENSE	MAXIMUM	TOTAL CASES	PRISON	PROBATION	JAIL FINE	NOT REPORTED
				<b>)</b>			TANDAN.
752.861	Careless use of firearms to kill	2	8 🔻	1	7		
750.253	Uttering counterfeit notes	5	7	3	4		
750:157A	Gonspiracy	Life	7	4	3		
750.77	Preparing to burn — value over \$50	4	7	1	3	3	
750.136	Cruelty to children	4	6		6		
***********	Absconding or forfeiting bond	4	6	4	1	1	
750.226	Carry weapon w/unlawful intent	5	6	1	4	_1	
750.377B	Malicious destruction police or fire dept property	4	6		5	_1	
750.116	Possession of burglars tools	10	5	4	1111		
752.811	Break and enter coin operated devices	3	5		5		
750.505	Common law offense, no express penalty	5			5		
750.213	Extortion	20	5	2	3	والماسيد سارية	
<b>800.285</b>	Transport drugs into prison	5	5	<u> </u>	4		1
335.153A	Narcotics obtained by fraud forgery	4	4	2	2	***************************************	
\$4750.110	Break & enter occ. dwelling	15	4		4		***
257.254	Possession stolen auto	10	3	1	3	1	
750.211A	Explosive devices, use or possession	المستحدث والمتحدث والمتحدد وال	3	1	1	2	المتعادلية والمستدا
750.377	Malicious destruction of animals	4	3		2		-
750.422	Perjury	15 2	3	1	3		
750.362A	Larceny of rented mv/trlr over \$100	and the same of the same particular and the same of th	3	ا • • • • • • • • • • • • • • • • • • •	1		
750.157U	Forge card holder signature — overcharge	4	3		3		
335.153	Narcotics unlawful possession	10 2	3		3		
752,191 257,257	Felonious driving Alter regis. plates, poss forged reg.	<b>5</b>	3		2	1	
257.257 257.625	Drive motor vehicle while intoxicated 3rd off.	10	2	والمتالات المالية	2		
750.206	Place explosive with intent to do damage	25	2	1	1	سنتششد	
750.200 2, 750.183	Aid escape of & rescue prisoners	7	2			1	
750.117	Bribery of public officer	4	2			1	1
750.520	Rape	Life	2		1	75° 000	
750.338B	Gross indecency between male & female	5	2	1	1	المسابقاتين	
750.338	Gross indecency between males	5		<u> </u>			
750.540	Cut, break, tape wire or cable	2	2		<u> </u>	2	
750.455	Randering	20	2	711	1 1 1 1 1 1 1		
750.75	Burning insured property	10	2	1	1		•
335.16	Narcotic drugs, unlawful use	1	2	2			
The same of the sa	Fraud use of tel credit card over \$100	4	2	1	1	. المستحدد	
750:531	Bank safe & vault robbery	Life	1	1	19,500 10,500 10,000		
750.329	Death, firearm without malice	15	1	1	. editional desired and the control of the control	ماحمين متندست	وستفوين تستين تنشيك المتناداة
AND DESCRIPTION OF THE PERSON	Tail break — armed	4	1	1			
750.397	Mayhem	10	1	وهطندن خداد د	1	سنامخيلينينونية	
767.39	Procures, counsel, aid, abet comm/crime	Life	1	And the second	1	F 1575	
750.85	Assault with intent to rape	10	1	1	market or he market with the second control	المستحدد المستحد الم	, indulateration in the state of the second state of the second s
\$ 750.279	Fradulent disp. personal property	4	1		1		
750.205	Place explosive by property w/int disch	15	1	• •	. whose is a series of the first of the first	1	A Medicalisa del maneralismo del proposito del maneralismo del
6750:207	Explosives, use with intent dest/inj	Life	1				
257.903	Perjury in mtr. vehicle code viol.	15	1		1		~ <u> </u>
800:283		5	1		75V. 1417		
750.335A	Indecent exposure by sexually delinquent	20	1		1		a ————————————————————————————————————
750.210	Possession of bomb	5	1		1	1960 A. T. C.	
769.10	Habitual criminal, second felony	Life	1	1			· · · · · · · · · · · · · · · · · · ·
7505181	Embezzie property belong to self & others	10	1		1	( Jacks)	
750.424	Subordination of perjury	15	1	a minorphisikanismi	1	نشتنجهدست	




Table A-4 is a bar chart showing the court dispositions for a five-year period using the three dispositions: Prison, probation and jail.

# Prison Commitments

The B tables represent data collected on persons committed to the Michigan Department of Corrections.

			,
			,

# MICHIGAN DEPARTMENT OF CORRECTIONS — 1977 COMMITMENTS OFFENSES IN RANK ORDER OF MAXIMUM TERMS (INCLUDES ATTEMPTS) B-1

				$\langle \cdot \cdot \cdot \rangle$					D	ISTR	BUT	ON	OF M	INIMU	1 TER	MS				\$ <u>\$ \$ \$ \$</u>				100		Å.		
COMPILED LAWS 1970	OFFENSE			.5	1	1.5	2	2.5	3	3,5	4	4.5	. 5	5.5	6 6.	7	7.5	8	9	10	11	12	15	20	25	35		Flat Life
	Total commitments		7,071	92	897	952	1,276	496	846	278	280	37	523	18 12	9 31	137	137	86	37	274	8	71	124	63	26	10	158	85
750,316	Murder, first degree	Life	85			hand and																						85
750,529	Robbery, armed	* Life	894		33	22	108	30	101	28	61	6	124		9 8		47	33	12	74	3	30	48	21	10	5	20	
750,317	Murder, second degree	* Life	288		1	2	6	1	4	1	3	1	22	1	5 4	9	14	6	6	45	3	13	30	21	3	1	86	Approximately and make
750,5208	Criminal sexual conduct, 1st degree	* Life	161	2	4	1	7	4	10	3	2	1	18	2	1	7	3	2		29	1	5	12	7	6	1	27	amanaman (s. 6. pa
750,89	Assault to rob, armed	* Life	144		6	8	12	6	14	3	9		28		3 2	13	7	3	1	10		3	9	3	2		4	
750,83	Assault with intent to commit, murder	* Life	69	l Ì	3	1	1	3	11		4	1	8		1	2	2	2		6		2	4	2	3	2	11	
750.520	Rape	* Life	43		3	3	4	1	6	2	1		6		2	2	2	1		3			1	5	210200	1	2	l
750.157A	Conspiracy	* Life	30		4	3	3		4	1	1	w.m	2		i i		1	1	C+4++ p+ ,1	5		4					1 3000	
750.349	Kidnaping	*Life	29		1	2		1	1	and the second	2		1		1 -	1	2	2		4	-	7.77	5	2	1	1	4	
769,12	Habitual criminal, fourth felony	* Life	15				2	1	1		1		2		1	1	1	2		1			1	1			1	<u></u>
769.11	Habitual criminal, third felony	* Life	13					1	1		. 2		5		1	1	1		1.00	1	7.00	777	1		1, 7			
750,531	Bank safe or vault, robbery	* Life	12	l		_ 1			( 7		.1		6				2	1		1				[ ]	["			
769,10	Habitual criminal, second felony	* Life	4						2			300			1	1		1			A-98-4	1			1 7 1			
750,207	Use explosive with intent to destroy, injure	* Life	2						1	1						'	1							1			[ ]	
750.350	Enticing child under 14 yr. age	* Life	1			1								1		1		1 1			7.7			. 1	( )	1 1		er stati
335,02	Narc drug, unlawful sale, distr, mfr	20	320		13	19	49	18	48	18	14	2	45	1	4	16	13	8	3	17		12	6	2	1	1 10	2	
750.72	Burning a dwelling house	20	19				6	1	2		6		2		1	1				e a constitue			100	1 1	1 1			100
750.213	Extortion	20	10	]	1	. "	2	2	1				1	1 1		1	1	3	1						1	1	1	l
750,455	Pandering	20	1				l					1	10				1					1	[ ]	1			(-1)	
750,110	Break and enter occ. dwelling	15	298	[ ]	11	17	41	23	52	10	24	3	57	1 1			12	6	1	15			2	1 ]			1	
750,530	Robbery, unarmed	15	175	1	17	10	25	13	27	8	11		29	Î	7	2	6	1		13			4	r 1		1		
750.321	Manslaughter	15	147		7	3	13	7	22	4	9	2	24	2	4 2	10	10		1	25		1	"			1 1	1	
750,520C	Criminal sexual conduct, 2nd degree	15	112		4	5	12	9	,23	7	4	2	15		1 1	4	8	4		13								
750.520D	Criminal sexual conduct, 3rd degree	15	88		3	6	12	8	15	2	1		16		3	1	4	7	2	7			1	"	$\Gamma \beta$		i 1	i
750.88	Assault to rob, unarmed	15	14		100	1	3	1	4			, '	2				1			3						1 1		
750,422	Perjury	15	3						1 1				2	[ ]	- {	1	1	1 1	. !		1	1. 1	, !	1 1	1 1	{ {	i 1	ı
750,205	Place expl. by prop. w/int dischg.	15	1				g-1-100 - 1-11-1	.	1						- [													1
750.158	Sodomy	15	1	[	. ]				l				1			1						i	1 1			[	1 1	1
750.423	Perjury — wilfully swear falsely	15	1										1		1					1			1			1 1	i. 1	
750.249	Uttering and publishing	14	176	1	9	20	35	27	35	12	10	1	9	L. J.:	5	3	1	2	6								i I	i
750.248	Forgery of records	14	28		1	3	7	2	7	4	1		1	1 1.		1	1	$\Box$				$\mathbb{L}_{\perp}$						
750.110	Break and enter	10	742	1	83	79	195	91	123	49	44	6	35	3 1		6	l		3				l		l	l l		
750.357	Larceny from a person	10	135	1	20	19	26	16	19	7	11		7		В	1	1.3											
750.84	Assault less than murder	10	105		4	5	13	7	25	6	11	2	13	J	, .											-		
750,520G	Assault with intent to commit criminal								100					1 1.	3	5	1		* :	1	1	1	[ a, ]			1	1 1	
750.218	sexual conduct False pretense to defraud	10	44	- 1	1	3	4	4	_ 7	5	3	. 1	9	7 m m m	2   1	4 2								Line.			ودستا	Andrew Contract, and a
750.73	Burning other real property	10 10	38 16		3	3	9	5	7	4	1		2					] ]	1			[]		1 1		_ ]	· · · ·	
257.625	Drunk driving — third offense	10			2	1 1	1 3	- 4 1	4	real fails.	2		2			-	ļi				- San		42.6					
750,74	Attempted embezzlement agent, service	10	7		1		3		1				eren i									l	, J	( l	Į J	ļ		
790,73	employee, over \$100	10	7		- ;-	ن سدند.	4	i,		deres de la	بالماهما				-	1	- Constant				- 1							August 1
750,85	Assault, commit rape, sodomy or	10		-,	2	1	er est.	es e jude									ļ			er 100								e.e
	gross indecency	10	4		nin n	المتالما	1	1	1	الماسمورورة	استمديت		-			4	{. i	{{		4-25					11	(		
750,116	Possession of burglars tools	10	3				i		الثبيا	1		1			-	· i					· · · · · · ·	er 12 -			ļ ļ		J	promposition in the second
750.86	Assault with intent to maim	10	2					اده شب					2				·			- A A A A A A A A A A	and a single	1 1			ŀ ~	h	,	
257.254	Possession of a stolen auto	10	2			دوسوه المنيجهم		rma.		. my war je	1		1		~}	-}		·				1- 1	j i	[ ]	1 1			
750.87	Assault to commit a felony	10													r-1			٠ ا										والهميسة متأكمت
750,336	Indecent liberties w/child	10	i					-	1					tt		1	ł	lI	~~-		minery i	1			}}	ł ł		
750,136A	Torture by parent or guardian	10	1		AL COM	- 4		* * * * * *					******			1			· · ·									مرتعادتكة أنعد ميسم
335,19	Non-narc drug, unlawful sale, distr	07	123	~~~	9	24	38	8	12	7	15	ä	5			1		1	ï		7 mm			1				يسيد المحاجر عيس
335.10	Hallucin, unlawful sale, distr and mfr	07	2		^ i	Irwe,	1									-							12 mag	<b> </b>	(i			
750,183	Aid escape and rescue of prisoners	7	1		1		er checidan									-					,						1.00	
750,535	Receiving stolen property	5	356	3	71	79	94	27	52	26	and the second	3	1							Salahar (			S etimorium re		j~ ~ j	1		
750.227	Carrying concealed weapons	5	273	3	74	50	66	25	24	19	6		6			-		2.00			Jan. 1-				7.77			
750,193	Escape from prison	5	193	61	98	12	14	2	5	1	-,,					1			, .,to	مه رزد شدند					1000000			
750,356	exceny from mtr. vehicle or trl.	5	159	1	33	37	48	17	15	4	3		1	7		ales	-			M. CO. LAN. THE								
750.111	Entoring without breaking	5	111		16	21	35	12	13	9	4		1					[]				, <u>1</u>						Security of the security of th
750.356	Larceny over \$100	5	101	2	10	29	27	4	14	14		7.	1			-	1											
750.413	Unlawfully driving away auto	5	91	1	12	25	26	12	7	В						1	[	[]						,				
750.362	Larceny by conversion over \$100	5	14		î	3	5	1	3				1				-										~~~	
750.338	Gross indecency between males	5	5	1			3			1					1	1		[~~~]										
257,617	Leaving scene of p.i. accident	5	3		1	1										1												
750,505	Common law off, no expr penalty	5	3			1			1	1																		
		L			{					L	L_			<u> </u>			<u> </u>					1	J	iI	IШ	, 1	. ]	

177

Criminal sexual conduct, 4th degree

Larceny of rent, motor vehicle/tlr/o \$100

Careless use of firearms

Resisting or obstructing officer

Negligent homicide

Felonious driving

2 18

2 13

2 12 11

2

2 2

2 1 3 14 1

7 6

2

6

6

2

1

750.520E

752,861

750.324

750,479

752.191

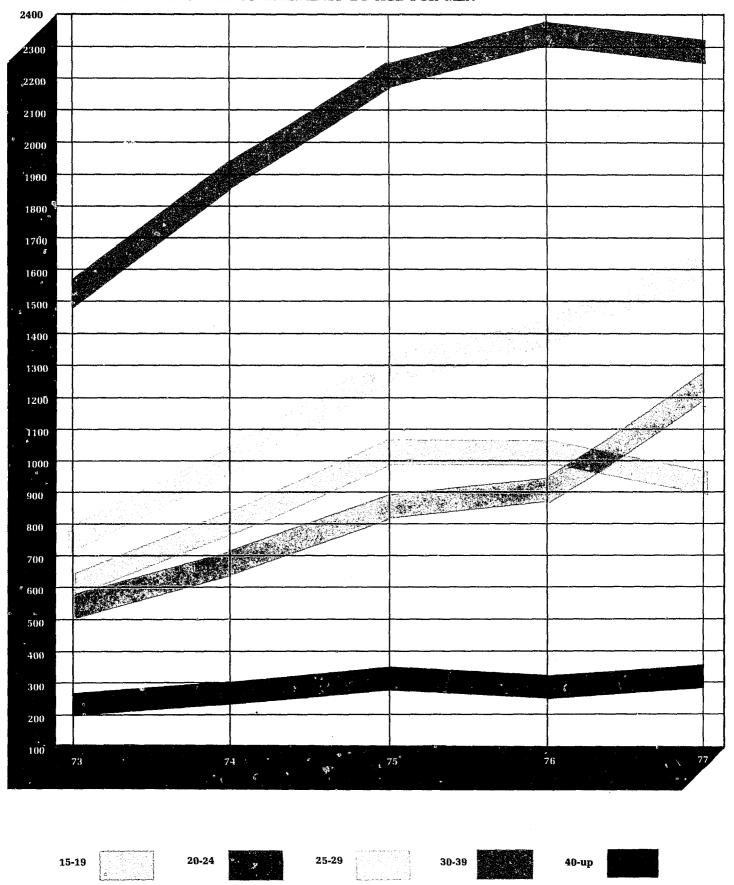
750.362A

COMPILED LAWS 1970 OFFENSE .5 6.5 7.5 3.5 10 11 12 25 Life Life 20 Transport drugs into prison 1 2 1 1 800.285 750.253 Uttering counterfeit notes 5 ã ĩ 800.283 Weapons, prohibit furnish in prison 5 2 1 750.363 Larceny by false personation 5 3 2° Att. violation drug law 335.21 5 1 Mfg. or poss, illegal weapons 5 750.224 1 750.226 Carrying weapon w/unlawful intent 5 750.253 Uttering counterfeit notes 1 5 ĩ 750,360 Larceny from a building 41 17 21 523 5 117 181 121 51 1 1 69 24 43 62 26 62 35 335.03 Narcotic drugs, possession of 214 17 1 750.82 34 Felonious assault 192 4 6 2 Marijuana, unlawful sale, distr 335,06 4 98 1 25 22 2 10 12 2 2 6 750.77 Prepare to burn property over \$50 4 13 4 4 1 750.157Q Sale or use of credit cards 4 13 ã 750,377A Malicious destruction of property over \$100 4 11 1 2 4 Burning of personal property 2 750.74 i 3 ï 4 750,199A Absconding or forfeiting bond 4 1 250.157P Intent to sell or use credit cards 4 1 5 3 1 750,380 Malicious destruction house, barn, other bldg. ĩ 2 1 750.136 Cruelty to children Ã. 3 750.197C Jail break — armed 4 3 1 2 400.60 Relief, fraudulent device to obtain 4 1 3 1 1 750.377 Malicious destruction of animals 4 2 1 2 750.157R Forge/alter/counterfeit credit cards 4 750.157N Theft of credit cards 4 1 750.357A Larceny of livestock 4 1 1 1 750.219A Fraud use tel crd. cd over \$100 1 Refuse to support wife or children 750.165 ĩ 750,149 Compound a felony 1 7 49 Malicious destruction of telephone 750.383A 3 752,811 Enter vending machine 1 3 2 3 2 750.414 UDAA w/o int. to steal 21 25 1 335.20 Non-narcotic drug, possession 2 15 27 2 47 2 750.131A Checks w/o acct. or suff. funds 2 35 16 16 3 750.227B Poss. of firearm comm. of felony 2 26 26

Table B-1, Continued

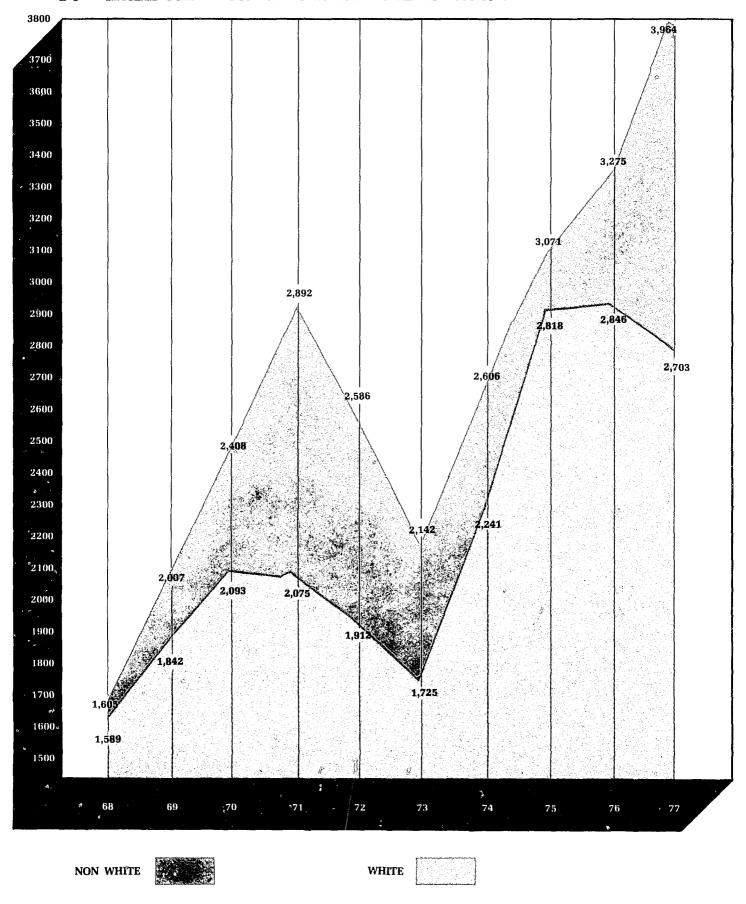
	1		
• • •			
		-	
and the second s			
5 8 4 			

#### B-2 5 YEAR COMPARISON OF COMMITMENTS BY AGE FOR MEN



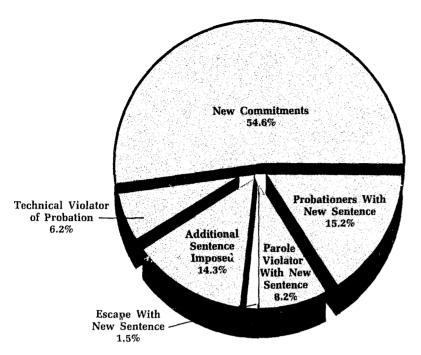
B-2 is a five-year age comparison of men at the time of commitment. The chart chows a drop in the rate of commitment for 15-24 year old men.

#### B-3 RACIAL COMPARISON OF MALE COMMITMENTS 1968-1977



B-3 is a 10-year racial composition comparison of male commitments. The graph shows a large 1977 increase in non-white commitments while the rate of white commitments declined.

#### **B-4** 1977 COMMITMENTS BY TYPE

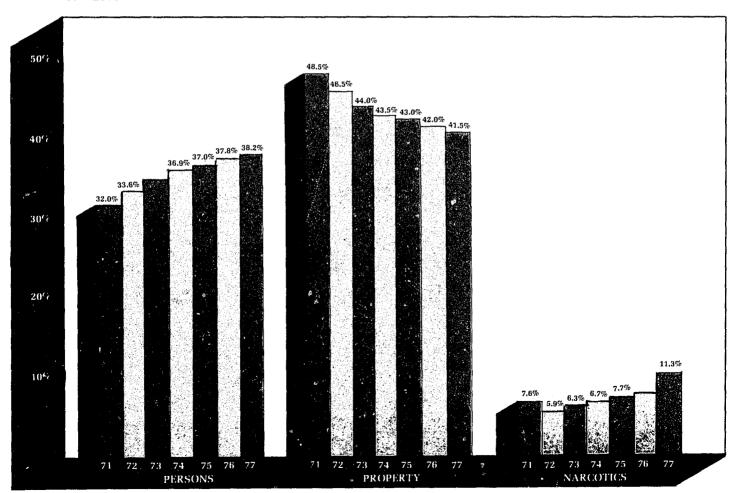


This chart represents only those persons committed with a new sentence it does not include 545 persons returned as technical parole violators

Total Commitments 7,071

B-4 is a pie chart representing the 1977 commitment types by percentages.

# B-5 COMMITMENTS FOR THE THREE MAJOR CRIME AREAS 1971-1977



B-5 shows a comparison of commitments by the three major crime categories. The chart shows a decreasing trend in property crimes and an increase in crimes against persons and in violation of narcotics laws.

#### **B-6 FEMALE COMMITMENTS 1977**

750.360	Larceny from a building	105
750.249	Uttering and publishing	46
750.529	Robbery, armed	45
750.323	Manslaughter	21
750.317	Murder, second degree	19
335.02	Narcotic drugs, unlawful sale, mfg. dist.	19
335.03	Narcotic drugs, possession of	17
335.19	Non narcotic drug, unlwful sale, mfg. dist.	10
750.356	Larceny over \$100	9
750.89	Assault to rob, armed	8
750.535	Receiving stolen property	8
750.248	Forgony of monands	7
750.357	Larceny from a person	7
750.84	Assault less than murder	7
750.131A	Checks w/o sufficient funds or acct.	7
750.82	Felonious assault	7
335.06	Marijuana, unlawful, sale, dist.	7
750.227	Carrying concealed weapon	5
750,316	Murder, first degree	5
750.72	Burning a dwelling house	4
750.110	Breaking and entering, occupied dwelling	3
750.218	False pretense to defraud Sale or use of credit cards	3 2
750.157Q 750.530	Robbery, unarmed	2
750.349	Kobbery, unarmed Kidnapping	2
750.520C	Criminal sexual conduct 2nd degree	2
750.520C	Careless use of firearms	2
750.174	Att. embezzlement, agency employee, over \$100	2
335.21	Attempted violation of drug law	1
750.193	Escape from prison	1
769.10	Habitual criminal 2nd felony	1
750.83	Assault with intent to commit murder	1
750.356A	Larceny from motor vehicle or trailer	1
750.183	Aid in escape or rescue of prisoner	1
750.157R	Forge or alter credit cards	1
750.338	Gross indecency	1
750.157N	Theft of credit cards	1
750.414	UDAA without intent to steal	1
800.285	Transporting drugs into prison	1
750.199A	Absconding or forfeiting bond	1 1
750.377A	Malicious destruction of property over \$100	1
750.73	Burning other real property	1
750.213	Extortion State and the control of t	1
750.74	Burning of personal property	1 1 2 1 1 1 1 1 1 1 1 1 1 1 1 1 1 1 1 1
257.625	Drunk driving 3rd offense	1
400.60	Fradulent device to obtain relief	1
	b.	

B-6 is a listing of female commitments by crime type and frequency.

# Prisoners

The C tables present information on the total prison population. The charts show such items as the crimes for which inmates are incarcerated, the racial composition of the prisons and prisoner movement during the year.

# C-1 MICHIGAN DEPARTMENT OF CORRECTIONS 1977 YEAR END RESIDENT POPULATION OFFENSES IN ORDER OF FREQUENCY

Compiled Law No.	Offense	Population
Total		13,824
750.529	Robbery, Armed	2,158
750.110	Break & Entering	1,279
750,317	Murder, Second Degree	983
750.89	Assault to Rob Armed	929
750.360	Larceny From a Building	560
335.02	Narcotic Drug, Unlawful Sale, Distr., Mfg.	551
750,316	Murder First Degree	550
750.110	Breaking & Entering Occupied Dwelling	520
750.530	Robbery, Unarmed	514
750.321	Manslaughter	484
750.193	Escape from Prison	386
750.535	Receiving Stolen Property	379
750,227	Carrying Concealed Weapons	374
750.82	Felonious Assault	- 286
750,357	Larceny From a Person	283
750.84	Assault Less Than Murder	247
750.520	Rape	247
750.249	Uttering and Publishing	242
750,520B	Criminal Sexual Conduct — 1st Degree	237
335.03	Narcotic Drugs, Possession	204
750.83	Assault With Intent to Commit Murder	203
750.356A	Larceny From a Motor Vehicle or Trailer	189
750.520C	Criminal Sexual Conduct — 2nd Degree	167
750.111	Entering Without Breaking	144
335.19	Non-narcotic Drug, Unlawful Sale, Mfg, Distr.	137
750.520D	Criminal Sexual Conduct — 3rd Degree	128
750.413	Unlawfully Driving Away Auto	113
750.356	Larceny Over \$100	96
distance and the second	Mariuana — Unlawful Sale, Distr.	96
335.06	Assault to Commit Rape, Sodomy or Gross Indency	86
750.85		76
750,349	Kidnapping	62
750.248	Forgery of Records	62
750.520G	Assault With Intent to Commit Criminal Sexual Conduct	59
750.218	False Pretense to Defraud	59 54
750.336	Indecent Liberties With Child	A company of the improvement and are in the company
750.157A	Conspiracy	49
750,88	Assault to Rob, Unarmed	48
335.20	Non-narcotic Drug, Possession	44
750.414	UDAA Without Intent to Steal	39
769.12	Habitual Criminal — Fourth Felony	37
750.72	Burning a Dwelling House	34
750.531	Bank, Safe or Vault Robbery	32
750,73	Rurning Other Real Property	28
750.131A	Checks Without Account or Sufficient Funds	25
750.227B	Possession of Firearm to Commit a Felony	25
750.213	Extortion	23
75.520E	Criminal Sexual Conduct — 4th Degree	21
769,11	Habitual Criminal — 3rd Felony	20
800.283	Weapons — Prohibit Furnish in Prison	17
750.157Q	Sale or Use of Credit Cards	16
750.158	Sodomy	15
769.10	Habitual Criminal — 2nd Felony	13
750.338	Gross Indecency Between Males	12
750.362	Larceny by Conversion Over \$100	12
of a production that we are a supplied to the contract of the	Careless Use of Fireams	12
752,861		12
750.77	Prepare to Burn Property Over \$50	
335.10	Hallucinations, Unlawful Sale, Dist, Mfg.	11.
750.136	Cruelty to Children	11

Compiled Law No.	Offense	Population
750.199A	Absconding or Forfeiting Bond	10
750.377A	Malicious Destruction of Property Over \$100	10
750.74	Burning of Personal Property	10
750.479	Resisting or Obstructing Officer	10
750.174	Attempt to Embezzle, Agent Service Employee Over \$100	9
752.811	Enter Vending Machine	talaa sittaa ahaa ka Mada ka M 9
750.324	Megligent Homicide	
257,625	Drunk Driving — 3rd Offense	انتیامه انسخه و ۱۳۵۰ میلاند به این به این در در است. در
750.116	Possession of Burglars Tools	8
750.422	Perjury	8
800.285	Transporting Drugs into Prison	age descriptions of the process of the second of the secon
750.505	Common-law Offense — No Express Penalty	
750.157P		
335.152	Narcotics, Sale of	Thursday of the second second
750.457	Accept Earnings of Prostitute	**************************************
750.197C	Jail Break Armed	
750.380	Malicious Destruction of House, Barn or Other Building	
750.91	Attempt to Commit Murder	- 1
257.254	Possession of Stolen Auto	· · · · · · · · · · · · · · · · · · ·
manufacture and the second of		and the second s
335.153 750.87	Narcotics, Unlawful Possession	3 3
and an artist of the control of the	Assault to Commit a Felony	
257.617	Leaving Scene of Personal Injury Accident	an an an anni an an an an an an a B
750.338B	Attempted Gross Indecency Between Male and Female	3
750.363	Larceny by False Personation	3
750.377	h alicious Destruction of Animals	3
752.191	Felonious Driving	
750.207	Use Explosive With Intent to Destroy or Injure	<u>2</u>
750.455	Pandering	2
750.136A	Torture by Parent or Guardian	2
750.86	Assault With Intent to Maim	2
335.14	Marijuana, Distribution to Minors	
750.253	Uttering Counterfeit Notes	2
400.60	Relief, Fraudulent Device to Obtain	
750.157R	Forge, Alter or Counterfeit Credit Cards	2
750.357A	Larceny of Livestock	2
767.61A	Offense by Sexually Delinquent	<u> </u>
750.112	Burglary With Explosives	1
750.206	Place Explosives With Intent to Damage	1
750.205	Place Explosive By Property With Intent to Discharge	1
750.423	Perjury, Willfully Swear Falsely	1
750.333	Incest	1
750.252	Possess Counterfeit Notes With Intent to Utter	1
759.210	Possession of a Bomb	1
750.224	Manufacture or Possession of Illegal Weapons	1
750,226	Carrying Concealed Weapon With Unlawful Intent	1
335.21	Attempted Violation of Drug Law	1
750.149	Compound Felony	
750.165	Refuse to Support Wife or Children	1
750.383A	Malicious Destruction of Telephone	1
750.335A	Indecent Exposure by Sexually delinquent	

# C-2 CRIMES FOR WHICH FEMALE FELONS ARE SERVING A SENTENCE DECEMBER 31, 1977

Compiled Law No.	Offense	Population
Total		538
750.360	Larceny From a Building	99
750.529	Robbery, Armed	62
750.317	Murder, Second Degree	51
750.249	Uttering and Publishing	47
750.321	Manslaughter	41
335,02	Narcotic Drugs, Unlawful Sale, Manufacture, Distribution	35
750.89	Assault to Rob, Armed	18
750.316	Murder, First Degree	16
335.03	Narcotic Drugs, Possession Of	15
750,110	Breaking and Entering	13
750.84	Assault Less Than Murder	12
750.248	Forgery of Records	11
335.19	Non Narcotic Drugs, Unlawful Sale, Manufacture, Distribution	11
750.193	Escape From Prison	9
750.357	Larceny From a Person	9
750.356	Larceny Over \$100	9
750.535	Receiving Stolen Property	8
750.227	Carrying Concealed Weapon	8
750.530	Robbery, Unarmed	7
335.06	Marijuana, Unlawful Sale, Distribution	7
750.82	Felonious Assault	6
750.218	False Pretense to Defraud	6
750.131A	Checks Without Sufficient Funds or Account	5
750.157Q	Sale or Use of Credit Cards	4
750.72	Burning a Dwelling House	3
750,83	Assault With Intent to Commit Murder	2
769.10	Habitual Criminal Second Felony	2
750.349	Kidnapping	2
750.520C	Criminal Sexual Conduct, Second Degree	2
752,861	Careless Use of Firearm	2
750.174	Attempted Embezzlement Agency Employee Over \$100	2
335.21	Attempted Violation of Drug Law	ī
750.413	Unlawfully Driving Away Auto	1
750.422	Perjury	1
750.157A	Conspiracy	1
750.157R	Forge or Alter Credit Cards	1
750.338A	Gross Indecency	1
750.414	UDAA Without Intent to Steal	1
750.199A	Absconding or Forfeiting Bond	1
750.377A	Malicious Destruction of Property Over \$100	1
750.73	Burning Other Real Property	1
750.213	Extortion	
750.74	Burning of Personal Property	1
257,625	Drunk Driving 3rd Offense	1
400.60	Fradulent Device to Obtain Relief	1

C-3

POPULATION AND MOVEMENT	TOTAL INMATES	TOTAL MALES	R&GC	SPSM	IONIA REF.	MTU	MARQ.	МІРС	MUSK	CASS LAKE	CAMPS	RIVER- SIDE	HURON VALLEY	CORR.C MALES	CORR.C FEMALE	RES. HM.M	RES. HM.F
Beginning Population	12,369	11,971	472	5,199	1,488	804	882	87	589	285	1,428		347	444	42	293	9
New Commitments	3,862	3,618	3,563		_	_	55				_		244				
Tech Viol. of Prob.	438	404	403				1		-				34				
Probationers W/New Sent.	1,072	1,019	1,018				1						53				
Parole Viol. W/New Sent.	578	565	555	_			10						13		***************************************		
Escape W/New Sent.	106	94	93				1					_	12		and the contract of the contra	-	_
Add Sentence Imposed	1,015	963	787	125	36		15						52	_			<del></del>
Sub Totals	7,071	6,663	6,419	125	36	-	83						408		_		
Other Movement In		Constant Augustin Co. 1880.			anterior construent and a series												7 8 3 4 6
Ret'd. From M.H.H.	15	15	_	15		-											
Tech. Parole Viol. Ret'd.	545	526	516			<u> </u>	10			_		-	19	_			
Ret'd. By Court Order	1,906	1,750	247	814	184	85	36	6	108	48	128	58	156	22		14	
Ret'd. From Temp. Rel.	731	714	75	338	76	36	31	1	53	_	25	79	17			_	_
Escapee Ret'd.	715	607	210	252	40	7	9	-0	6	6	1	2	105	52	1	22	2
Ret'd. Par. Fur. Viol.						_					-			-	Printender, Anti-September secure		
Ret'd. Limited Furlough	3,725	3,433	_	749	190	73	49		248	308	1,816		292			-	-
Ret'd. Parole Furlough	8		-	3	1		1					1	2			The same and the same of the same of the same of	
Interfacility Transfers	18,531	18,219	1,010	4,591	1,527	1,301	892	236	708	641	3,338	1,251	31	1,739	204	985	77
Adjustment	4												4	<u> </u>			
Total Movement In	33,251	31,933	8,477	6,887	2,054	1,502	1,111	243	1.123	1.003	5,308	1,391	1.034	1.813	205	1,021	79
Paroles				- n - 1 -													
Paroled	4,184	3,998	3	715	407	155	132	2	61	77	1,021	118	90	773	73	534	23
Reparoled On Same Term	133	131	١,	107		-	5		5			14	2		_		
Paroled In Custody	70	68		50	8	4			5		1	-	2				Tenni a tenta de la constitución
Reinstated On Parole	43	40		<b>J</b> 25		2	1			1	3	1	3				
Sub Totals	4,430	4,237	10	897	415	161	138	2	71	78	1,025	133	97	773	73	534	23
Other Movement Out						1100	a .										
Disch. On Max. W/Parole	96	96	3	82			_					11					
Disch. On Max. W/O Parole	294	285	5	158	44	4	9	_	2	2	43	16	7	2	2	_	
Death In Institution	14	14	3	5	1	_	1			1	_	2		2			
Rel. By Court Order	3,009	2,789	487	1,237	320	120	57	8	148	55	155	72	212	79	6	51	2
Rel. To M.H.H.	25	25		25	==	-				-							
Limited Furlough	3,736	3,439		750	191	74	51		247	304	1,822	_	297				-
Parole Furlough	9	7		3	1	1	1		_			1	2				
Temporary Release	760	744	79	359	77	38	31	1	51		27	81	16				_
Escape Med/Close/Max	20	7		1		4						2	13				
Escape — Walkaways	871	755		203	40	5	8		7	57	83		70	252	41	100	5
Interfacility Transfers	18,531	18,219	7,867	2,833	956	1,060	792	234	555	484	2,020	517	234	596	64	305	14
Adjustment	1	1		1							<del>-</del>		<del>-</del>	<u> </u>			
Total Movement Out	31,796	30,618	8,454	6,554	2,045	1,467	1,088	245	1,081	980	5,175	835	948	1,704	186	990	44
End Of Year Population	13,824	13,286	495	5,532	1,497	839	905	85	631	308	1,561	556	433	553	61	324	44
			L					·	L		l						

# C-4 MICHIGAN DEPARTMENT OF CORRECTIONS POPULATION BY FACILITY, SEX AND YEAR (1968-1977)

DATE	GRAND TOTAL	TOTAL MALES	R & GC	SPSM	IONIA REF,	TRAIN, UNIT	MAR- QUETTE	MIPC	MUS- KEGON	CASS LAKE	CAMP PROG.	DHC	CORR.C	RES.H.	FEMALE		CORR.C.	RES.H.
1988	7,743	7,548	538	3,770	1,071	462	653	—	_	227	796	20	11		195	188	7	<del></del>
1969	8,409	8,189	617	4,082	1,180	475	771		_	205	780	28	51	_	220	218	2	-
1970	9,079	8,870	806	4,139	1,230	604	724	-	-	256	1,055	6	50		209	202.	. 7	_
1971	9,547	9,291	784	4,238	1,263	717	776	_	_	260	1,097	40	116	_	256	244	12	
1972	8,471	8,259	656	3,806	1,068	674	728			209	969	28	121		212	172	40	
1973	7,874	7,683	637	3,642	782	658	725	25	-	192	809	2	180	31	191	163	26	2
1974	0,630	8,410	461	3,855	900	693	728	44	206	262	969	_	222	70	220	202	17	1
1975	10,773	10,468	509	4,844	1,303	704	798	68	227	264	1,249	_	409	93	305	248	52	5
1976	12,369	11,971	472	5,199	1,488	804	882	87	589	285	1,428		444	203	398	347	42	9
1977	13,824	13,286	495	5,532	1,497	839	905	85	631	308	1,561		553	324	538	433	61	44

C-4 represents the population growth of prisons by facility, sex and year.

# C-5 CRITICAL INCIDENTS IN MICHIGAN PRISONS DURING 1977

INCIDENT	TOTAL	SPSM	МВР	MR	MTU	MUSK	RGC	CAMPS	CASS LAKE	MIPC	RIVER- SIDE	TOTAL MENS	WOMEN'S PRISON
Incidents Filed	1,257	282	108	279	196	42	41	44	4	27	101	1,124	133
Homicide	2	2						1				2	
Staff								1	1				Ref. To Table 1
Resident	2	2			]	, ,		]			1	2	****
Sulcide	145	29	24	38	11		7			4	18	131	14
Death	6	3	1	1						1		6	
Attempt	139	26	23	37	11		7	1		3	18	125	14
Assaults	524	95	50	154	90	18	19	18	3	12	47	506	18
Resistance	184	44	14	60	19	5	9	5	1	6	9	172	12
Staff/Victim	170	40	13	59	19	5	3	5	1	5	8	158	12
Res. Victim	14 19	4	ĺ	ì			6			1	1	14	l
Weapon		4	1	5	1		1	1		1	4	18	1
Serious Injury	8	3	1	3							1	8	The same of the same
Non-Resistance	340	51	36	94	71	13	10	13	2	6	38	334	6
StaffVictim	11	. 1	5	1	1			1		The second second		9	2
Res. Victim	329	50	31	93	70	13	10	12	2	6	38	325	4
Weapon	122	23	11	33	21	9	4	5		2	13	121	1
Serious Injury Smuggling	80	21	13	9	15	5		2	1	1	11	78	2
Staff	96	37	1	8	30	5	1	7			1	90	6
Druge	4 2	4 2							No. 1889 1 #0000			4	
Weapons	, ž	1				er lass were ton		المعتبير بتبتسير	re la managana		The state of the state of the state of	2	
Alcohol	1											1	
Money	and the second	mark as a contract			/m ************************************	Same and the same				and the same			Accessed the appropriate and a consequence
Other	1	1			4 (0.00)			eterogen and a second		1.00 page			
Resident	59	13	1	6	25						- 1. Annes	1 53	
Drugs	28	13	1	5	25 8	3	11	3 2			1	25 25	6
Weapons	21	4		1	14	1	1		ستجرب أسلامه	التربية فتأثيم		25	3
Alcohol	2			and in the party				2	a territoria			21	
Money	3			le management describes and	Lawrence of	1	Transmission of the Control of the C	2		المراجشة سنجت		3	
Other	ņ	1	recognition and the		4						a	6	3
Visitor	33	20	the case of cases of the	2	5	2		4	mittendeser in the second or	to make the second	t	33	
Drugs	29	18	angen i an en en en en		5	2		4			<u> </u>	29	ļ
Weapons	1	1							-1			1	ļ
Alcohol	2		the plant of the control of	1		artir i de de la després apparent l'antire que		1			person orange.	2	
Money	3	3		·								3	
Other	3	2		***************************************	- 22			1				3	
5.0.2		-1			لين سيما					1. 1. 1.			

Chart C-5, Continued on next page

Chart C-5, Continued

INCIDENT	TOTAL	SPSM	мвр	MR	หาบ	MUSK	RGC	CAMPS	CASS LAKE	мірс	RIVER- SIDE	TOTAL MENS	WOMEN'S PRISON
Riot/Mutiny/Strike	5	1		2		14		1				4	1
Insubordination	143	45	6	40	18	2	6	3		2	17	139	4
Theft	11		mid-approximation		3	and decorate and		1			2	Ğ	5
Extortion	13	4		1	5	1	1		1			13	
Substance Abuse	30	2	3	4	3	6		5		1	2	26	4
Fire/Accident	81	19	17	11	13	3		4			3	70	11
Staff Injury	1						``````````````````````````````````````	1				1	
Resident Injury	38	13	7	1	11	2		2				36	2
Firearm/Mace Disch.	46	10	3	13	3	3				3	2	46	- Constant of the Constant of
Death	5	2	1				1			1	and the second of the second	5	
Escape From Secure Institution	60				6						1	7	53
Other Visitor	22	14		1	4							19	3
Other	74	13	3	7	10	7	3	5		4	8	60	14

C-5 contains data relating to critical incidents that have occurred in the prisons. Under the assault heading a resistance related assault is one which occurs in the course of attempting to restrain or to move a prisoner from one location to another. A non-resistance related assault is one initiated by a prisoner at any other time.

# C-6 RACIAL COMPOSITION June 30, 1978

LOCATION	TOTAL	WHITE	BLACK	SPANISH/ AMERICAN	INDIAN	ORIENTAL	OTHER	NO INFORMATION
Cassidy Lake Technical School	284	106	159	1	1			17
Huron Valley Women's Facility	443	97	225	6	2	1	no mani suambo in salaman	112
Female Corrections Center	88	12	70	1		1		4
Mental Health	17	7	9	1				To many company and Anabara second Phonosoft Control C
Michigan Reformatory	1,499	491	944	32	6		1	25
Michigan Training Unit	852	413	402	16	6	1	Marine Co.	14
Riversity Correctional Facility	644	324	297	12	4	7 1	1	5
Marquette Branch Prison	928	392	504	17	4		1	10
Michigan Intensive Program Center	79	28	50		AND ASSESSMENT OF THE PARTY OF		1	produced to the second
Kinross Correctional Facility	493	207	266	9	2			9
State Prison of Southern Michigan	5,474	1,866	3,384	112	22	1	13	76
Muskegon Correctional Facility	627	249	340	17	2		2	17
Reception and Guidance Center	484	121	97	3	1	1	and the contract of the contract of	261
Upper Camps	134	37	89	8		1	The second secon	and the particular and the parti
Lower Camps	1,423	474	869	32	6	2	1	39
Men's Corrections Centers	698	272	414	8	1		1	2
Parolees	5,672	2,523	2,968	105	27	1	17	31
Total	19,839	7,639	11,087	380	84	9	38	622
		38.5%	56%	2%	.3%	and decimal adjustments, in a decimal to the contract of the decimal d	.2%	3%

C-6 shows the racial composition of the institutions.

# C-7 PRISONERS ENROLLED IN ACADEMIC AND VOCATIONAL COURSES IN 1977

	SPSM	MAR- QUETTE	REFOR- MATORY	MTU	CLTS	MCF	CAMPS	HURON VALLEY	мірс	RCF	TOTAL
Full Time Academic	363	25	<b>72</b> °	273	119	<u></u>	83	22	52	17	1,026
Part Time Academic	313	70	272	6	7	334	581	69		73	1,725
Full Time Vocational	81	11	36	100	19	115		0		-	362
Part Time Vocational	97	28	40	30	5	_	_	22			222
Acad/Voc.	118	- 1	106	∍ 82	75	_		36	-		417
On the Job Training	99		13	68	0	_		27	-		207
Total Head Count	1,071	134	539	559	225	449	664	176	52	90	3,959
Full-Time Equated Students on 12/31/77	797	101	433	505	219	256	366	159	52	53	2,941
Title I	<u>.</u>	· —	51	118	51		35	14		9	278
College Academic	903	68	206	82	9	110	151	31	_		1,560
College Vocational	97	25	8		1,75 T	-	175			-	305
Total College	1,000	93	214	82	9	110	326	31			1,865
TOTAL ALL CATEGORIES	2,071	227	753	641	234	559	990	207	52	90	5,824

C-7 is a breakdown of the number of prisoners enrolled in academic or vocational programs in 1977.

# **Prisons**



### RECEPTION AND GUIDANCE CENTER

Superintendent John Prelesnik
4000 Cooper Street
Jackson, Michigan 49201
(517) 782-0301
Opened: 1956
Capacity: December, 1977: 477
Population: December, 1977: 476
All male commitments from the courts
are processed through this institution.
Operating budget 1977-1978: \$1.3 million
Per capita costs prisoner care and custody 1976-1977:

figure of \$14.45.

Warden Charles E. Anderson

## STATE PRISON OF SOUTHERN MICHIGAN

Included in State Prison of Southern Michigan

4000 Cooper Street
Jackson, Michigan 49201
(517) 782-0301
Opened: 1839, New prison: 1926
Capacity: December, 1977: 4.531
Population: December, 1977: 5,500
Age limits: 21 and up
Close security
Operating budget 1977-1978: \$27 million
Per capita costs prisoner care and
custody 1976-1977: \$14.45

## MICHIGAN REFORMATORY

Warden Dale E. Foltz

Ionia, Michigan 48846
(616) 527-2500
Opened: 1877
Capacity: December, 1977: 1,182
Population: December, 1977: 1,513
Age limits: under 21
Close security
Operating budget 1977-1978: \$9.9 million
Per capita costs prisoner care
and custody 1976-1977: \$18.58

## CASSIDY LAKE TECHNICAL SCHOOL

Superintendent Joseph Weinberg
RFD No. 1, Waterloo Road
Chelsea, Michigan 48118
(313) 475-3871
Opened: 1944
Capacity: December, 1977: 259
Population: December, 1977: 309
Age limits: under 21
Minimum security cottages
Operating budget 1977-1978: \$1.8 million
Per capita costs prisoner care
and custody 1976-1977: \$14.54

### CORRECTIONS CAMPS

Superintendent John Mills
6000 Maute Road
Grass Lake, Michigan 49240
(313) 475-1358
12 Camps throughout Michigan
Capacity: December, 1977: 1,149
Population: December, 1977: 1,561
Age limits: 17 and up
Minimum security
Operating budget 1977-1978: \$6.2 million
Per capita costs prisoner care
and custody 1976-1977: \$10.95

### HURON VALLEY WOMEN'S FACILITY

Superintendent Gloria Richardson
3511 Bemis Road
Ypsilanti, Michigan 48197
(313) 434-6300
Opened: August, 1977
Capacity: December, 1977: 369
Population: December, 1977: 446
(44 women housed in county jails as of December, 1977)
Houses all women felons
Age limits: 17 and up
Operating budget 1977-1978: \$3.6 million
Per capita costs prisoner care
and custody 1976-1977: \$25.07

# RIVERSIDE CORRECTIONAL FACILITY

Superintendent William Abshire
777 Riverside Drive
Ionia, Michigan 48846
(616) 527-0110
Opened: January, 1977
(Acquired from Department of Mental Health)
Capacity: December, 1977: 272
Population: December, 1977: 567
Age limits: 17 and up
Close security
Operating budget 1977-1978: \$5.2 million
Per capita costs prisoner care
and custody 1976-1977: \$46.89
(Includes start up costs of \$29.08 for May, 1977).

## MUSKEGON CORRECTIONAL FACILITY

Superintendent H. Gary Wells 2400 South Sheridan Muskegon, Michigan 49442 (616) 773-3201

Opened: 1974 Capacity: December, 1977: 589 Population: December, 1977: 633

Age limits: 21 to 29 Medium security

Operating budget 1977-1978: \$4.7 million

Per capita costs prisoner care and custody 1976-1977: \$17.94

### MICHIGAN TRAINING UNIT

Superintendent Richard Handlon P.O. Box 492 Ionia, Michigan 48846 (616) 527-3100 Opened: 1958

Capacity: December, 1977: 724 Population: December, 1977: 834

Age limits: Under 21 Medium security

Operating budget 1977-1978: \$4.9 million

Per capita costs prisoner care and custody 1976-1977: \$15.44

### MICHIGAN INTENSIVE PROGRAM CENTER

Superintendent Jack Bergman Michigan Intensive Program Center Marquette, Michigan 49855 (906) 226-6531

Opened: 1973

Capacity: December, 1977: 85 Population: December, 1977: 84

Age limits: 17 and up

Maximum security for select male offenders Operating budget 1977-1978: \$ = Included in budget of Marquette Branch Prison

Per capita costs prisoner care and custody 1976-1977: \$24.27

# STATE HOUSE OF CORRECTION AND BRANCH PRISON

Warden Theodore Koehler Marquette Branch Prison Marquette, Michigan 49855 (901) 226-6531

Opened: 1899

Capacity: December, 1977: 842 Population: December, 1977: 914

Age limits: 21 and up Maximum security

Operating budget 1977-1978: \$8.7 million

Per capita costs prisoner care and custody 1976-1977: \$24.27

# KINROSS CORRECTIONAL FACILITY

Superintendent Barry Mintzes, Ph.D. Kincheloe Air Force Base, Michigan 49788 (906) 495-2282

Opened: January 16, 1978 Capacity: February, 1978: 456

Population: February 18, 1978: 222

Age limits: 21 and up Medium security

Operating budget 1978-1979: \$6,035,200

Per capita costs prisoner care

and custody 1978-79: Not determined at

time of writing

## MICHIGAN DUNES CORRECTIONAL FACILITY

Superintendent Robert Redman Michigan Dunes Correctional Facility Route #1

6605 West 138th Avenue Holland, Michigan 49423 Opened: July 17, 1978

Capacity: 400

Population: July, 1978: 40 Age limits: Under 21 Medium security for men

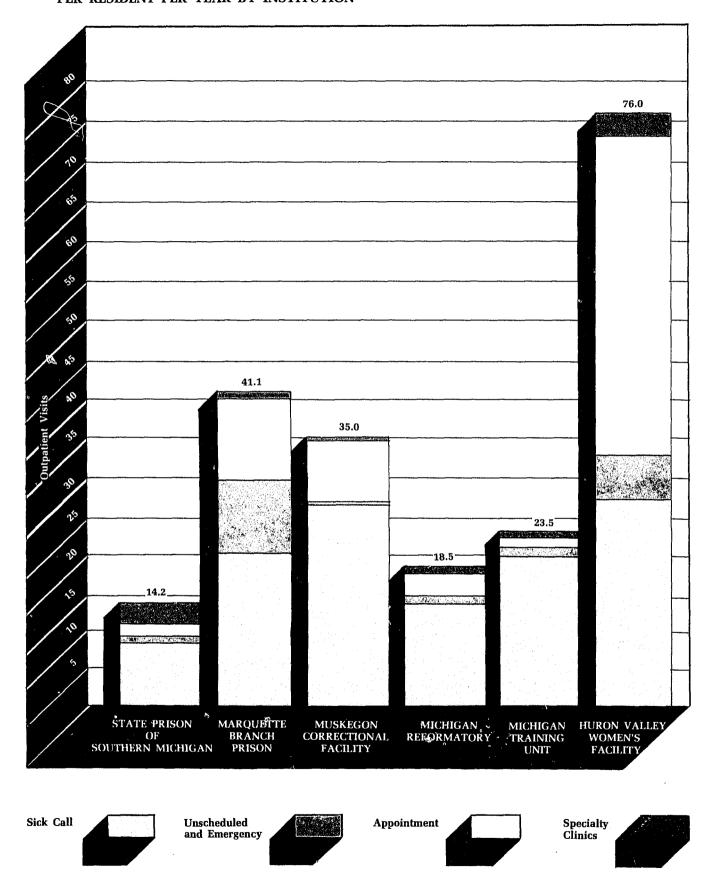
Operating budget: \$4 million (proposed 78-79)

Per capita costs prisoners care and custody: Not yet known

# Health Care

The following chart and table describe use of medical and dental services by prisoners during 1977.

# E-1 AVERAGE NUMBER OF OUTPATIENT VISITS PER RESIDENT PER YEAR BY INSTITUTION



This chart represents the average number of times each prisoner used the health care facilities at their institution. Some of the variation can be ascribed to differences in age, sex and security levels.

# E-2 HEALTH CARE SUMMARY

	State Prison of Southern Michigan	Marquette (Includes MIPC)	Muskegon Correctional Facility	Michigan Reforma- tory	M.T.U. Michigan Training Unit	Riverside <sup>,</sup> Correctional Facility	H.V.W.F.	Total
ON-SITE								
No. of Outpatient Visits	82,296	40,900	21,589	27,375	19,632	6,570	31,849	230,21
No. of Inpatient Admissions	1,574	151	339	484	2	2	3	2,54
Average Length of Stay (in days)	8.7	10.2	23.0	7.2	2	2	3	9.
Number of Dental Visits	8,533	4,590	3,819	3,918	4,363	2,927	2,363	30,51
OFF-STTE								
No. of Outpatient Visits	1,893	173	310	534	371	255	1,025	4,56
No. of Inpatient Admissions	400	25	48	91	62	46	106	77
Average Length of Stay (in days)	9.7	6.2	11.8	7.9	11.4	11.9	6.2	9
		the control of the second of the second						
, and the second se			· a					

This summary shows the total number of patients served during 1977. The chart gives the total number of in-patients (medical, psychiatric), and the number of out-patients (medical, psychiatric and dental).

# Paroles and Continuances

The paroles and continuances table is a summary of the actions by the Parole Board during 1977. The chart shows the type of hearing held, the number of paroles granted by type, and the number of residents continued.

# PAROLES AND CONTINUANCES January 1, 1977 to December 31, 1977

CASES    Total Dispositions		
First Hearing         31/3         227         433         727           Previously Continued         363         —         101         204         305           Total First Offenders         3530         227         637         27/32           % of First Offenders         100%         6.4%         52.9%         18.0%         77.3%           REPEAT OFFENDERS           First Hearing         1827         76         767         319         1162           Previously Continued         2074         —         144         205         100           Total Repeat Offenders         2074         76         838         463         1387           % of Repeat Offenders         100/3         3.7%         22,3%         32,3%           TECHNICAL PAROLE VIOLATORS         663         —         3         273         276           % of Total Parole Violators         100/3         .5%         312/3         .5%         312/3	Total Continued	
Previously Continued         363         —         101         204         305           Total First Offenders         \$530         227         637         2787           % of First Offenders         100%         6.4%         52.9%         18.0%         77.3%           REPEAT OFFENDERS           First Hearing         1827         76         767         319         1162           Previously Continued         2.0%         —         144         245           Total Repeat Offenders         2074         76         838         463         1387           % of Repeat Offenders         100%         3.7%         22.3%         C8.5%           TECHNICAL PAROLE VIOLATORS         663         —         3         273         276           % of Total Parole Violators         100%         .5%         .5%         .123%		
Total First Offenders	746	
### REPEAT OFFENDERS   First Hearing	58	
REPEAT OFFENDERS  First Hearing 1827 76 767 319 1162  Previously Continued 2074 76 838 463 1387  Total Repeat Offenders 2074 76 838 463 22.3%  Technical Parole Violators 663 — 3 273 276  Technical Parole Violators 100%  Technical Parole Violators 100%  Technical Parole Violators 100%	804	
REPEAT OFFENDERS	22.7%	
Previously Continued		
Total Repeat Offenders 2074 76 838 463 1387 % of Repeat Offenders 100% 3.7% 22.3% CBK 50 100%  TECHNICAL PAROLE VIOLATORS 663 — 3 273 276 % of Total Parole Violators 100% 5.5% CB2 50 100%	665	
TECHNICAL PAROLE VIOLATORS 663 - 3 273 276  70 of Total Parole Violators 100-2 5%	32	
TECHNICAL PAROLE VIOLATORS 663 - 3 273 276 % of Total Parole Violators 100% 5 .5% (512)	697	
TECHNICAL PAROLE VIOLATORS 663 - 3 273 276  **Total Parole Violators 10.0%**  **Total Parole Violators 10.0%	33,6%	
VIOLATORS         663         —         3         273         276           % of Total Parole Violators         100%         .5%         452%	<u> </u>	
	387	
	58.4%	
TOTAL PAROLED AND		
	1000	
CONTINUED         6273         303         2709         1373         4385           % Paroled and Continued         4.8%         21.9%         0.0%	1888 30.1%	
72. Parised and Confinded	J.O. A /U	

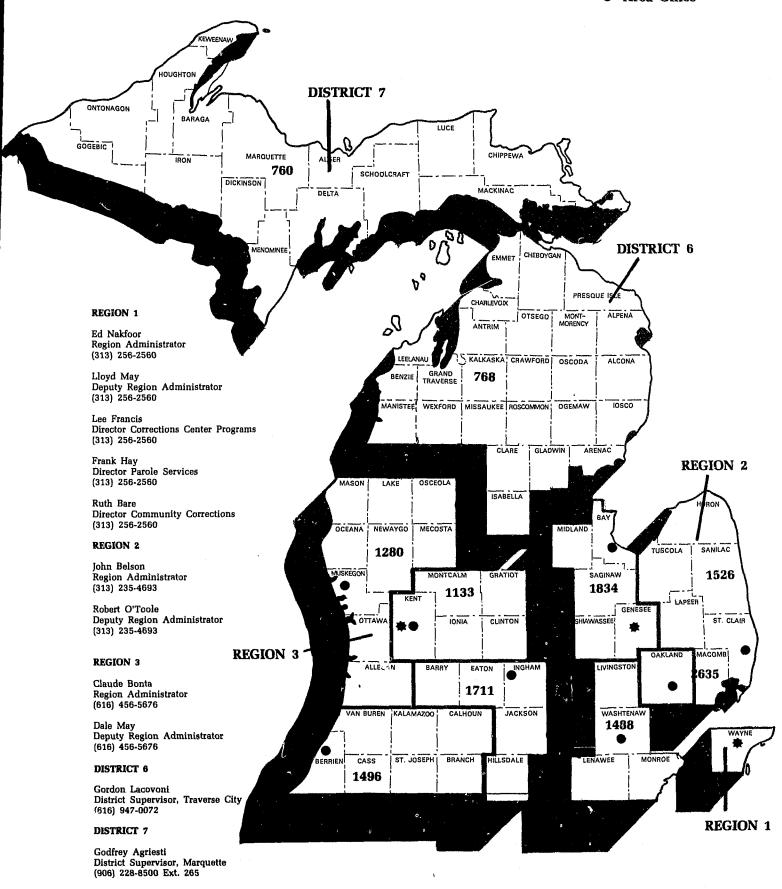
The paroles and continuances table in a summary of the actions by the Parole Board during 1979. The chart shows this type of hearing held, the number of paroles granted by type, and the number of residents continued.

# Field Supervision

All parolees and all felons placed on probation in Michigan are supervised by employees of the Bureau of Field Services. However, in some counties probation officers are employees of the county.

Regional Office

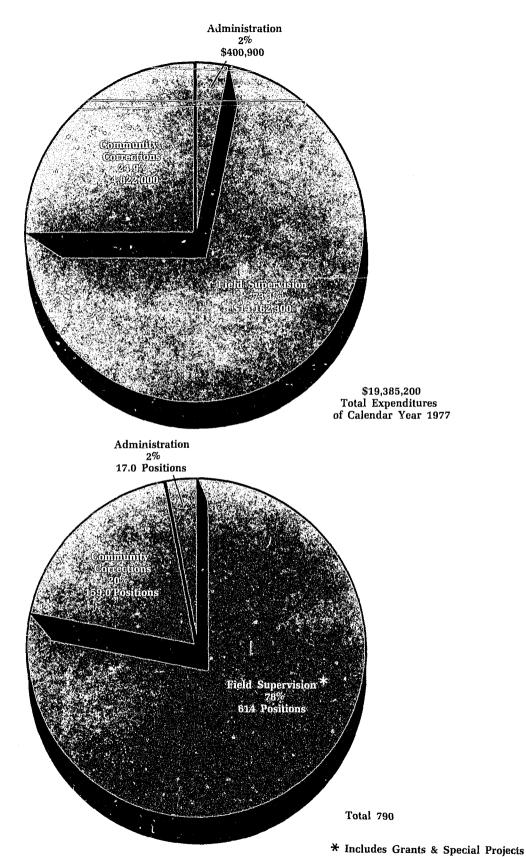
Area Office



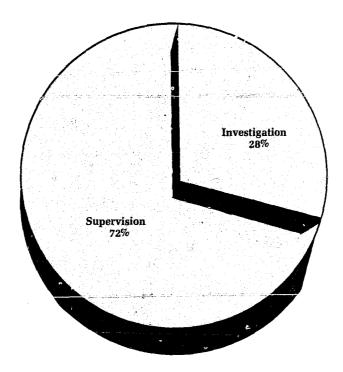


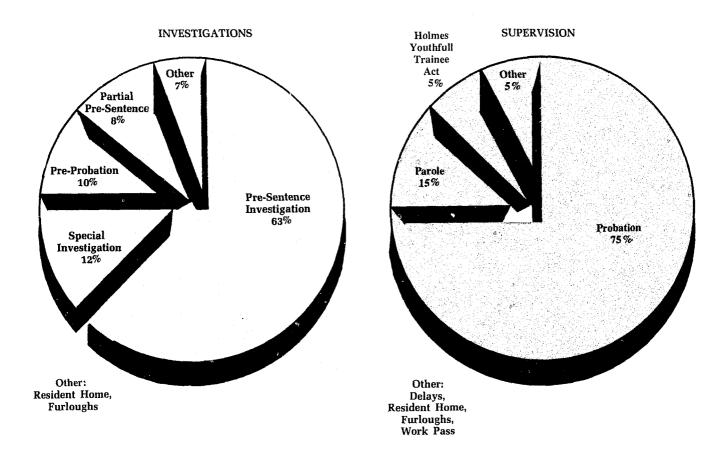
# CONTINUED 10F2

# G-2 BUREAU OF FIELD SERVICES PERSONNEL & FUNDS DISTRIBUTION 1977



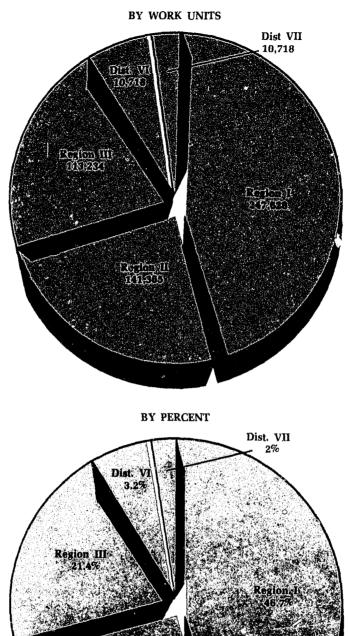
# G-3 FIELD SUPERVISION WORK UNIT DISTRIBUTION (Does not include Community Corrections) 1977





The manner in which the Bureau does its work is illustrated in G-3 and G-4. It can be seen that most of the Bureau's time is spent in supervising parolees and probationers. In the area of supervision, 75 per cent of the time is spent on probationers and 15 per cent on parolees. In the area of investigations, 63 per cent of the Bureau's time goes into pre-sentence investigations.

# G-4 WORK DISTRIBUTION BY REGION & DISTRICTS 1977

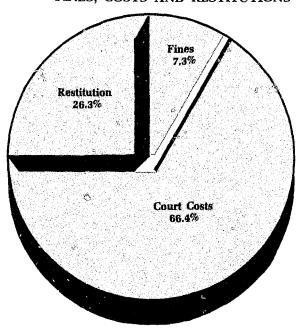



The Bureau measures workloads by assigning unit values to the various tasks. As an example, each completed pre-sentence investigation equals 5 units and each client supervised is counted as one unit.

The pie-graph "Work unit" represents the total amount of parole and probation work units done during 1977 by state and county parole and probation agents.

In most Michigan counties parole and probation agents each have about 75 work units. Several counties have 50 for experimental purposes. G-4 shows the number and per cent of work units by regions and districts.

# G-5 CIRCUIT AND RECORDERS COURT COLLECTIONS FOR FINES, COSTS AND RESTITUTIONS





This Bureau also keeps track of Circuit and Recorder's Court collections of fines, costs and restitution. Such monitary sanctions are commonly part of a sentence. See G-5 for the dollar value and distribution in 1977.

# G-6 BUREAU OF FIELD SERVICES ANNUAL SUMMARY OF PAROLE POPULATION MOVEMENT

	Grand Total	Instate Totals	R	EGION II	S III	DIST	RICTS VII	Paroled In Custody	Paroled Outstate
MONAPAROLESI/A/77		3982	1 (578)			95			200.
PAROLES ADDED			Marie Property of		en Henrich Ch				
Regular Parole  Reparoled on Same Term	-4181 · 132	4088 127	1832) 66	11119. 26	(*993) 33	3.85	34592	967 C 307,947	£16.93
Paroled In Custodys	7.7027	64		20	344	1		29	
Reinstated on Parole	331	307	149	75	73	3	3	4	24
DISCHARGES ADDED	4714	4586	2064	1900	51/1031	003	68	30 31	1910
DISCHARGES  Discharged	40225	1820	***707	<b>7 (19</b> 2)	200	348	100	(0)	102
Early Discharge	105	96	8	31	50	4	2	1	9
Administrative Discharge (A. 1862). Death	49	49	29	$\begin{array}{c} 1.16 \\ 12 \end{array}$	6 31 7				- (2 <i>D</i> )
SID TOKK " " " "	2000	2080	878		<b>9</b> 3777	<b>201</b>	20	:	920
VIOLATORS									ACCRETION NOTICE AND DESCRIPTION
Technical Widtion	429	310. 412	212	65. 86	97	11	4	2	17
Rading Will	700	706	337	228	Commence of Association		<b>38</b> 104	8 7 8	e e e
SUB TOTAL	1538	1507	733	374	347	26	22	5	31
( 17,4 (0) 03 (7/18) 14,940 ( 1/1700); 	501								
TOTAL TERMINATIONS	3726	3567	1611	865	924	66	45	56	159
Granica Ins Transfer Out	1755 1755	1 <b>00</b> 6 1736	563	71(5) 693	326 371	51	30 39	13	+ (10) 19
	- 5100	(93)	303	1030	11122			(9)	200 j
NOTE: Parole Violators With New Sen	and the support of th	e Not Incli	ıded in	Total To	rmina	ions.	the state of the s	The second section of the second second second	And the second s

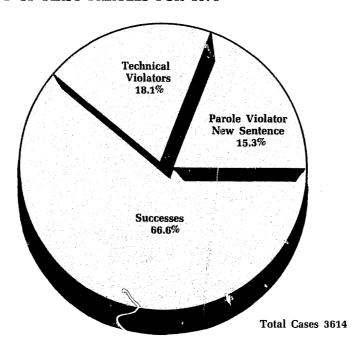
The table represents the parole population movement during 1977. The chart illustrates the number of parolees added and discharged during the year along with the number of parole violators.

G-7 FOLLOW UP STUDY OF FIRST PAROLE FOR 1973 BY OFFENSE GROUPS

				FAILURES	•	BY PE	RCENT TO	TOTAL	
OFFENSE GROUPS	TOTAL CASES	SUCCESSES TOTAL	TOTAL	TECH. VIOLATORS	PVNS	TOTAL SUCCESS	TOTAL FAILURE	TECH. VIOLATOR	PVNS
TOTAL ALL CASES	3000	2402	inere .	657	\$ 555	66.5	888	18.2	153
OFFENSES AGAINST PERSONS	1201	813	388	227	161	67.7	32.3	18.9	13.4
Homicide	M 19186	158	17,3133 etc.	28	32/5 <sub>6</sub>	82.7	*17/3	14.7	246
Rape	37	25	12	10	2	67.6	32.4	27.0	5.4
Abduction-Kidnapping	C 2012 (Q	7	17. A5.40	3		58.3	4117	25.0	16.7
Assault	452	300	152	77	75	66.4	33.6	17.0	16.6
Robbery	## <b>#</b> ###2##	272	\$170\ch	101	V 698	61.5	2438.5A	22,9	156
Offenses Against Children	4	4	DECOMPOSITION OF THE PARTY OF T	er alleg a tree in the entrepe of least to the entre	-	100.0	- area market and a section of the	-	Transaction of
Sex	63	47	2 16h A	8	4848	74.6	* (25X) *	12,7	612.7
PROPERTY OFFENSES	1933	1284	649	341	308	66.4	33.6	17.6	15.9
Arson	34.22TeX	16	+ 15.35	4	2711	76.2	\$423.8%	19.0	4.8
Burglary	671	394	277	134	143	58.7	41.3	20.0	21.3
Larceny	<b>22</b> 86653	612	254	139	24458	71.0	F12910	15.8	¥1311.
Auto Theft	124	89	35	21	14	71.8	28.2	16.9	11.3
Forgery, Uttering & Publishing	20324	136	453674CT	39	- 3/628%	67.0	#33!0g	19.2	13.8
Embezzlement	11	10	1	1	-	90.9	9.1	9.1	-
Fraud	32	24	* C#8/2*	2	00%6n	75.0	3025 <u>10</u> %-	6,3	18.8
Malicious Destruction	5	3	2	1	1	60.0	40.0	20.0	20.0
ALL OTHER OFFENSES	.000	305	JA175348	89	86%	63.5	36157/4	18,5	17.9
Drugs	180	130	50	31	19	72.2	27.8	17.2	10.6
Weapons	6412974	86	24.430	20	W230	66.7	₩339 <del>4</del>	15.5	11768
Prostitution	5	3	2	1	1	60.0	40.0	20.0	20.0
Desertion & Non-Support		1	1000		4	100.0	CAR THE		25 e.
Gambling	•	The action of the second control of the seco	-	Talling the second of the seco	*	Total And Mark The Commission Com	A CENTRAL MARKETINE CO.		-
Interfere W/Legal Processes	<b>32</b> 160%	82	7. 787	37	7141	51.3	48:84	23.1	25.6
	3	2	1	· · · · · · · · · · · · · · · · · · ·	1	66.7	33.3		33.3
Motor Vehicle	10 M2 5	1	34 2013		**********	50.0	3, 50,021		350.0
	TOTAL	CASES 3675	NUMBER	OF DEATH	is on	PAROLI	Ε	61	
	4.0	٠						100	

The table shows the number of persons paroled in each offense category. It shows the success or failure rate and whether the failures were by technical violations or violations with a new sentence.

# G-8 FOLLOW UP STUDY OF FIRST PAROLES FOR 1973



# Community Programs

Community Programs is a unit within the Bureau of Field Services. It is responsible for the operation of the department's community based corrections program. The statistical presentations present the unit's activities during 1977.

# H1 PROGRAM POPULATION MOVEMENT 1976-77

ENDING COUNT	ENDING COUNT		INTAKE		TERMINATIONS					
1976	1977	1976	1977	% CHANGE	1976	1977	% CHANGE			
718	984	2,211	2,581	+16.7%	1,758	2,985	+35.7%			
1					i					

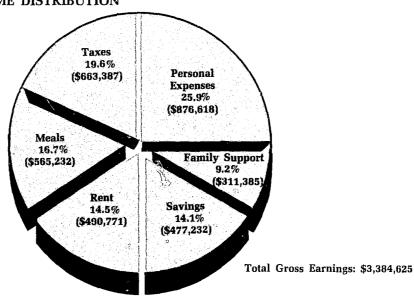
Increases at both ends of the population movement occurred between 1976 and 1977. Intake increased 16.7% while terminations jumped 35.7%. If terminations continue to approach or exceed intake, growth will slow considerably or halt.

# H-2 PROGRAM GROWTH 1976-77

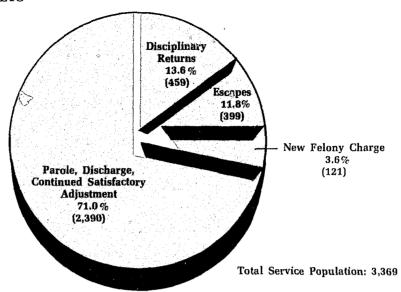
4	SF	ERVICE POP	ULATION	AVERAGE DAILY COUNT			TURNOVER RATE				
	1976	1977	% CHANGE	1976	1977	% CHANGE	1976	1977	% CHANGE		
•.	7.0	3,369	<b>+21</b> .7%	676.0	939.3	+38.9%	4:10	3.59	12.4%*:		
				,							

The two primary growth factors, service population and average daily count, both showed substantial increases from 1976 to 1977. The latter was the most dramatic where there was an increase averaging 263 residents on count each day of the year. Population turnover rates, which in previous years had hovered around 4.0 dropped to about 3.6.

## H-3 1977 RESIDENT INCOME DISTRIBUTION

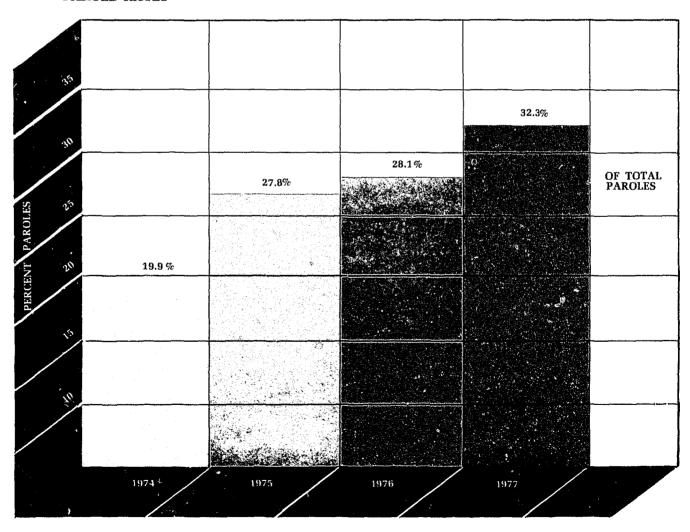


# H-4 1977 PROGRAM RESULTS




Unsuccessful terminations increased from 25.1/ of the 1976 service population to 29.0/ in 1977. All categories of unsuccessful terminations showed some percentage increase.

H-5 PROGRAM PAROLE RATES



Program paroles as a percentage of total paroles has been steadily increasing during the past four years. In 1977 about one-third of all paroles were from a community program. The chart illustrates the growth since 1974.

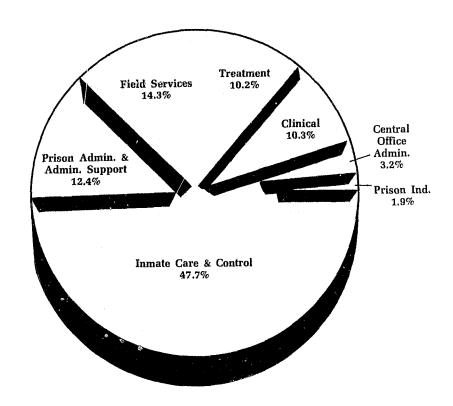


Several population indicators are used to measure program growth. Some are more fundamental and more predictive than others, such as changes in the average daily count. The significant growth between 1974 and 1977 that has occurred in all categories to clearly displayed on the graph.

# Finances

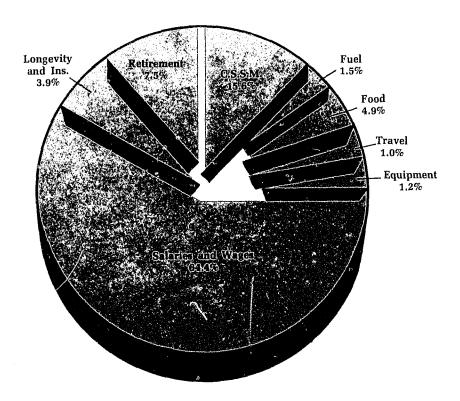
The Bureau of Administrative Services prepares the department's annual budget and monitors all expenditures. The charts show how the 1977-78 budget was spent.

# I-1 MAJOR PROGRAMS AS PERCENT OF ESTIMATED EXPENDITURES 1977-78 OF \$126,000,000 (Excludes Federal Funds)

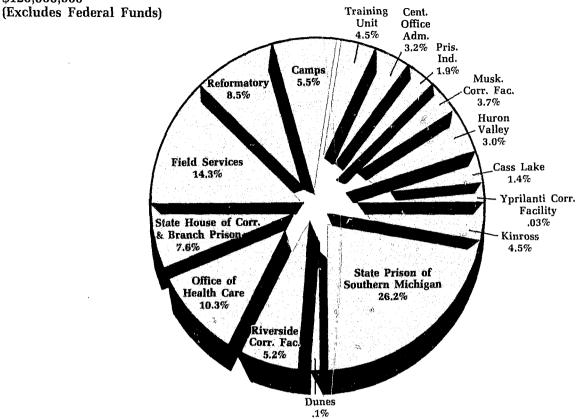


This particular pie chart shows the major programs as a per cent of the estimated expenditures.

# I-2 OBJECTS OF EXPENDITURE AS PERCENT OF ESTIMATED EXPENDITURES OF \$126,000,000



# I-3 ORGANIZATIONAL COMPONENTS AS PERCENT OF ESTIMATED 1977-78 EXPENDITURES OF \$126,000,000



The third pie chart shows the department organizational components as a percentage of expenditures.

# I-4 PER CAPITA COSTS PRISONER CARE AND CUSTODY 1977-78 Fiscal Year

	Corrections Camps	\$11.56
	Cassidy: Lake Technical School	\$17,16,57
	Marquette Branch Prison / MIPC	\$26.44
<b>B</b>	Michigan Training Unit	A \$17/027-29
	Muskegon Correction Facility	\$20.75
	Michigan Reformatory	(200£
	Riverside Correctional Facility	\$27.41
	SalesPrison of Southern Michigan	(90)20
	Huron Valley Women's Facility	\$30.08
	Mhac gʻ&otcallocil Halliy	(FEE)
	* Estimate	

# Personnel

The personnel office hires and trains all new personnel and provides in-service training for other employees. It also conducts the department's affirmative action program. The attached charts represent current and historical data on department employees.

# J-1 EMPLOYEES OF MICHIGAN DEPARTMENT OF CORRECTIONS JUNE 1978

TOTAL	4,764	4,026	553	23	37	8	11	3,754	1,010	32
Field Services	703	591	91	8	9	4		470	237	
Central Office	172	144	23	3	1	1	-	85	87	_
Kinross Correctional Facility	251	137	4	<u> </u>	10			199	52	4
Michigan Dunes Corr. Facility	149	123	18	6	1		1	115	34	3
Riverside Correctional Facility	378	344	28	1	2		3	297	81	4
Womens Division/Huron Valley	178	93	85					34	144	-
Michigan Intensive Program Center	372	363	4	0	3	2		350	22	1
Corrections Camps Marquette Branch Prison and	238	232	6		0		<del></del>	206	32	1
Muskegon Correctional Facility	209	158	49	2	_			161	48	5
Prison Industries	105	96	3			<del></del>		98	7	1
Center	1,301	1,122	164	1	8		6	1,130	171	5
State Prison of Southern Michigan and Reception and Guidance										
Michigan Reformatory	414	372	38	0	3		1	371	43	5
Michigan Training Unit	225	189	33	2	_	1	_	186	35	2
Cassidy Lake Technical School	69	62	7				U 111	52	17	1
LOCATION	TOTAL	WHITE	BLACK	SPANISH AMERICAN	INDIAN	ORIENTAL	OTHER	MEN	WOMEN	EX- OFFENDER

This table shows the racial composition of the employees of the Department. It also includes a breakdown showing the number of women and ex-offenders employed.

		Female	Correction	ns Offic	ers
•	197	<b>72</b>	vs.		Present
٠. ح	3				234
			(as of 8/	78) -	
		<b>%</b> ;	8	2.5	

Combined Minorities and Females at

15 Level and Above

1975 vs. Present

3 Minorities 10 Minorities

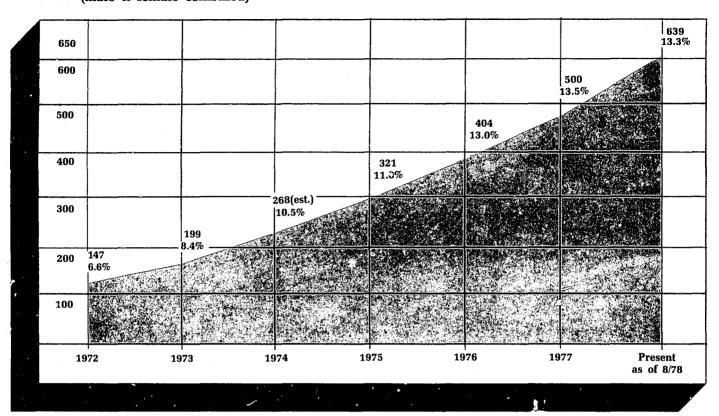
0 Female 2 Female

57 Total Employees at 15 Level and Above (as of 8/78)

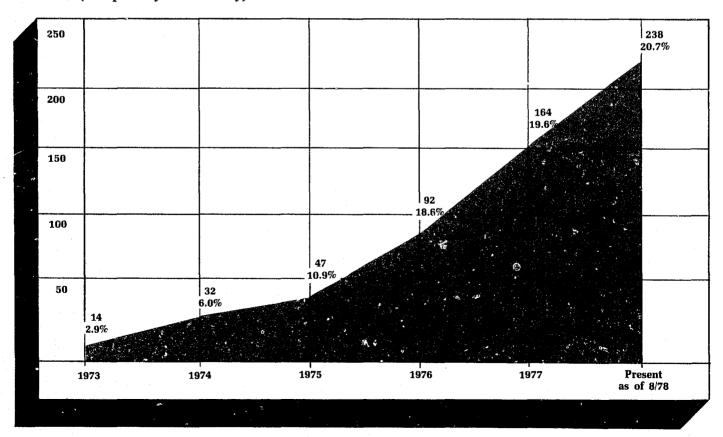
Number of Minorities and Female Officials, Administrators and Professionals Reporting to the Director of Corrections

- 17 Total Reporting to the Director
  - 9 Minorities and Females
    - 4 Female
    - 5 Males
    - 8 White Males (as of 8/78)

J-2a NUMBER & PERCENTAGE OF
MINORITIES FROM 1972 to 1977 (fiscal year)
(male & female combined)



J-2b NUMBER & PERCENTAGE OF OFFICIALS, ADMINISTRATORS AND PROFESSIONALS 1973-1977 (fiscal year) (occupied by female only)





# END