



a Yezza

Cho

Interim Analysis of 200 Evaluations On Criminal Justice

 C_{k}

Sel .

Richard C. Larson, Project Director

Vicki M. Bier Edward H. Kaplan Cheryl Mattingly Timothy J. Eckels Nancy Reichman Leni S. Berliner

Massachusetts Institute of Technology Operations Research Center Cambridge, Massachusetts 02139

May, 1979

Prepared under Grant Number 78NI-AX-0007 from the National Institute of Law Enforcement and Criminal Justice, Law Enforcement Assistance Administration, U.S. Department of Justice. Points of view or opinions stated in this document are those of the authors and do not necessarily represent the official position or policies of the U.S. Department of Justice.

Text typed by Cheri Johnson - Tables and Figures prepared by Dorothy J. Green

TABLE OF CONTENTS

ES AMAN

그는 것 같은 것 같	Page
Introduction	1
Inputs	17
Process	36
Output	60
Conclusions	68
Appendix I - Selected Sample of 200 Evaluation Documents	
Appendix II - Final Phase II Checklist	
Appendix III - Computer Code Lists	
Appendix IV - Computer Printout	

LIST OF TABLES

Table	No.	Page
1	Components Of A Comprehensive Evaluation Of Evaluations	3
2	National Evaluation Project Phase I Studies Examined In This Study	7
3	"Exemplary Projects" Included In This Study	- 8
4	Planning Of The Evaluation	19
5	Planning Of The Evaluation By Agency Category	21 ·
6	Timing Of The Evaluation Effort In Relation To Program Operations	22
7	Research Context	23
8	Goal Specification I	27
9	Goal Specification II	28
10	Consideration Of Target Population I	34
11	Consideration Of Target Population II	35
12	Description Of Program Activities	38
13	Aims Of Research, By Agency	42
14	Aims Of Research, By Subject Category	43
1.5	Focus Of Study	45
16	Theory Behind The Program	51
1.7	Conclusions Supported By Data Analysis	55
1.8	Design Flexibility	56
19	Feedback Between Evaluators And Program Staff	59
20	Data Presentation	61
21	Potential For Periodic Review	67

6.

LIST OF FIGURES

G

10 B

Figu	<u>ce No</u> .	Page
1	NCJRS Print-Out (Document 174)	11
2	NCJRS Print-Out (Document 175)	12
3	Sample Composition: By Substantive Area	13
•4	Sample Composition: By Primary Evaluation Methodology	14
5	Frequency Of Study Foci	44
6	Suitability Ratings For Study Foci	47
7	Scores On Application Of Method By Method Used	48
. 8	Suitability Of Data Sources	53

Ø

INTRODUCTION

This document presents interim findings from one component of LEAA Grant 78NI-AX-0007, "An Empirical Study of Methods Used in Criminal Justice Evaluations." Overall research on this grant, under direction of Professor Richard C. Larson at the Massachusetts Institute of Technology, seeks to begin to answer the following types of questions:

- 1. What is the "state of the art" in criminal justice evaluation, as practiced?
- 2. How do attributes of evaluations (e.g., methodology, use of results) vary with program type and sponsoring agency?
- 3. Are evaluations as actually carried out sufficiently flexible to allow for necessary changes in the program being evaluated? Does information obtained during the course of an evaluation feed back to modify in any way either evaluation procedures or program conduct?
- 4. How are alternative hypotheses, theories, or models generated and utilized in evaluations?
- 5. In what ways do "textbook" evaluation methodologies provide useful guidance and/or fall short when applied in practice? Are there identifiable gaps in current methodologies? Can we begin to fill them?
 - 6. Can we begin to construct a comprehensive procedure for evaluating evaluations themselves? How are evaluators to be held accountable for their product?

This report presents preliminary findings relating to questions 1-4 above (i.e., a review of current evaluation practices in criminal justice). It is based on a sample of 200 criminal justice evaluations that have been performed within the last decade. The sample was selected from approximately 1500 abstracts of studies provided by LEAA's NCJRS (National Criminal Justice Reference Service) via a key word search on "evaluations" conducted in late 1977.

Insofar as possible, it is desirable to evaluate an evaluation

comprehensively. In the parlance of the evaluation literature, a comprehensive evaluation is one which analyzes program inputs, process and out-Thus, a comprehensive evaluation of an evaluation would include an come. analysis of the resources (human and material) and methodologies (design) available to the evaluation effort (inputs), the actual conduct of the evaluation (process) and a listing of decisions influenced by the evaluation (outcome). Detailed entries under each category are given in Table This framework for evaluating an evaluation, relevant to question 6 1. above, is treated more fully in a forthcoming document. 2 For our present purposes it is important to note that the final report of an evaluation is unlikely to capture most of the information about an evaluation necessary to evaluate it comprehensively. The most important information needed is that regarding the outcome of an evaluation. An evaluation, and sometimes the evaluation report, provide information about a program. This information is only useful to the extent that it influences (informs or modifies) decisions. Thus, the only actual outcomes of an evaluation are those decisions based in part on its findings.

This report summarizes our preliminary analysis of the 200 documents produced by the 200 evaluations in our sample. It is labeled interim because we are currently attempting to contact (via follow-up questionnaires) as many of the evaluators who conducted the evaluations as possible, the key staff personnel whose programs were evaluated, and the contacts or grant monitors in the organizations that funded the evaluations. We have found, not surprisingly, that the documents produced in an evaluation constitute only one output of an evaluation: they often tell little of the inputs to an evaluation, the process by which it was undertaken, or the ultimate impact of the evaluation.

TABLE 1

COMPONENTS OF A COMPREHENSIVE EVALUATION OF EVALUATIONS

Evaluation Inputs: An inventory of resources and methodologies brought to bear on the evaluation

- (i) Budget of the evaluation (and other material resources available to the evaluators);
- (ii) Duration of the evaluation;

ò

- (*iii*) Timing of the evaluation with respect to the program being evaluated;
 - (iv) Attributes of evaluation personnel (e.g., training, experience, 'world view');
 - (v) Attributes of program personnel (e.g., experience, commitment, education);
- (vi) Attributes of the program (e.g., goals, substantive area of criminal justice, client group);
- (vii) Evaluation methodology and design;
- (viii) Audience, or "client group" for the evaluation and purposes of the evaluation.

<u>Evaluation</u> <u>Process</u>: Actual conduct of the evaluation compared with that planned in the evaluation design

- (i) Types, intensity and frequency of interaction of evaluators with program staff;
- (*ii*) Extent to which information acquired during evaluation is fed back to program staff, perhaps modifying program procedures;
- (*iii*) Extent to which information acquired during evaluation is used to modify the allocation of evaluation resources;
 - (iv) Turnover in personnel (e.g., evaluators, program staff, client group);
 - (v) Response of program staff and client group to the presence of evaluators;

TABLE 1 (continued)

Evaluation Process (continued)

ូ០

a and the second

- (vi) Adaptiveness of evaluation design (capacity to respond to changes in the program);
- (vii) Testing of hypotheses regarding the program;
- (viii) Documentation of findings.

Evaluation Outcomes: A listing of decisions influenced by the evaluation

- Decision by funding agency to fund, refund, modify, or cancel program;
- (ii) Decision by program staff to modify any of the program procedures;
- (*iii*) Decision by members of client group to alter participation patterns in program;
- (iv) Decision by one or more members of the research community to study further the questions/issues raised in the evaluation;
- (v) Decision by one or more other funders and/or program personnel (in other jurisdictions) to initiate, modify, or terminate similar programs.

The Sample of 200

The 200 evaluations in our sample, while primarily obtained from a list of 1500 "evaluation" studies cited by NCJRS, constitute a structured rather than a random sample. We used the NCJRS classification of "evaluations" deliberately, in order to point up the weaknesses of that classification system. (Pilot studies, simulations and "evaluability assessments" appear as "evaluations" under the NCJRS system.) Pursuant to our interest in methodology, we deliberately selected approximately 50 percent of the sample from "logistical" programs, that is, programs in which the movement of persons, materiel or other entities was an important element. It was thought that structural models of the system being evaluated would be most relevant for these evaluations; as de facto evaluators of these evaluations, we are interested in the use, abuse, or misuse of such models in the evaluation process. The remaining 50 percent of the sample was drawn primarily from social service type programs, in which counseling or some other type of service is provided to one or more client groups. Examples include: special court-assigned public defenders; certain pretrial diversion projects; certain police public relations programs; volunteers in probation; referred services for persons requiring assistance for family troubles, alcoholism, drugs, etc. It was thought that delineation of goals, measurement of achievement, and models of process would be considerably more difficult in the social service area than in the logistical area. Hence, evaluation design, conduct, and outcome should be dependent on this distinction.

5

We also made an attempt to include elements of three LEAA evaluation efforts in our sample.

- (1) National Evaluation Program (NEP) Phase I Studies. NEP evaluation assessments to date have been commissioned in approximately 20 different criminal justice areas. Their purpose is to evaluate the information available about a particular topic area (e.g., traditional police preventive patrol) on a national scale. Thus, they do not constitute evaluations of specific local programs. A listing of the NEP Phase I evaluations in our sample is given in Table 2.
- (2) "Exemplary Projects" and "Exemplary Validation Reports". LEAA has encouraged criminal justice projects throughout the country to be nominated for "exemplary" status. This designation, when approved, implies that replication of the program is recommended on a wider scale. The exemplary project and validation reports included in our sample are given in Table 3.
- (3) <u>LEAA Impact Cities Program</u>. In the early 1970's LEAA designated eight cities as Anti-Crime Impact Cities, funding each at a level of \$20 million to design and implement a major anti-crime program. We have included 8 evaluations of components of this program in our sample.

In structuring the sample to reflect various methodological concerns, we were particularly interested in those methodologies which are foci of current research. These include time series analysis, experimental design, use of models in evaluation, and use of decision analysis in evaluation. Thus, we tended to favor evaluations which purported to use one or more of these methodologies.

In structuring the sample in areas related to research hypotheses of our grant, we were particularly concerned with the following issues: (1) use of evaluations by decision-makers, both long-term and short-term, and even identification of appropriate decision-makers in the report; (2) the likely value of information to be acquired from an evaluation; (3) misuse and abuse of quantitative methods and (4) use of adaptive evaluation methods to respond to feedback from the field.

TABLE 2

NATIONAL EVALUATION PROJECT PHASE I STUDIES EXAMINED IN THIS STUDY

Banks, J. (1976) Knowledge Assessment: Phase I Evaluation of Intensive Special Probation Projects.

疗

Kreihdel, Burton, et al., (1977) Court Information Systems: Phase I Report.

National Center for State Courts (1976) Assessment of the Present State of Knowledge Concerning Pre-trial Release Programs: Phase I Evaluation of Pretrial Release Programs.

Rutherford, Andrew and McDermott, Robert (1976) Juvenile Diversion: National Evaluation Program Phase I Summary Report.

Thomas, et al., (1976) Phase I Evaluation of Pretrial Release Programs: Assessment of the Present State of Knowledge.

8

Walker, J.P. (1976) Theory and Practice of Delinquency Prevention in the United States: Review, Synthesis and Assessment.

EXEMPLARY PROJECTS INCLUDED IN THIS STUDY

Anon. (1975) Philadelphia Neighborhood Youth Resources Center --An Exemplary Project.

C.S.

Blew, C.H., et al., (1977) Project New Pride, Denver, Colorado

Carlson, K. (1977) One Day/One Irial: Jury System, Wayne County, Michigan.

Halper, A. (1975) Administrative Adjudication Bureau (AAB), New York State Department of Motor Vehicles.

McDonnell, John J. (1975) Central Police Dispatch (CPD), Muskegon County, Michigan.

McGillis, Daniel (1977) Major Offense Bureau, Bronx County District Attorney's Office, New York.

Zimmerman, et al., (1976) Criminal Justice Research Assistance Project: Final Report.

Table 3b

EXEMPLARY PROJECT VALIDATION REPORTS INCLUDED

IN THIS STUDY

- Abt Associates (1976) New Haven (Ct.) Case Incident Regional Reporting System (CIRRS) Exemplary Project Validation Report.
- Abt Associates (1975) Neighborhood Assistance Officer Program, Dayton Police Department.
- Abt Associates (1975) New York City Police Department Street Crime Unit--An Exemplary Project.
- Abt Associates (1975) Reserve Deputy Sheriff Program, Los Angeles County Sheriff's Department.
- Abt Associates (n.d.) Exemplary Project Screening and Validation Report: Community Education on Law and Justice, Chicago, Illinois.
- Abt Associates (n.d.) Exemplary Project Screening and Validation Report: Project Teletraining, County of Suffolk Police Department, New York.
- Abt Associates (n.d.) Exemplary Project Screening and Validation Report: Southeastern Correctional Management Training Council, Athens, Georgia.
- Abt Associates (n.d.) Legal Services for Prisoners, Inc. -- Topeka, Kansas.
- Abt Associates (n.d.) Norfolk Fellowship Foundation, Inc: Massachusetts Correctional Institution, Norfolk.

Anon. (1975) Seattle Pre-Sentencing Counseling Program Exemplary Validation Report. To illustrate the type of information available by which to select the original sample, Figures 1 and 2 present two typical NCJRS document summaries. Approximately 1500 such summaries were reviewed according to the criteria discussed above and graded subjectively on a scale of A to D. When distributional constraints were satisfied, an attempt was made to select the <u>best</u> evaluations (i.e., those given the highest grades). Thus, the sample is deliberately biased towards the better evaluations of criminal justice programs. The complete listing of evaluations in the sample is given in Appendix 1.² Breakdowns of the sample by subtantive areas and evaluation methodology are given in Figures 3 and 4.

The necessary documents were researched and ordered by Dorothy Green, our project secretary, mainly during the months of April, May and early June, 1978; these are the months in which the original requests were sent out (we encountered considerable difficulty in obtaining some of the NCJRSlisted documents). Requests were based on information culled from the printout and other sources identified by project research assistants.

Checklist Review of Evaluations

During the summer of 1978 three project research assistants acted as "readers" of the evaluation reports, dividing the sample of 200 roughly evenly among them. Ed Kaplan, whose expertise is in mathematical modeling and the logistical area, focused almost exclusively on logistical studies. Vicki Bier, a doctoral student in operations research selected studies from both the logistical and social service area, with particular focus on studies containing statiscally-based methodologies. Cheryl Mattingly, a doctoral student in Urban Studies and Planning and a researcher of process evaluation methodology, read almost exclusively social service type evaluations.

FIGURE 1

NCJRS PRINT-OUT (DOCUMENT 174)

SET/2 DOCUMENTS 1:800

VARIABLES SUCH AS THE CULTURAL SETTING OF THE PROJECT, HUMAN, FINANCIAL AND MATERIAL RESOURCE AVAILABILITY, AND WHETHER THE PROJECT IS IN KEEPING WITH ACCEPTED STANDARDS OF CORRECTIONAL PRACTICE. CORRECTIONAL PROJECTS ARE DIVIDED INTO THREE CATEGORIES - YOUTH SERVICE BUREAUS, INSTITUTIONAL CORRECTIONS, AND COMMUNITY CORRECTIONS. THE APPENDIXES CONTAIN FORMS SUGGESTED FOR COLLECTING AND ANALYZING DATA REQUIRED FOR JUSTIFICATION AND EVALUATION OF PROJECTS IN EACH CATEGORY. (SNI ABSTRACT)

	DOCUMENT 174
ACCESSION NUMBER	. 09900.00.012328
TITLE:	EX-OFFENDERS AS PAROLE OFFICERS - AN EVALUATION OF
	THE PAROLE OFFICER AIDE PROGRAM IN OHIO
	PUBLICATION DATE: 73 PAGES: 182
AUTHOR(S):	SCOTT, J E BENNETT, P A
CORPORATE AUTHOR:	DHIO STATE UNIVERSITY
	COLUMBUS OH 43210
GRANT (S1:	2860-00-J3-72 (LEAA)
SPONSORING AGENCY:	LAW ENFORCEMENT ASSISTANCE ADMIN
	WASHINGTON DC 20531
SALES AGENCY:	OHIO STATE UNIVERSITY PRESS
요즘 이 것 같은 것 같은 것 같은 것 같이	HITCHCOCK HALL, ROOM 316
	2070 NEIL AVENUE
	COLUMBUS OH 43210

ANNOTATION:

AN EVALUATION OF OHIO'S USE OF EX-OFFENDERS AS PAROLE OFFICER AIDES. Abstract:

THIRTEEN AIDES WERE ORIGINALLY HIRED TO PERFORM TASKS SIMILAR TO THOSE OF A PAPOLE OFFICER. THEIR PERFORMANCE IN COMPARISON TO A CONTROL GROUP OF OHIO PAROLE CFFICERS WAS ASSESSED USING SEVERAL TECHNIQUES - AN ATTITUDINAL QUESTIONNAIRE, IN-DEPTH INTERVIEWS, FIELD WORKER'S REPORTS, UNIT SUPERVISORS RATINGS, A SURVEY OF INMATES, AND A SURVEY OF PAROLEES SUPERVISED BY AIDES AND PAROLE OFFICERS. THE RESULTS FROM THE ANALYSIS OF THE ATTITUDINAL QUESTIONNAIRE INDICATE AIDES POSSESS THOSE DRIENTATIONS AND ATTITUDES ASSOCIATED WITH SUCCESSFUL SOCIAL SERVICE WORKERS MORE OFTEN THAN DO PAROLE OFFICERS. THE IN-DEPTH INTERVIEWS VERY SATISFIED WITH THEIR WORK. THE FIELD WORK REPORTS BY FOUND AIDES STUDENTS INDICATED PAROLE OFFICERS SAW MORE PAROLEES PER DAY AND SPENT A GREATEP PERCENTAGE OF THEIR WORK TIME WITH PAROLEES THAN. DID AIDES-HOWEVER, FIELD WORKERS EVALUATED AIDES AS HAVING A BETTER RELATIONSHIP WITH BOTH PAPOLEES AND FELLOW WORKERS. UNIT PAROLE SUPERVISORS PATED PAROLE OFFICERS AND AIDES ON SEVERAL DIMENSIONS, INDICATING THAT IN MOST RESPECTS PAROLE OFFICERS WERE SUPERIOR TO AIDES. THE ONLY TWO CRITERIA ON WHICH SUPERVISORS RATED AIDES SUPERIOR WERE GETTING JOBS FOR PAROLEES AND BEING WILLING TO 'GO THE EXTRA MILE' TO HELP PAROLEES. INMATES AND

0254 J8/12/77 16:18 PAGE 114 12

FIGURE 2

NCJRS PRINT-OUT (DOCUMENT 175)

SET/2 DOCUMENTS 1:800

PAROLEES RATED AIDES SUPERIOR TO PAROLE OFFICERS ON EVERY INDICATOR. THE MAJORITY OF INMATES FELT PAROLEES SUPERVISED BY AN AIDE WOULD BE MORE LIKELY TO SUCCEED ON PAROLE. AN OVERWHELMING MAJORITY OF INMATES (86 PERCENT) INDICATED THEY WOULD PREFER BEING SUPERVISED ON PAROLE BY AN AIDE RATHER THAN A PAROLE OFFICER. LAUTHOR ABSTRACT MODIFIED) (SNI ABSTRACT)

DOCUMENT 175

TITLE: POLICE-COMMUNITY ACTION - A PROGRAM FOR CHANGE IN POLICE-COMMUNITY BEHAVIOR PATTERNS	ACCESSION NUMBER:				
POLICE-COMMUNITY BEHAVIOR PATTERNS	TITLE:	POLICE-COMMUNITY ACTION -	A PROGRAM	FOR CHANGE I	N
		POLICE-COMMUNITY BEHAVIOR	PATTERNS		
PUBLICATION DATE: 73 PAGES: 217	사업에서 관계한 것을 통하는 것 수상을 가지 않는다. 방법은 전체에서 관계한 것이라는 것이 같이 있다.	PUBLICATION DATE: 73	PAGES:	217	
AUTHOR(S): EISENBERG, T	AUTHOR(S):	EISENBERG, T	FCSEN, R	H	
SALES AGENCY: PRACTICING LAW INSTITUTE	SALES AGENCY:	PRACTICING LAW INSTITUTE			
1133 AVENUE OF THE AMERICAS		1133 AVENUE OF THE AMERIC	AS		
NEW YORK NY 10036		NEW YORK NY 10036			

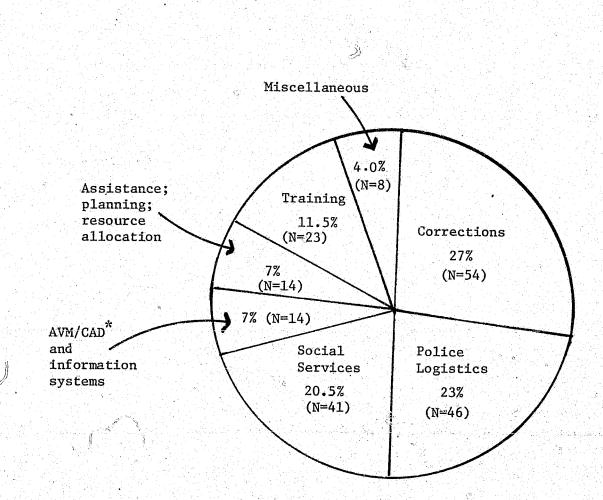
ANNOTATION:

DISCUSSION AND EVALUATION OF PROJECT PACE, A TWO-YEAR PROGRAM INVOLVING THE OVERALL SCOPE OF POLICE-COMMUNITY RELATIONS WITHIN THE CITY OF SAN FRANCISCP.

ABS TO ACT :

THE GOALS OF PROJECT PACE (POLICE AND COMMUNITY ENTERPRISE) WERE TWO-FOLD - TO REDUCE ANTAGONISMS AND POLARIZATION WHICH HAD DEVELOPED BETWEEN THE POLICE AND THE SAN FRANCISCO COMMUNITY, AND TO CREATE A MORE COOPERATIVE ATMOSPHERE FOR CRIME PREVENTION AND CONTROL AND THUS REDUCE VARIOUS KINDS OF CRIME. THE INITIAL FOCUS OF THE PROGRAM, WHICH WENT INTO OPERATION IN APRIL 1969, WAS ON RELATIONS BETWEEN POLICE AND MINORITIES, ESPECIALLY BLACKS. THE FOUR PHASES COMPRISING THE PROGRAM INCLUDED ATTITUDE SURVEY AND CURRICULA DEVELOPMENT, POLICE AND RESIDENT DISCUSSION SESSIONS, ACTION PROGRAMMING, AND PROGRAM IMPLEMENTATION. THIS VOLUME IS ORGANIZED INTO TWO PARTS, THE FIRST OF WHICH PRESENTS CHAPTERS DESCRIBING THE PROJECT'S EARLY DESIGN AND DEVELOPMENTAL EFFORTS AS WELL AS THE APPROACHES EMPLOYED AND THE RESULTS OBTAINED IN EACH OF THE FOUR PROGRAM PHASES. IN PART TWO A NUMBER OF POLICE-COMMUNITY PROGRAMS ARE DESCRIBED. THE FINAL CHAPTER DISCUSSES RELATIONS SOME PRACTICAL ISSUES AND IMPLICATIONS FOR THOSE CONSIDERING IMPLEMENTING OR PRESENTLY ENGAGED IN SUCH COMMUNITY RELATIONS PROGRAMS. THE APPENDIX CONTAINS INTERVIEW SCHEDULES, PROJECT PROPOSALS, POLICE AND RESIDENT ATTITUDE COMPARISONS, AND EVALUATION FORMS,

*+DOCUMENT,176** ACCESSION NUMBER:... 09900.00.012441



* AVM = Automated Vehicle Monitoring CAD = Computer Aided Dispatch

ŗ

FIGURE 3

SAMPLE COMPOSITION: BY SUBSTANTIVE AREA

55

8.9

FIGURE 4 SAMPLE COMPOSITION: BY PRIMARY EVALUATION METHODOLOGY

Ł., j

÷.

10

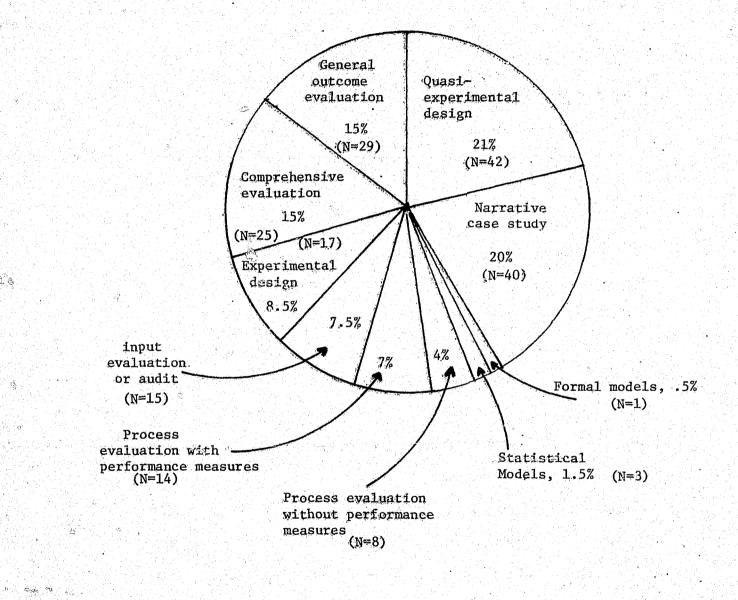
2

. S. S

1

ંત

 $\sum_{i=1}^{k} \psi_i$



的作

14

\$

ñ,

ij. 14 For each study the reader completed a checklist having 31 entries (see Appendix II). Each study was assigned an identification (ID) number to aid in the analysis after the checklist had been completed. The ID number included <u>inter alia</u>, a general subject category and citation of the agency conducting the evaluation (see Appendix III). The complete ID number is also explained in Appendix III.

Each reader completed nearly two checklists per day, averaging roughly <u>four hours</u> per evaluation report. While this amount of time is small to evaluate any evaluation satisfactorily, it is probably more time than most decision makers would spend on the report. As can be seen from the checklist (Appendix II), the goal of the readings was not to evaluate each evaluation, but rather to obtain information regarding evaluation input, process, and outcome, and to assess in a general way the relevance of the methodology employed, and the quality of the documentation. [Separate project reports evaluate specific evaluations in detail.]³

The completed checklists were read into an interactive, natural language computer system. An illustrative checklist set of enswers is provided in Appendix IV. The interactive computer program allowed adaptive searching through answers, and permitted additions and modifications in initial answers.

At this point, the research team was expanded by the presence of Nancy Reichman, a Ph.D. student in Urban Studies and Planning, and Timothy Eckels, a MCP student in Urban Studies and Planning. Nancy and Tim carried part of the load of analyzing the completed checklists, and brought a valuable sociological perspective to the research effort.

Recognizing that three readers each read roughly one-third of the

sample, and that many responses on the checklist are in large part subjective in nature, an attempt was made through project meetings to provide feedback among readers to assure consistency of response. Still, it is likely that the different readers responded somewhat differently to various types of questions, depending often on their own areas of primary interest. (It is not possible to test for consistency statistically since each reader was assigned a distinctly different subsample.) However, the summary findings and conclusions of the checklist analysis - contained in this report - do not depend on fine gradations among the readers. An overall pattern emerges which is largely independent of minor responder-specific variations in response style.

Each of the five researchers examined a group of questions in detail and then drafted analytical reports on their results. Leni Berliner, technical assistant for the project, reviewed these drafts and made recommendations for revision and clarification. She then took these revised versions and assembled this report.

Outline of Report

9.6 C 10

This report summarizes our analysis of the 200 checklist responses, augmented by re-examination of the original evaluation documents whereever necessary. Reflecting the importance of inputs, process, and outcome, we have organized the report according to these elements of an evaluation.

In addition to obtaining descriptive information regarding inputs, process, and outcome, we are concerned with particular issues which could affect the potential impact of the evaluations on decision-making. These range from simple matters such as accessibility and completeness of the final report, to more difficult ones, including <u>appropriateness</u> and <u>application of methodology</u>, <u>degree of comprehensiveness</u>, and <u>flexibility of design and its implementation</u>. In the conduct of the evaluation, we are concerned with <u>amount and type of communication</u> between <u>program staff and evaluators</u> and <u>demonstrated awareness of institutional and</u> program environmental issues affecting the program and the evaluation. The manner in which each of these issues is addressed by the evaluators affects the quality of the evaluations, hence the quality of the information contained therein, hence the quality of any subsequent decisions based (at least in part) on the evaluation.

INPUTS

As in a program, before one can analyze the process of an evaluation one must first obtain knowledge of the inputs to that evaluation. Inputs that have been found to be important include the level and type of funding, staffing patterns, timing, etc. These inputs affect the design, implementation, and outcome or quality not only of a program, but also of the evaluation of that program. For the purpose of this report, we need to know about inputs to the evaluations so that we may assess them more fairly.

Only eight (8) evaluations in our sample indicated the percentage of the program budget alloted to evaluation: this ranged from one to twelve percent. Only four evaluations reported the total funding for the evaluation. This response prompts us to ask if budgetary information should be included in the report itself. Although there is little comment on this issue in the evaluation literature, we note that evaluations are commissioned for a specific purpose. Evaluation (unlike general social science research) is conducted as a service: evaluators should be accountable

for their product. One should be able to assess the value of an evaluation given known budgetary constraints. It would be unreasonable to expect an evaluation conducted under a \$3000 budget to be comparable in detail to an evaluation conducted with a \$40,000 budget. Budgetary information would also provide a useful indicator or model for someone who is planning or undertaking a similar project.

The time spent on evaluation is also an important input to consider in the evaluation of evaluations. Relatively few evaluations (31 percent of the total sample) documented the time spent on the evaluative effort. The average length of time spent on evaluation was 11 months with a minimum of 1 month and a maximum of 42 months. About half those reported were conducted in less than 6 months. There were no indications that the length of time for evaluation varied significantly among agencies undertaking the evaluation. This is somewhat surprising as one would expect to find longer evaluations from established research groups such as the Police Foundation or the Urban Institute. We suspect, although we did not specifically test for it, that there may be some variation by type of evaluation study.

It is impossible to determine whether the sample over-represents evaluations of short duration. However, one could conjecture that those evaluators constrained by a short evaluation period would be more likely to highlight the time allocated to evaluation as a means of rationalizing inconclusive results. Knowing the time frame puts the evaluation in context, which enhances its overall utility.

The researchers tried to determine from the evaluation reports themselves when the evaluations were planned. The results were as follows:

TABLE	-4

PLANNING OF THE EVALUATION

When was the evaluation planned?	N	%
Before Program Implementation	65	37
During Program Operations	90	52
After Program Termination	19	11
TOTAL	174	100
(missing or not applicable = 26)		

Examination of the planning of evaluation by agency responsible for it revealed that evaluations undertaken by State Planning Agencies were somewhat more frequently planned prior to program implementation than evaluations conducted by LEAA at large. This may be a direct consequence of the function of State Planning Agencies, which have clearly defined evaluation responsibilities. The evaluations in our sample conducted by the Police Foundation were planned prior to program implementation, reflecting the demonstration nature of projects undertaken by it.

It is not always clear which strategy is the best to employ. The evaluation literature suggests that evaluations should be, at the very least, in the minds of the program developers. There is, however, some danger in completely designing an evaluation before the program has had a chance to settle down. This factor proved to be a problem in several of the evaluations in our sample where program instability was cited as a reason for inconclusive results. Flexibility of evaluation design is of great importance in such instances.

The timing of the evaluation is both critical to the measures of outcome and to the utilization of evaluation findings. From reading the evaluation reports, there appears to be some confusion as to whether an evaluation was conducted during program operations or after the program had been completed. An evaluation that is conducted after program termination obviously will not provide decision-makers with timely results on program modification, though at best they may be useful for the design of future programs. On the other hand, evaluations that are conducted during program implementation run the risk of inconclusive results due to program instability, particularly if the evaluation design is inflexible. Several "evaluations" were conducted prior to program implementation. For the most part, these were small pilot studies which preceded a larger experimental program, or they were "evaluability assessments" or simulations.

65

20

ন্দ্র কুর

Time Agency	Bef N	ore (%)	Dur N	ing (%)	Aft N	ter (%)	sub- total	not appli- cable	Total
State Planning Agencies	14	(41)	16	(47)	4	(12)	34	5	39
LEAA	6	(20)	22	(73)	?∼2	(7)	30	1	31
Abt Associates	. 0	(0)	17	(94)	1	(6)	18	1	19
Police Foundation	8	(67)	2	(17)	2	(17)	12	1	13
Miscellaneous	37	(46)	33 -	(41)	10	(13)	80	4	-84
SUB-TOTAL	65	(37)	90	(52)	19	(11)	174	12	186

ġ.

PLANNING OF THE EVALUATION BY AGENCY CATEGORY

TABLE 5

TABLE 6

TIMING OF THE EVALUATION EFFORT IN RELATION TO PROGRAM OPERATIONS

Timing:	N	%
, Becore implementation	9	5
Safing operations	118	66
After termination	53	29
TOTAL	180	100
(missing or not applicabl	.e = 20)	

The vast majority of the 200 evaluations in our sample were conducted by people who were not associated with the program itself: only 22 percent of the evaluations were conducted by in-house personnel. This was slightly lower than expected, and may be an artifact resulting from our sample. Although for the most part the evaluators appeared to have some sort of social science training, generally it was difficult to determine the background characteristics of the personnel involved. It was also difficult to determine the evaluators' professional affiliation.

Most of the evaluation reports were authored by three persons or less. This figure is most likely doceiving. The number of personnel involved in the evaluative effort often cannot be determined from reading the report. Normally one is informed only of the principal investigators and the most senior program officials. We may pursue this question further in the author and consumer questionnaires.

Knowing who conducted the evaluation (by affiliation and training) is useful in that it may help indicate the possible biases of and constraints on the evaluators and their relations with program staff. This information, along with budgetary and other input information, helps the reader make a more informed judgement about the evaluation, and hence about the program.

The initial evaluation design is the input factor which most directly influences the conduct or process of the evaluation. Aspects of design include a statement of the end purpose of the project, and an arrangement of elements to be manipulated and procedures to follow to reach that end. We are interested in:

- whether the evaluation research was designed to yield information that would be useful in a broader <u>context</u> than that of the particular program,
- whether it was <u>comprehensive</u> or not (in those situations where it should have been) and
- whether goals and <u>aims</u> of the program were clearly understood and specified by the evaluators, enabling them to develop appropriate performance measures.

Examination of the criminal justice evaluations in our sample to which this question was applicable revealed that slightly over half of them were designed to yield information that would be useful in a context broader than that of the specific program under study.

TABLE 7

RESEARCH_CONTEXT

Was the research designed to yield information that would be useful in a broader context than just evaluating this particular program?					
RESPONSE		N	%	e,	
YES		100	-53		
NO		87	47 & .		
(missing or not appli	.cable = 13)	187	100		

THE PARTY NAMES

In general the evaluations that were broad in scope seemed to be set up as demonstration projects or so called "state-of-the-art" documents for a particular field. Given the different goals, objectives, resources and perceptions of the evaluative purpose, we expected to see some differences in scope among the agencies conducting the evaluations. As one might expect, evaluations undertaken and designed by the larger research organizations (eg., the Police Foundation, the Urban Institute, etc.,) were more likely to have a broad focus than evaluations conducted by LEAA and the State Planning Agencies. With the exception of evaluations conducted on team policing programs and on technical innovations, there was remarkable consistency among subject areas in terms of the intent of the research designs. This suggests that goals, resources and perceptions of purpose vary more with the agency undertaking the evaluation than with the subject area, confirming the importance of examining the institutional secting of evaluation (i.e., the organizational variables associated with the agency undertaking the study).

ク

Comprehensiveness

To be considered comprehensive, a given evaluation should focus on as many aspects or stages of the subject program as possible, from design through implementation to effect on the client population. An evaluation which focuses on any one of these aspects in isolation is often less useful for either internal (program) or external (policy) purposes, than one which is more comprehensive (although special purpose evaluations can clearly be highly useful if carried out during the relevant stage of the program). Obviously, financial and political constraints may restrict the potential coverage to be provided by the evaluations. For most forms of outcome evaluation, the evaluator will need a clear description of the objectives that the program is pursuing: the statement of goals is the basis for the development of several other crucial components of the evaluation process. These include the designation of intermediate or proxy objectives (if necessary), the construction of a hypothesis about how the goals (are to be) reached, the determination of performance measures to be used, and the final conclusion about whether the program "worked". A comprehensive evaluation may be handicapped from the very beginning without some clear understanding of program goals. The registration of objectives and the measurement of their attainment are rarely simple procedures, however. Established goals may be absent at the commencement of a program, or there may be substantial disagreement about what constitutes the "official" or "proper" goals. What is crucial in any case is that adequate communication and negotiation take place among the various actors in the evaluation process. Only then will the evaluation be genuinely useful to decision makers or program managers. Thus, evaluators should at least examine the degree to which program goals were or

were not clearly focused, and should report this in their final report for the benefit of the readers. Two questions were used in an attempt to investigate this issue:

14a. Did the evaluators consider whether program goals were clearly specified?

14b. Do you feel that they were clearly specified?

The second item was a preliminary attempt to determine just how often programs did designate their goals. We will pursue this item further as we communicate with the authors of the evaluations. Despite the fact that we were attempting to look "through" the reports to the character of program aims (hence the high incidence of "not applicable" or "can't tell" as responses), disagreement over goals or lack of a clearly constructed set of goals was often apparent.

As shown in Tables 8 and 9 the majority of programs did appear to have clearly stated goals, and most reports did include discussion or # presentation of them (based on rather lenient responses to the questions). Reader comments on both questions reinforced the generally favorable trends, eg:

> "goals were clearly stated" (police-community interaction) "goals were specified operationally" (court scheduling) "goals were repeated in the evaluation and there doesn't seem to be any problem understanding them" (pre-trial release) "Spelled them out in great detail" (corrections)

Breaking down the results by topic area, however, we see that these favorable tendencies occurred most often in the "police logistics" studies. Given that these programs are usually more operational and focused then programs in areas such as training or corrections, this result is not surprising. We are primarily concerned, however, with the non-logistical program areas where goals are often not displayed or considered by evaluators. This seems to be particularly the case in corrections program,

TABLE 8

GOAL	SPEC	CIFIC	CATI	ON	T
25					

Response Program	Ч́Е N	S _(%)	NO N		sub- total	not applicable	Total
assistance/plan- ning/resource allocation	,10 ث	(77)	3	(23)	13	1	14
training	7	(37)	12	(63)	19	0	19
corrections	22	(46)	26	(54)	48	5	53
police- community relations	9	(53)	8	(47)	17	2	19
pre-trial release	8	(100)	0	(0)	8	0	8
courts & jury management	3	(27)	8	(73)	11	0	11
police logistics	42	(98)	1	(2)	43	2	45
AVM/CAD & information systems	12	(86)	2	(14)	14	° O In	14
miscellaneous	4	(80)	1	(20)	5	2	7
TOTALS	118	(65)	64	(35)	182	12	. 194

missing = 6

27

TABLE 9

GOAL SPECIFICATION II

Response Program assistance/plan- ning/resource allocation	YES N (%)		NO N <u>(</u> %)		N/A* N ((%)		Total
	4	(28)	6	(43)	4	(28)	14
training	7	(37)	.8	(42)	4	(21)	19
corrections	22	(42)	15	(28)	16	(30)	53.
police- community relations	6	(32)	9	(47)	4	(21)	19
pre-trial release	8	(100)	0	(0)	0	(0)	8
courts & jury management	10	(91)	1	(9)	0	(0)	11
police logistics	36	(80)	6	(14)	3	(6)	45
AVM/CAD & information systems	23	(79)	1	. (7)	2	(14)	14
miscellaneous	3	(43)	2	(28)	2	(28)	7
TOTALS	106	(55)	52	(27)	36	(18)	194

÷

*N/A = not applicable
'Missing = 6

in technical assistance programs, training units, and in the Police-Community interaction area.

A rather striking result appears in the pre-trial programs, where all eight programs specified goals succintly. It should be added that these programs were located in a variety of areas and that the evaluators were sponsored by a number of different agencies. Considering that these programs are often similar in structure to other correctional endeavors, it may be that this was a more or less chance occurrence. On the other hand, it may be that because pre-trial programs are more vulnerable to criticism due to the "presumed guilt" controversy, they tend to be more definitive about their purpose. Actors in the criminal justice system may be less tolerant of a nebulously described operation that is pre-trial than one which deals with the convicted offender.

When goals were not "clearly specified", this seemed to be due largely to failure on the part of evaluators and/or program administrators to translate broad goals into intermediate or sub-objectives. This may not always be possible, but it is certainly desirable in cases where an outcome assessment is to be applied. Some sample comments from readers:

> "refers to things like increasing professionalism without spelling out what that would mean" (police-community interaction)

A.

"does not clarify what 'effectiveness' means" (training)

"goals very large, no discussion of intermediate goals, performance measures, or the like" (training)

"vague terms such as 'substantial reduction', 'increase the clearance rate', etc." (police-logistics) - 11 - E

The vagueness of goals may be a result of intentional obfuscation on the part of the evaluators. They may deliberately underspecify program

.29

objectives in order to ensure positive results, channel the reader's attention to successful program components, and/or appease program administrators. Unfortunately, motives such as these will be difficult to ferret out, even with further investigation. For many of the poorly executed evaluations, however, they are real possibilities. Readers' comments in other portions of the report indicate strongly that a number of evaluations were no more than public relations efforts or formal legitimization of programs.

Researchers in evaluation have often referred to political or environmental influences on program goals. They point out that vague aims may be a function of the need to pass a program through the legislative process. Perhaps more germane to our study is the possibility that program administrators underspecify program goals in order to insulate themselves from unequivocal judgement of program failure. This tension between program staff, who resist operational goals, and evaluators who seek specific measures, is a recurrent problem in the evaluation field. Campbell⁵ suggests that an entirely different attitude toward social programs and evaluation is needed, one where negative results from an outcome evaluation are used as steps in an improvement process rather than as the deathblow for a whole program, particularly since some social interventions may not actually have expressible goals at their outset.

Another possibility is that program purposes may be overt, but not amenable to measurement or reduction into sub-objectives. In a study of a police-community interaction program, for example, the evaluators noted that the purposes were discussed,

"but could not be easily put into measureable objectives... Basically goals were that the officer would become 'more professional' in dealing with emotionally charged situations, 'better able to function in an urban environment,' etc."

Readers made a limited number of similar remarks about training programs:

"difficulty in making goals concise for a large program" "evaluator felt that goals were not clearly specified because they could not be put into measurable objectives"

Goal ambiguity may not be a sign of an inadequate program so much as an indication that a different evaluation focus is called for. In the situations described above, a greater emphasis on qualitative process evaluation would have been advisable. A process evaluation need not be goal-oriented in the same sense as an outcome assessment; the appraisors might concentrate on describing and analyzing the program activities and staff interactions, rather than attempt to develop a performance measure for an end-state of being "more professional".

Despite the desirability of clarifying objectives for an outcome evaluation, there are potentially a number of risks involved. One of these is that researchers may break down large goals into measurable objectives that inadequately represent the progress of the program. This "reductionism" issue is a recurring source of tension between evaluators and may be prominent in more cases than we can ascertain by reading the reports. A few reader comments hint at the problem:

> "....(goals were) very specific, even quantifiable... if anything maybe too narrow and outcome oriented." (drug program)

Reductionism may lead to futher problems in the evaluation design. In one program aimed at reducing police brutality, a sub-goal of reducing certain types of arrests (interfering with an officer) was used for measurement purposes. This practice raised questions about the validity of the evaluation and program outcome.

Related to reductionism is the danger that evaluators may impose certain goals in a program which have little to do with the actual staff effort. Deutscher⁴ illustrates how it often happens that evaluators assume that the "official" goals as stated in the funding proposal, or in political rhetoric, are the appropriate guides for assessment. Meanwhile, the program staff may have been operating under a different set of assumption and goals. While it is not clear what an evaluator should do in such a dilemma, the problem was undoubtedly a real one in some of our sample cases. Sometimes there was discussion of what a program could not be expected to do. One evaluator of a corrections program carefully stated that he "did not propose that this or other small-scale demonstration in a field with massively ingrained problems could significantly affect recidivism rates". Thus it is important that the suitability of program goals be considered, particularly when selecting performance measures. We may address this issue (of whether or not evaluators actually assessed the goals of the program in terms other than clarity) further via the author and consumer questionnaires.

Several writers have stressed the necessity of pre-evaluation negotiation among staff, sponsor, and evaluator. Many of the tensions discussed here could have been avoided or mitigated if there had been more communication before, during, and after assessment activity.

Target Population

If an evaluation is to assess the value of a program, it is reasonable to expect attention to be given to the issue of target population. Slightly more than one-third of the evaluation in our sample discussed the issue of target population. Another third did not seem to consider the issue; in the remaining cases the response of "not applicable" generally meant that there was not enough information given in the report

for an analysis to be made, or that the program was of a different nature.

Interestingly, in our sample, the evaluators focused on discovering the population that the program was best suited to serve, as much as evaluating the program in terms of how well the intended population was being served. This may be because the target population was often not initially very clearly defined.

With the exception of pre-trial release and AVM/CAD systems, there was little variation among substantive areas in the percentage of evaluaons which considered whether the program was directed at the appropriate target population. The range was between 40 percent and 79 percent, with the average score of 53 percent. Not surprisingly, 88 percent of the studies of the pre-trial release evaluations considered this issue. The issue of who should be diverted or receive alternate treatment to incarceration was generally of central importance and some of the evaluations in this area were explicitly designed to focus on this issue.

The question of whether the program was directed at the appropriate target population was answered "not applicable" in nearly one third of the evaluations in our sample. The primary reason for this was that not enough information was provided in the evaluation to be able to answer that question. Even in cases where the evaluators made assessments, the studies generally did not provide enough information for a reader to make such an assessment. It is important to ask why so few studies explicitly considered the issue of whether the program was serving the client population it was designed to. Certainly in our sample this appeared to be

AVM stands for Automated Vehicle Monitoring; CAD stands for Computer Aided Dispatch.

TABLE 10

CONSIDERATION OF TARGET POPULATION I

Did the evaluators consider whether the program was directed at the appropriate target population?

Response Program	YE: N	(%)	NO N	(%)	sub- total	not applicable	Toțal
assistance/plan- ning/resource allocation	4	(40)	(40) 6 (60)		10	4	14
training	8	(47)	9	(53)	17	2	19
corrections	23	(47)	26	(53)	49	4	53
police- community relations	8	(50)	8	(50)	. 16	3	19
pre-trial release	7	(88)	1	(12)	8	0	8
courts & jury management	4	(67)	2	(33)	6	5	11
police logistics	15	(79)	4	(21)	19	26	45
AVM/CAD & information systems	1	(50)	1	(50)	2	12	14
miscellaneous	2	• (40)	3	(60)	5	2	7
TOTALS	71	(52)	65	(48)	136	58	194

Missing = 6

TAB	LE	11

CONSIDERATION OF TARGET POPULATION 114

Do you feel th	at it <u>wa</u>	<u>as</u> direc	ted at	the app	propriate t	arget popul	ation?
Response Program	YES N	; (%)	NO N	(%)	N/A* N (%)	Total	
assistance/plan- ning/resource allocation	2	(14) ,	1	(7)	11 (79)	14	
training	4	(21)	1	(5)	14 (74)	19	
corrections	14	(26)	9	(17)	30 (57)	53	
police- community relations	8	(42)	8	(42)	3 (16)	19	8
pre-trial release	1	(12)	5	,(62)	2 (25)	8	0.0
courts & jury management	4	(36)	2	(18)	5 (45)	11.	
police logistics	14	(31)	0	(0)	31 (69)	45	
AVM/CAD & information systems	3	(21)	0	(0)	11 (79)	14	4
miscellaneous	0	(0)	0	(0)	7(100)	7	6
TOTALS	50	(26)	28	(14)	116 (60)	194	

*N/A =_not applicable

Missing = 6

 \bigcirc

< h

(and

problematic, at least in the non-logistical programs.

PROCESS

Reviewing the process of an evaluation is valuable in that knowledge of the evaluation process allows us to assess the legitimacy of the results and conclusions of the evaluation. Naturally this is important for making decisions about the future of the program. Our use of the term evaluation "process" refers to the actual conduct or execution of the evaluation. Here methodology and methods are very important. Another consideration is how well the evaluators related their actual experience in conducting the evaluation to the original evaluation design or plan. In this regard we examine the evaluators' knowledge of program activities (as reflected in the evaluation reports), the degree and kind of communication between the evaluators and program staff and their flexibility (as indicated by their willingness and/or ability to adapt their design and procedures). Finally, he evaluators' knowledge and flexibility are directly related to their possessing a theory linking program activities to desired outthis is of utmost importance in determining the validity and usefulness comes: of the evaluation.

Implementation

The issue of how a program was implemented, and whether this implementation corresponded to the original plan of the program, is obviously an important one for evaluation. There is always a danger in assuming that the intended program is the same as the program in operation and then attributing the outcomes to the intended program, when in fact the two may differ quite markedly. A little less than half of the evaluations in our sample included some discussion of program implementation, or at least indirectly alluded to the fact that the

evaluators had taken a critical look before assuming that the intended program was in operation. However, slightly more evaluations gave no discussion of this at all, seeming to implicitly assume that the program had been implemented as designed.

In some evaluations, where evaluators played an active role in the program, they tried to ensure that the program did conform to the model by carefully monitoring the implementation process. Others used participant-observation and interviewing techniques to see how staff spent their time or how they perceived their jobs, and how this matched the original design. A few process evaluations or comprehensive evaluations which included a process component did historical studies, following the program from its inception through the changes which came about during its operation. Those evaluations which were careful to monitor and document changes in the program were very much in the minority however. Often, discussion of implementation was indirect or quite superficial.

There was some difference in response according to substantive area. Evaluations which seemed particularly negligent about including discussion of program implementation occurred in training and juvenile diversion programs. The substantive areas which fared better were courts and jury management, AVM/CAD and information systems, and police logistics. (see Table 12).

Because discussion of program implementation tends to be inherently negative, pointing up discrepancies between what actually occurs and what is ideally supposed to occur, it would be interesting to compare in-house evaluations with evaluations done by outside researchers, to discover whether being involved in the program affected how detailed and candid the discussion was. While on the one hand, in-house evaluators may have a more difficult time presenting implementation problems, their

00

TABLE 12

DESCRIPTION OF PROGRAM ACTIVITIES

Response Program	YE N	S (%)	NO N	(%)	Sub- total	not applicable	Total
assistance/plan- ning/resource allocation	7	(54) ,	6	(46)	13	1	14
training	. 3	(16)	15	(84)	18	1	19
corrections	23	(43)	30	(57)	53	1	54
police- community relations	13	(68)	6	(32)	19	0	19
pre-trial release	5	(63)	3	(37)	8	о <i>"</i> ј	8
courts & jury management	10	(91)	l	(9)	11	0	11
police logistics	32	(73)	12	(27)	44	1.	45
AVM/CAD & information systems	12	(86)	2	(14)	14	0	14
methodology	3	(100)	0	(0)	3	0	3
miscellaneous	4	(57)	3	(43)	7	0	7
TOTALS	112		78		190	· ·	193

missing = 7

extra contact with the program may help considerably.

A crosstabulation of responses to questions 16a and 16b (<u>Did the</u> <u>evaluators consider whether the program was implemented as designed?</u> <u>Do you think it was</u>?) reveals that the lack of consideration of program implementation is a more immediately pressing, though not more serious, problem than poorly implemented programs. Until evaluators do begin to consider the issue systematically, the conclusions of many evaluations will be of questionable value, since there will be little evidence that the program was properly implemented in the first place.

A clear and candid description of program activities is important in an evaluation for two reasons. First, it is important for the audience for whom the evaluation is intended to have this information, particularly if the program is under consideration for replication or if similar programs are being conducted. The evaluation report will be especially useful to its audience if it includes a detailed description of the program process and particularly a description of those aspects! of the program which were faulty as well as those which were successful. Second, it is important as an indicator of the evaluators' knowledge of the actual workings of the program, and as an indicator of the evaluators.

In our sample slightly more than half of the evaluation reports included descriptions of program activities (See Table 12). However, this question was answered loosely, so that often a positive response was given, even though the description may not have been detailed or coherent enough to give the reader a full picture of the program. This issue is addressed further in the survey of consumers of the evaluations.

Some evaluations did an excellent job in presenting program activities. A few gave historical accounts of the projects' unfolding, including weaknesses and pitfalls as well as successes. The best descriptions seemed either to include a detailed outline of procedures for the implementation of the program or to go beyond a generalized or idealized version and supplement the picture of the total program with specific examples of program activities.

In contrast, many program descriptions were very brief. This was the most frequently cited problem. Another frequent problem was that evaluators gave an overall impression, a theoretical discussion or a very general picture without going any further. Descriptions often tended to be static, and did not consider program process.

At times evaluations went into considerable depth in discussing some aspects of the program while barely mentioning the more critical features. For example:

- --"The operations of the actual subsidy program are clearly specified, but not the local correctional innovations it encouraged. These innovations are much more directly related to reductions in commitments than the mere existence of the subsidy program." (corrections)
- --"While the course lectures were presented in the evaluation, no discussion of how workshop trainees and lecturers were recruited and organized, of what trying to accomplish in any specific way or of interaction among participants." (training)

Another problem even with the better descriptions is that often they had an idealized, public relations flavor, or "flowery and grandiose description." There was a sense that the actual program could not possibly fit the description given of it -- it was made to sound too smooth and neatly put together. This was particularly true for those evaluations which were intended to serve as models, and to appeal to a wide audience of decision makers who might be interested in implementing such a program.

In such cases there seemed to be fairly detailed description but minimal discussion of problems and failures.

As you may recall from the previous discussion in the section on inputs, over half of the evaluations in our sample were designed to yield information that would be useful in a context beyond that of the particular program being evaluated. Tables 13 and 14 give the breakdown by agency and by subject.

Methodology and Methods

100

There are two problems to be dealt with when assessing the methods used in an evaluation. The first of these concerns the appropriateness of the methods used in view of the purposes of the study and the type of program (how well the methods were chosen). A complementary concern is how well these methods were applied.

It seems best to begin a discussion of methodology and methods by briefly classifying the studies in our sample. It turned out that the most popular evaluation type was that of experimental/quasi-experimental design. There were also a large number of narrative case studies. Somewhat fewer studies opted for general outcome evaluations with no definite structure, or for a more comprehensive approach analyzing input, process and outcome components. (See Figure 5)

Evaluations of social service programs tended to be narrative case studies or input evaluations. Logistical studies were more dependent on experimental/quasi-experimental design. (See Table 15) For certain areas of inquiry, or program types, the methodology was better chosen than for others. Those studies which scored highest on "suitability of focus" ratings were innovative methods (followed by "miscellaneous"), court

TABLE 13

Was the resear a broader context t							seful in y agency)
Response	Y N	ES (%)	ı N	NO (%)	Sub- totaľ	not applicable	Total
State Planning Agencies	14	(39)	22	(61)	36	4	40
LEAA	15	(47)	17	(53)	32	1	33
Abt Associates	8	(42)	11	(58	19	0	19
Nat'l Council on Crime & Delinquency	2	(67)	1	(33)	3	0.	3
Urban Institute	2	(100)	0	(0)	2	0	2
Rand Corp./ NYC Rand	0	(0)	3	(100)	3	0	3
Sity Police Departments	2	(67)	1	• (33)	3	0	3
MITRE	5	(72)	2	(28)	7	0	7
Public Systems Evaluation, Inc.	3	(100)	0	(0)	3	0	3
Miscellaneous	35	<u>(</u> 54)	30	(46)	65	3	68
TOTAL	100	(53)	87	(47)	187	8	195

AIMS OF RESEARCH, BY AGENCY

Missing = 5

э;

TABLE 14

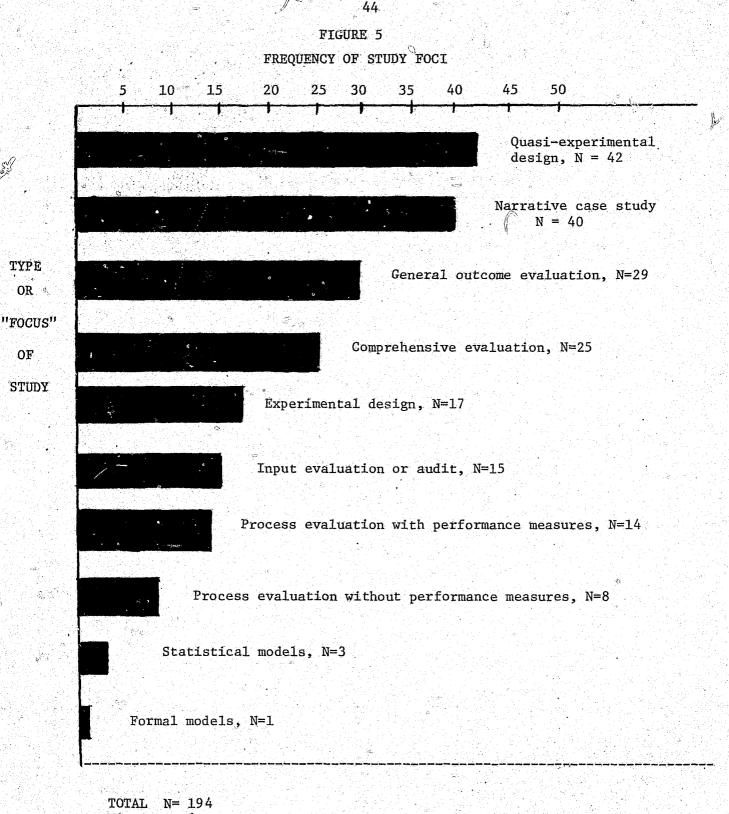
			SUBJE		

Was the research designed to yield information that would be useful in a broader context? (by subject category)

Response Program	YES N	(%)	NO N -	(%)	sub- total	not applicable	Total
assistance/plan- ning/resource allocation	6	(46)	7	(54)	13	1	14
training	6	(32)	13	(68)	19	0	
corrections	28	(57)	21	(43)	49	4	53
police- community relations	11	(57)	8	(43)	19	0	19
pre-trial release	4	(57)	3	(43)	7	1	8
courts & jury management	6	(54)	5	(46)	11	0	, 11 ·
police logistics	26	(62)	16	(38)	42	2	44
AVM/CAD & information systems	7	(50)	7	(50)	14	0	14
innovative methodology	2	(33)	4	(67)	6	0	6
miscellaneous	4	(57)	3	(43)	7	0	7
TOTAL	100	(53)	87	(47)	187	5 8	195
						1	

missing = 5

ii.



Missing = 6

OF

C

	TAB	LE	15	
PC	CTIC		CULL	nν
гU	CUS	OT	010	DT

an fogtes

6.2 20 r

D -

Focus Program	Quasi experi- mental	Narra-' tive case study	General outcome evaluation	Compre- hensive evaluation	Experi∽ mental design	Input or audit	Process with perform- mance measures	Process without perfor- mance measures	Statis- tical models	Formal
assistance/plan- ning/resource allocation	0	7 (17.5)	1 (3)	1, (4)	0	3 (20)	0	2 (25)	0 ·	0
training	6 (14)	5 (12.5)	6 (21)	, 3 (12)	0	2 (13)	0	1 (12.5)	0.	0
corrections	13 (31)	11 (27.5)	6 (21)	5 (20)	4 (23)	8 (53)	3 (21)	2 (25)	0	0
police- community relations	3 (7)	8 (20)	2 (7)	1 (4)	2 (12)	2 (13)	0	1 (12.5)	_0	0
pre-trial release	2 (5)	0	2 (7)	4 (16)	0	0	0	0	.0	0
courts & jury management	4 (10)	0	2 (7)	2 (8)	ð	0	0	1 (12.5)	0	1 (100)
police logistics	13 (31)	4 (10)	6 (21)	3 (12)	<u>9 (53)</u>	0	5 (36)	1 (12.5)	3 (100)	0
AVM/CAD & information systems	0	5 (12.5)	2 (7)	2 (8)	·` 0 .	0	5 (36)	0	0	0
innovative methods	0	0	0	1 (4)	1 (6)	0.	.1 (7)	0	⊇. 0	0
miscellaneous	1 (2)	0	2 (7)	<mark>3 (12)</mark>	1 (6)	0	0	0	0	• 0
TOTALS	42	40	29	25	17	15	14	° 8 ∼	3	1

Missing_{6

 \mathbb{C}_{2}

3

£5

2

Č.

programs, AVM/CAD, resource allocation and pre-trail release. Figure 6 gives a complete breakdown by subject, giving the average score obtained by each student, and the overall average (of all scores). Those methodologies (or "foci") which were most often suitably selected (scored highest on "suitability of focus" ratings) were performance evaluations with performance measures, formal models and "comprehensive" evaluations. The lowest scores were obtained by narrative case studies, input evaluations/audits and general outcome evaluations. The remaining foci all clustered around the mean score.

In general, comprehensive approaches were judged to have been quite suitable for those studies that attempted them; narrative case studies were judged as unsuitable when such an approach was attempted. In between, the experimental/quasi-experimental design and general evaluation types were judged by the readers as being only moderately suited to the purpose (which means that some were much less suited than others). Please note that suitability was rated on a scale of 1 to 7 by three different readers: only general trends may be indicated at this stage of the research.

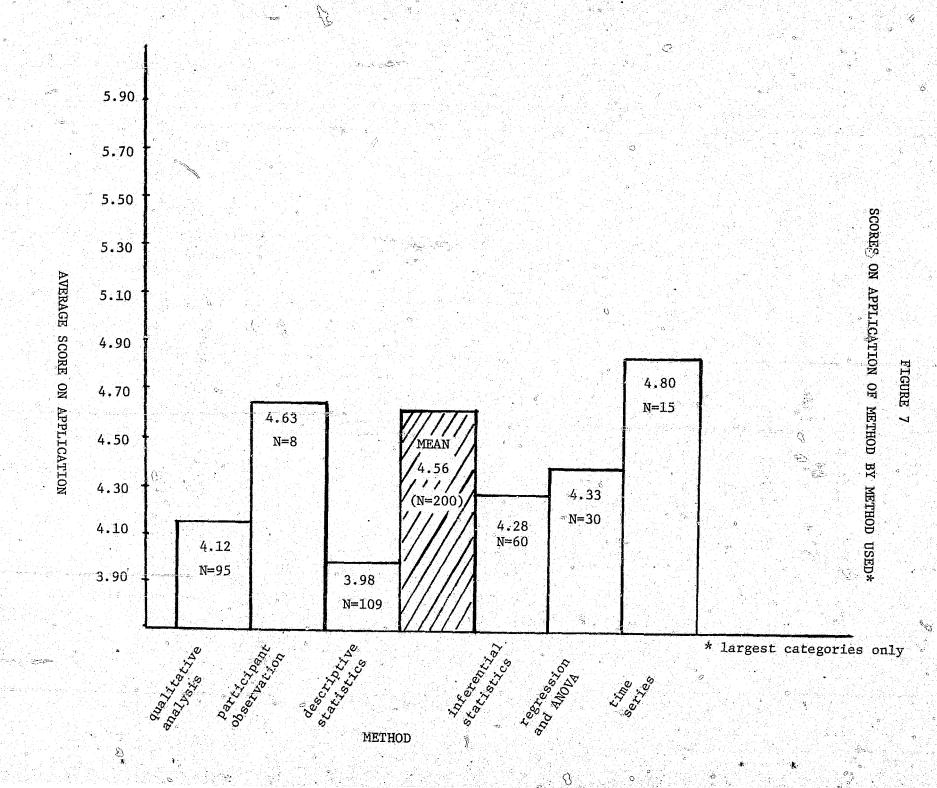
The most common method appeared to be the use of descriptive statistics. Qualitative analysis was also frequently employed, as was statistical inference and related methods (eg. regression and analysis of variance). Unfortunately, information on combinations of methods used is not available due to the nature of the computer program used to retain questionnaire responses. The average rating of the methodological astuteness (or suitability) of the sample is 4.1, corresponding to the mean rating of 4.3 obtained for the question on suitability of the evaluation focus (see Figure 7 for breakdown).

	SUITABILITY RATINGS FOR	STUDY FOCI
	Subject of Study*	Suitability of Focus*
+	innovative methodology	6.33
+	assistance/planning/ resource allocation	4.86
-	training	3.48
-	corrections	4.04
+	pre-trial release	4.88
-	police-community relations	3.05
+	courts	5.50
+	police logistics	4.80
-	AVM/CAD and information systems	4.07
+	miscellaneous	5.57
	Average score:	4.30

- = below average suitability of focus

×

** (1 = low suit=bility, 7 = high suitability)



>

يوينون يغد

Responses to the question on adequacy of measures split about 50/50 overall. Breaking it down into categories, over 50 percent of the logistical studies received positive ratings on this question, while fewer than 50% of the social service studies received positive ratings. Two small categories were outstanding: all pre-trial release evaluations received a positive rating, as did all AVM/CAD entries.

Typical comments made on studies that didn't use measures adequately include:

"The study placed 100% reliance on perceptual data when more objective measures could have been used." (police logistics)

While the majority of studies clearly documented their methods of analysis, the most widespread problem with methods was that the evaluators misapplied or misused common statistical techniques. For example, a comment on an evaluation where regression was used reads: "In this design, the independent variables are all linear functions of each other." (police logistics) Techniques were misused in social service studies also, resulting in excessive generalization from small samples, eg. "... the difference they are referring to here is of 2 or 3 respondents out of a total of 89. Not only is this not statistically significant, but it doesn't even seem to indicate a trend." (corrections "-- juvenile diversions) Finally, in an "evaluation" of a training program where chi-square was used, the evaluators "...repeatedly manipulated categories in an attempt to get statistically significant results....which they finally did get"."

As a final test of methodology, we asked "Can outcomes be directly attributed to program activities? Is there a theory linking program activities to the performance measures chosen?"

The overall response to the first part of this question was negative (28% received positive ratings, 72% received negative ratings). This response did not seem to depend on the subject area of the evaluation (see Table 16). The most common explanation given in reader comments was that the study was essentially uncontrolled (in the sense of research design). Another common comment effectively stated that causality could not be established due to a lack of information regarding the actual functioning of the program. ie., process information. Responses of "not applicable" may generally be attributed to the readers' inability to fairly answer this question, due to the fact that the evaluation reports were not sufficiently complete.

All study subject areas received at least as many positive ratings on the second part of the question as on the first part (see Table 16). Although a problem of theoretically linking program activities and performance measures does exist, this problem does not seem to be as widespread as the problem of attribution of outcomes described above. The most common comment accompanying a negative rating on this question was to the effect that the measures used were essentially measures of convenience (meaning that it is easy to collect data for them), rather than measures appropriate to the problem at hand.

Data Sources

When examining methodology and methods, it is important to go beyond the approach and techniques chosen and examine the sources of data used to evaluate the program. An evaluation may appear to be methodologically sound, while the choice of data sources results in information which is of limited value for decision-making or program management.

<u>j</u>ete

	Can outcomes be directly attributed to program activities?							
Response Subject	YES N (%)	NO N (%)	Sub- total	Not applicable	Total			
assistance/plan- ning/resource allocation	0 (0)	2(100)	2	12	14			
training	1 (6)	20 (95)	21	2	23			
corrections	14 (33)	29 (67)	43	11	54			
police- community relations	320)	12 (80)	15	4	19			
pre-trial release	4 (50)	4 (50)	8	0	8			
courts & jury management	4 (40)	6 (60)	10	1	11			
police logistics	10 (25)	30 (75)	5	0	45			
AVM/CAD & information systems	4 (57)	3 (43)	7	7	14			
methodology	2 (57)	1 (33)	3	0	3			
miscellaneous	2 (33)	4 (67)	6	1	7			
TOTALS	44 (28)	Ш1 (72)	155	.43	198			

	TABLE 1	6	
THEORY H	BEHIND T	HE PRO	GRAM

ander i de la serie a la serie d'Anne de la serie de la serie La serie de la s							
Is there a theory linking program activities to performance measures chosen?							
YES N (%)		NO N (%)		Sub- total	Not	Total	
4	(57)	3	(43)	7	7	14	
7	(35)	13	(65)	20	3	23	
23	(48)	25	(52)	48	6	54	
8	(50)	8	(50)	16	. 3	19	
4	(50)	4	(50)	8	0	8	
8	(73)	3	(27)	1Ìr -	0	11	
28	.(68)	- 13	(32)	41	4	45	
9	(90)	1	(10)	10	4	14	
3	(100)	0		3	0	3	
5	(83)	1	(Ì7)	6	1	7	
9 9	(58)	71	(42)	170	28	198 ·	

missing = 2

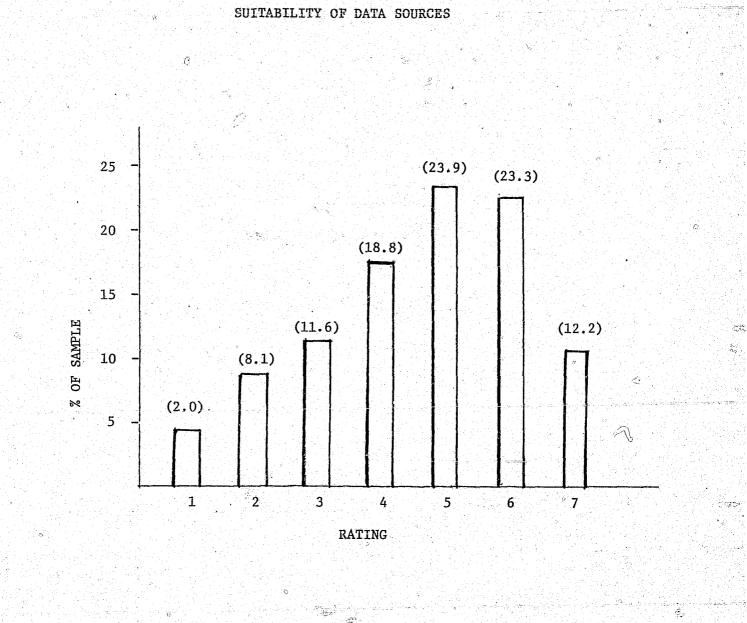
Ì

Where did the evaluators go to collect their data? Were the sources chosen suitable and adequate to the task at hand? To explore these questions, we recorded the data sources used by the evaluators and rated the suitability of those sources on a scale of 1 to 7. We assigned low scores if data sources did not provide adequate information or were concerned with irrelevant information. High scores indicated that adequate data were gathered, and that sources were used carefully and revealingly. The results are displayed in Figure 8.

Few surprising or important results emerged from the ratings of data sources. Administrative records are by far the most commonly used data source, which is understandable given their availability and low cost. There were only minor differences in the "suitability of data sources" ratings among the various program areas.

Use of multiple data sources is one way to enhance the validity of evaluation results and provide a rich description of both program activities and outcomes from several standpoints. Many evaluations in our sample tried to use multiple sources: this was particularly the case in the social service categories, where scarcity of sources led the evaluators to try many different approaches.

One subgrouping which seemed to have a particular problem with data sources was Training. Suitability scores in this category were generally lower than average, and frequent remarks were made about the inadequate number and type of sources in these studies. Judging from other questions as well, this particular subject area seems to be posing problems for evaluators. Perhaps evaluators are using an inappropriate methodology for these programs, and something different might be attempted. Given that these are educational programs, some of the innovative approaches



Average rating = 4.7

0

المحاد الأرديدي المرد

فيقض

53

 \rangle

0

FIGURE 8

C)

s the

te 👬

used in recent years in education, such as ethnography, "illuminative evaluation" etc., might be considered.

Once data sources have been selected, the key issue becomes how effectively they are utilized. Some evaluators simply didn't tap sources with sufficient care and precision, a problem complementary to that of misusing statistical techniques. Illustrative comments are given below:

> "Questions don't look very good on the questionnaire. No negative responses were available to subjects on many questions, for example." (police-community interaction)

"This data was aggregated in a ridiculous manner, eg., 'speed-fast, not so fast, medium, slow, very slow,' etc.," (police logistics)

Occasionally they did a poor job of interpreting what they collected:

"Generally comments were quoted verbatim with no analysis given." (training)

The ineffective use of data also stemmed, sometimes, from information overload, ie., too much was collected for no apparent reason.

A further problem seemed to be a lack of documentation. Evaluators often failed to explain where data came from and how they were used to draw various conclusions. In particular, where "softer" techniques were used there was often no explanation of how an observation or interview was conducted, nor were representative samples of responses given. Fairly common was the assertion that "[conclusion A] is based on interviews", yet no dialogue samples or summaries were attached. As one comment on a police-community interaction study noted:

> "These data sources would be excellent if there were clear documentation of how they were used and their relationship to the researchers' hypotheses."

While it appears that the majority of evaluations have stated conclusions that are supported by the data analysis (see Table 17), several notes of caution must be made concerning these results.

والالتين بسبراس

TABLE 17

CONCLUCTONC	GUDDODTED	777 77 17 1 1 1 1	ANATWOTO
CONCLUSIONS	SUFFURIED	DI DALE	WWWTIDID

Were the conclusions supported by	the data	analysis?
RESPONSE	%	
YES 124	70.	
NO 53	30	
TOTAL 177	100	
Missing = 23		

The proportion of positive responses is too high, as it is based on a generous interpretation of the question. This is particularly so in those situations where no strong conclusions were presented: in these instances, "yes" responses were often given when conclusions were <u>not in</u> <u>conflict</u> with the data analysis, to give the evaluator the benefit of the doubt. Perhaps of greater importance are some of the reasons why the readers decided (when they did so) that the conclusions drawn were not supported by the data analysis. These include the following:

- 1. no data or data analysis
- 2. data were of poor quality .
- 3. inconsistency in the data analysis
- 4. improper measurement
- 5. no comparison measure
- 6. recommendations were not based on findings
- 7. no process component which would explain outcome
- 8. method problem--obvious threats to internal and external validity

9. evaluators missed obvious alternate explanations

Flexibility

Since one of the concerns of this project is with the appropriateness of existing evaluation methodologies, we were concerned about whether inflexibility of available methods might be an obstacle to successful implementation of the evaluation. For instance, in some situations the demands of a rigorous experimental design utilizing randomized assignment might be highly impractical and difficult to satisfy: in such cases efforts to use randomized assignment are likely to result in distorted designs, and the supposed strength of the methodology will become a weakness. For this reason, it is desirable that a given evaluation plan be designed in such a way that it can be changed as the evaluators learn about the program from preliminary research and from interaction with program staff.

Readers' responses to the question dealing with flexibility of evaluation design were distributed as follows:

TABLE 18

DESIGN FLEXIBILITY

If policy changes or unexpected results caused a need for changes in the evaluation design, was the design flexible enough to account for this? Response N % Yes 49 25 0 No 59 30 Not Applicable 89 45 Total 197 100 Missing = 3

56

 $\Omega_{\rm c}$

ويعترم

The large number of "n.a." responses to this question reflects the fact that it was often not possible to assess how the evaluators would have or had reacted to changed circumstances; also, certain types of evaluations which were limited to descriptions or <u>ex post facto</u> data analysis would not really be vulnerable to such changes.

The readers' comments on this question revealed a number of ways in which evaluators may flexibly adapt themselves to changing circumstances or unexpected findings. First of all, it is clear that qualitative analyses are in general more flexible than true experimental designs. However, the following suggestions, drawn from reader comments on this question, are relevant to experimental and quasi-experimental designs as well.

> Open-ended questions in interviews or survey questionnaires are more likely to capture results not anticipated by the evaluators than simple yes/no or multiple choice questions. For example, in discussing an evaluation of the Massachusetts Police Institute, one reader commented on the use of interview questions which were "flexible and designed to el(cit program-specified responses."

0

{}

O.S.

- The evaluation instruments and measures used may be modified to reflect experience gained in the early stages of the evaluation. This approach was taken in an evaluation of a Parole Aide Program. The poor rate of response to a written questionnaire among the control group prompted a shift to oral interviews in later phases of the research.
- 3) Additional sources of data may be employed to compensate for weaknesses in the original data collection plan. In the third year of an evaluation of a Parole Officer Aide Program, new data were gathered to address questions which had remained unresolved by earlier research.

 Simulations or formal modeling may be used to estimate information not available from the data. This approach was used by Abt Associates in an evaluation of pre-trial intervention; similarly,

a study on jury management used simulation to study a situation which would have been intractable by other means.

- 5) Exploratory data analysis and theory-building approaches may help to make sense of unexpected or apparently contradictory results. One example of this approach is shown in an evaluation of a Probation Subsidy Program. (In this case, the author's attempt to formulate a theory which would explain the unexpected findings was relatively weak and unconvincing: this need not always be the case, however.)
- 6) The use of multiple control groups (or non-equivalent groups as a back-up for true control groups) can help guard against failures in implementing the experimental design. This factor turned out to be crucial to an evaluation of pre-trial release. In this case, the design for randomized selection of experimental and control groups was not properly implemented, and it was only the planned use of multiple non-equivalent control groups in addition which salvaged the experiment.
- 7) The experimental or data collection period may be extended if it is clear that conclusive results have not yet been reached, or if problems have delayed program implementation. This would have been highly desirable, for instance, in a court scheduling study, where changeover difficulties during the intended trial period prevented any conclusive evaluation of the proposed new scheduling techniques.

Communication

Obviously, the more aware evaluators are of program changes, the easier it will be to evaluate the evaluation plan accordingly. The only way this awareness can be developed is through regular interaction and communication with program staff. In addition, if, as is desirable, the evaluation is being conducted during program implementation, interim results or insights may be put to best use by being fed-back to the program staff as they come up. The item aimed at the communication issue was, "Describe any feedback between evaluators and program staff." Responses were as follows:

FEEDBACK BETWEEN EVALUATORS AND PROGRAM STAFF

DECONCE		N	Ø		
RESPONSE		<u>N</u>	%	Ċ.	
YES	Эł	49	25		2
NO		87	44		
NOT APPLICABLE		61	31		
			1000 - 1000 		
	Total = .	197			
	Missing				

As the responses to this question do not lend themselves to-definitive conclusions, it will be necessary to investigate the issue further with the author and consumer questionnaires. Some emerging patterns may be discussed, however.

Positive responses to this question frequently contained comments about the formative functions served by this feedback. The key issue here is user-orientation. Despite the obstacles to formative evaluation, such as inflexible experimental design, it is important to consider alternative ways of getting helpful information into the hands of program staff during a long term evaluation.

The non-use of reports may often be traced to a time-lag problem, meaning that by the time the evaluation is completed, the program may have been substantially transformed or even discontinued.

Other comments about feedback fell into two general cases:

 There was a high degree of communication (although summative rather than formulative) and cooperation between staffs which smoothed the way for the evaluation to proceed;

El.

12

2. There was an obvious degree of tension or conflict between staffs.

The relatively high proportion of "n.a." responses to this question was due to a number of factors. Based on the readers' comments, it seems that about half of the "n.a." responses occurred in cases in which the evaluation report simply didn't provide enough information for the reader to draw any conclusions. (For this reason, the question of feedback will be pursued further through the author and consumer questionnaires.) In about a quarter of the cases the feedback question was not directly applicable because the evaluation was performed by the program staff. The remaining 25 percent of n.a. responses occurred in cases which were overviews of a field or had similar emphases.

OUTPUT

For our present purposes, the major output considerations are accessibility and use of the final report of the evaluation. There are two aspects to accessibility--presentation and availability.

One of the most basic requirements for a genuinely useful evaluation is that data and the consequent analysis be presented in a clear fashion. The information that inspired conclusions should be readily understandable and complete enough for re-analysis by the reader: this is a way of assuring the integrity of the research.

In order to locate deficiencies in data presentation, we asked the readers "Is the data presentation adequate?" 'As shown in Table 20, the majority (63 percent) of evaluations received a positive rating on this item, indicating that presentation was not a major problem. The social service categories tended to have somewhat more problems with data

TABLE 20

DATA PRESENTATION

Is the data presentation adequate?							
Response Program	YES N	(%)	NO N	(%)	sub- total	not applicable	Total
assistance/plan- ning/resource allocation	7	(44)	9	(56)	16 💊	1	17
training	14 i	(74)	5	(26)	19	ε σ	19
corrections	27	(54)	23	(46)	50	4	54
police- community relations	8	(44)	10	(56)	18	1	19
pre-trial release	7	(88)	1	(12)	8	Ĩo	8
courts & jury management	11	(100)	0	्र (0)	11.	0	11
police logistics	34	• (79)	9	(21)	43	2	45 · · ·
AVM/CAD & information systems	6	(46)	7 ((54)	13	1	14
miscellaneous	5	(71)	2	(29)	7	0	7
TOTALS	119	(64)	67	(36)	186	9	195

Missing = 5

÷

17

4' Q

presentation than did police logistics. This may indicate that evaluators have difficulties presenting qualitative data: comments made under other questions would seem to confirm this hypothesis. Evaluators often fail to give representative samples of interviews; or of observation results, thereby lessening the credibility of the conclusions reached. Some reports, however, did do a good job of presenting qualitative data, judging by readers' comments.

Four problems seemed to be generic among those programs which were judged as having presented data inadequately. These were noted in most or all program areas, although the non-logistical are the most common offenders. These problems were:

- 1. <u>Consistency</u>. It was noted several times that the data presented were not consistent with the measures and/or sources chosen by the evaluator. Evaluators would conduct interviews, for example, but provide no data on the interviewing process or outcomes. Data were sometimes tossed to the reader with little or no explanation of how or why it fit into the theory or analysis;
- 2. <u>Completeness</u>. For qualitative methods, summaries were often used when more detail was needed. Similar problems occurred with quantitative data, especially when it came to presentation of aggregated results when it would have been better to present them in more raw form. Many evaluations did not contain enough information for the reader to re-analyze the report and confirm the conclusions. In both qualitative and quantitative studies the presentations were often far too sparse;

Legibility. If evaluations are going to be user-oriented they should be readable. Although "readability" was not frequently mentioned as a problem (by graduate students immersed in the field, n.b.), the presentation of too much data was. An overabundance of detail can render an evaluation almost as useless as one with no data presentation, especially from the practitioners' point of view م المعلم المعلم المعالم المعالم المراكبة المعالم المعال <u>Correctness</u>. There were some comments about improper grouping of data, incorrect calculations, use of statistical tests when N's were too small, etc. (See the section on methodology and methods).

For evaluations to be useful, it is imperative that results and interpretation of results be presented legibly, completely and correctly. The possibility should be open for the reader to reinterpret the results and confirm evaluation integrity. A good many in our sample did not meet some or all of these criteria.

Presentation is only one aspect of the accessibility of final reports: the other is availability. Our efforts to obtain the evaluation reports needed to do the research may be summarized as follows:

Our original search target was 283 documents: through a process of elimination we eventually obtained 232 documents, at an average rate of 1.5 requests per document (358 requests had to be processed in order to obtain these 232 documents), using 68 different sources.

Of the original documents ordered, 210 were ordered using information from the NCJRS printout. Out of these, 34 were only obtained after trying a second source, and 2 of them required three letters, for a total of 36 NCJRS problem cases.

An additional 20 documents were ordered from the NCJRS printout and came back listed as "missing" from the NCJRS library or as being out of print at the source, i.e., these 20 were simply unobtainable. Fifty-three reports were ordered from source documents other than the NCJRS printout. The sources checked through to get these 53 documents included: individual book publishers, universities, National Technical Information Service (NTIS), Sage Publications, Abt Associates, Inc., MITRE Corporation, U.S. Government Printing Office, The Urban Institute, International City

Management Association (ICMA), Project SHARE, Rand Corporation, Police Foundation and the International Association of Chiefs of Police. In most cases the NCJRS Document Loan Program <u>does</u> have a document if it says it does (unless it has been borrowed by another user and not returned, or if it is out on loan to another user and isn't available for a few months). The main problem occurred in cases where a company, agency or university was listed as the principal source for a document, and in following the lead we would discover that the source was out of business, and would be referred to another source. In some cases a helpful individual in one of the referred agencies would send us a last copy of a document as a favor or private loan (our requests were worded most urgently). It is likely that if many people were to write for this same document this practice would not be continued.

The sources are not kept up to date on the NCJRS printout. This may be because NCJRS does not get enough feedback from users (for example, we have not yet told them of the 36 problem reports we had). It is likely that the average person might not want to let all that time elapse or write a series of letters in order to obtain one document.

Finally, retrieval problems were not limited to the NCJRS printout. Multiple requests also had to be made for about 20 of the 53 documents ordered through other sources.

It should be clear from the above report that although evaluations of criminal justice programs are for the most part available from the Document Loan Service of the National Criminal Justice Research Service (NCJRS), the procedure for obtaining them is long, complex and frustrating. Managers of criminal justice programs may have the training, patience and staff needed to follow this procedure through to the end: in many

64

Renard AME

instances local government officials may not have the necessary staff and/or expertise. Community leaders and concerned citizens groups very likely would not be able to use this method as successfully as someone as persistent and articulate as Dorothy Green (although naturally they would not need to get hold of as many documents).

Use

Relatively few evaluation reports indicated that evaluation findings were used in actual decision-making. Whether evaluators felt that this was not a significant component of the evaluation report or whether this is a true indication of non-use is not entirely clear at this time. The timing of the publication of the evaluation report could also be a factor here.

The indication of use did not vary among the agencies responsible for the evaluations. Studies conducted by the Police Foundation, for example, were generally as likely to indicate the use of findings as were studies conducted by the State Planning Agencies. There was little variation among subject areas as well. Evaluation reports in the field of pre-trial release and corrections seemed somewhat more likely to indicate evaluation use than studies in other substantive areas of our sample. It is reasonable to suspect that this may have had more to do with the timeliness of a particular issue than with any inherent quality of the evaluations themselves. Nonetheless one might want to review these evaluations to determine if one <u>type</u> of evaluation is consistently used more often in decision-making. These issues will be explored further via the author and consumer questionnaires.

Timeliness is a serious problem affecting the utilization of

65

-

evaluations. There were indications in several of the evaluation reports that the results were received by program staff too late to affect the decision-making process. This problem was discussed more fully in the section on communication, and will be pursued further in the second stage of the research.

Several articles on evaluation use make note of the oral tradition in governmental decision-making. The claim is that knowledge that is transmitted by word of mouth tends to have greater impact than the written word. If this is indeed the case, evaluators might consider alternate or complementary ways of disseminating their findings. Oral presentation of findings prior to publication could be a useful tool for capturing project staff reaction and suggestions which could perhaps be incorporated into the final report. Other advantages of continuous and/or timely communication of findings were discussed in the section on communication and flexibility.

Since so few evaluators reported that their findings were or were not used in decision-making, we must ask if evaluators should give any indication of evaluation use. There are at least two reasons why such information would be useful to the reader of an evaluation:

> Evaluations are not produced in isolation. A perfectly reasonable evaluation may fail to influence decision-making because of political reasons. It still could be useful to managers of similar programs in different jurisdictions, by indicating which political gitfalls to avoid;

2. It is important for policy-makers to be able to assess 'the responsiveness of the administrative and operational structure of social action programs to evaluation of their work.

The study tried to determine whether the structures of inquiry used in the evaluations could be used for periodic review by the program staff and by

i a si

others interested in a similar program. In general, the evaluations in

our sample tended to score poorly in this regard.

TABLE 21

POTENTIAL FOR PERIODIC REVIEW

Could this type of evaluation periodic review?	on be adapte	ed for use	in
RESPONSE	N	%	
YES .	·85	45	
NO	105	55	
TOTAL	190-	100	
(missing or no answer = 10)		

From the researchers' comments, it appears that an evaluation is suitable. for use in periodic review when it has a fairly strong process component and/or a strong and appropriate methodology with accurate methods of data collection and analysis.

CONCLUSIONS

The results of this phase of research may be summarized as follows:

-Basic inputs to the evaluation effort are rarely documented in the evaluation reports: this is the case for the budget, timing, duration and planning of the evaluation.

-Evaluations sponsored by State Planning Agencies and the Police Foundation tended to be planned prior to program implementation.

-Most (66%) of the evaluations in our sample took place during program implementation/operation.

-Those studies that were conducted prior to program implementation (5%) were either small pilot studies preceding a large experimental program, or they were "evaluability assessments" or simulations.

-Only 22% of the evaluations in our sample were conducted by in-house personnel; it was difficult to determine the background of people conducting the evaluation for almost the entirety of our sample.

-The goals, resources and perceptions of purpose of evaluation vary more by agency undertaking the evaluation than by subject area.

-Police Logistics and pre-trial release reports and programs scored well on goal specification, while social service reports and programs gave a relatively poor showing.

-The issue of target population was not discussed by the evaluators in 1/3 of our sample. A slight majority of reports did not consider whether the program had been implemented as designed, and description of program activities is frequently inadequate as well.

-Experimental and quasi-experimental design are the most popular evaluation types, followed by narrative case studies; there was almost no use of statistical or formal models.

-Narrative case studies, input evaluations (or audits) and general outcome evaluations were generally poorly matched to the substantive program they were being used to evaluate.

-The most common methods used were descriptive statistics, several types of qualitative analysis, regression and ANOVA. Suitability scores on methods were not particularly outstanding.

-All pre-trial release and AVM/CAD studies received a positive rating on the adequacy or proper use of measures. The most widespread problems were misapplication of common statistical techniques and difficulties in attributing outcomes to program activities, i.e., poor choice of performance measures. -Administrative records are the most commonly used source of data. Attempts were made to use multiple sources, particularly in the social service categories. Evaluations of training programs tended to use less than suitable sources of data.

-There is a generalized lack of documentation of data collection procedures, and data were sometimes poorly used once obtained. A complementary problem is poor presentation, more so in qualitative than in quantitative studies.

-From the evaluation reports it is often difficult or impossible to assess how the evaluators would have or had reacted to changed circumstance. A number of avenues are open to evaluators to enhance the flexibility of their studies.

-Relatively few evaluation reports indicated whether evaluation findings were used in actual decision-making, with no variation by agency.

Many of the above points are manifestations of the basic problem with the criminal justice evaluations in our sample, namely that quite frequently the evaluation methodology used is not well matched to the type of program being evaluated. There has been little or no attempt, not to say success, at combining methodologies to achieve the purpose of evaluating a particular program.

marian (T

A contributing factor seems to be that it is not common practice to have well-structured hypotheses or mental models concerning how the program should work. It is very important that the evaluator have some notion of how program activities are linked to desired outputs and to other social, economic and political activities in the subject community: in many instances, the use of statistical or other formal models would help immensely. The point of stressing the need for articulated hypotheses is to wean evaluators away from the textbook formulas to which they were taught to adhere with little regard for circumstances. As selection of hypotheses by administrative means is equally undesirable, it is necessary to develop some sort of "performance measures" by which to assess the efficacy of theoretical models that might be used in criminal justice

evaluation in the future.

On a different level, difficulties in applying various types of social science methods and measures were frequently manifested. They occur throughout our sample, however, a major problem seems to be that evaluators attempt, in good faith, to apply quantitative methods whereever they thought they might be appropriate. This could be due to input constraints on the evaluation, or to misunderstanding of the technical complexity of some of the measures. Common sense occasionally gets lost in the pursuit of elegant methods. In terms of evaluation usability, one of the more serious problems confronting a decision-maker is the final report (of the evaluation) itself. Final reports frequently arrive too late to influence decisions to which they may have had relevance. Whatever the timing, they often present very incomplete pictures of the program and of the evaluation: information on the inputs to and process of the evaluation, or of the program, is often impossible to obtain from the reports. This is unfortunate because it prevents the decision-makers from making a fair assessment of the program, and inhibits improvement of evaluation and hence program practice.

In fact, in order for us to make recommendations regarding evaluation practice, we must first uncover just this kind of input and process information. To do this, we are administering questionnaires to the authors (evaluators) and consumers (program managers and funders) of the evaluation reports which we read. These questionnaires are designed to elicit information on the budgeting, timing, planning and design of the evaluation (inputs), interaction between program staff and evaluators, e.g., communication (process), and on the ultimate use of the evaluation.

Responses to these questionnaires will be cross-checked with each other and with the original reader questionnaires that were used to evaluate the reports.

 $\langle \gamma \rangle$

õ

O

Ô

°, J

÷.

FOOTNOTES

- 1. Some of the more well-known evaluations, say those supported by the Police Foundation or by LEAA's National Institute of Law Enforcement Criminal Justice, were selected independently of the NCJRS listings.
- 2. R.C. Larson, "A Framework for the Comprehensive Evaluation of Evaluations," to appear.
- 3. Kaplan, Edward H. (1978) <u>Evaluating The Effectiveness of One- Versus</u> <u>Two-Officer Patrol Units</u>, Technical Report No. 153, Operations Research Center, M.I.T.

Kaplan, Edward H. (1979), <u>Models For The Evaluation of Treatment-</u> <u>Release Corrections Programs</u>, Technical Report, Operations Research Center, M.I.T.

- 4. Irwin Deutscher, "Toward Avoiding the Goal Trap in Evaluation Research" in Francis G. Caro (ed.) <u>Readings in Evaluation Research</u>, 2nd edition (New York: Russell Sage Foundation, 1977) pp. 221-239.
 - Donald T. Campbell, "Reforms as Experiments" in Elmer L. Struening and Marcia Guttentag (eds) <u>Handbook</u> of <u>Evaluation Research</u>, Vol. 1 (Beverly Hills: Sage Publications, 1975) pp. 71-137.

A

2

	Title	Author(s)	Published	Source/Status
•	"Evaluation Report on the Model Cities Team Policing Unit of the Holyoke (MA.) Police Dept."	J. Angell, et al.	1972	NCJRS Document Loa
•	"Cleveland Impact Cities Program- Deterrence, Detection, and Apprehension, Operating Program Final Evaluation Report"	Clev. Impact Citles Program	1975	NCJRS Document Loa
•	"Holyoke (MA.) Team Police Experiment-Evaluation Report" and Supplemental Reports & Appendices	Holyoke Police Department	1973	ŃĊJŔŚ Document-Loa
•	"Cakland Police Department's Digital Communications System"	Oakland Police	1972	Project Owned
•	"PATRIC (Pattern Recognition and Information Correction) Evaluation Report, March 5=April 21/73"	Calif. Council on Criminal Justice	1973.	NCJRS Document Loa
•	Police Personnel Management Information Systems: The Dallas and Dade County Experiences	Police Foundation	1977	, Proječt Öwned
•	The Crime Control Team - An Element of an () Offensively Deployed Municipal Police Department	General Electric Elec: Laboratory	1970	Project Owned
	<u>PAR (Pooling All Resource's) Policing - Final Report</u>		1973	NCJRS, Microfiche Project Owned
•	Albuquerque Police Department, Property Crime, Reduction Program	W.V. Niederberger W.F. Wagner	1974	NČJRS, Microfiche Přoject Owned
	<u> Crime-Specific 2 Burglary Program - Report on</u> <u>Evaluation</u>	System Development . Corporation	1975 🚎	NCJRS, Microfiche Project Owned
•	<u>Baltimore-Impact Courts Program - Evaluation</u> <u>Report</u>	Baltimore Mayor's Coordinating Council on Criminal Justice	1974	NCJRS, Microfiche Project Owned
	Evaluation of San Francisco Police Computer- Assisted Dispatch Project	W.R. Partridge	1975 ·	NCJRS, Microfiche Project Owned
•	Community Sector Team Policing	Cincinnati Police	1974	NCJRS, Microfiche Project Owned

51

APPENDIX

Title	<u>Author(s)</u>	Published	_ Source/Status
L4. <u>Team Policing Planning Guide</u>	Los Angeles P.D.		NCJRS, Microfiche Project Owned
15. <u>Delaware County Total Information System</u> <u>Project - Final Evaluation Report</u>	L. Polansky	1975	NCJRS, Microfiche Project Owned
16. "Evaluation of Operation Identification as Implemented in Illinois"	H.W. Mattick, et al.	. 1974	Project Owned
17. <u>Hartford (Ct.)[©] Housing Authority Security</u> <u>Patrol - Evaluation Report</u>	J. Carmen, et al.	1972	NCJRS, Microfiche Project Owned
18. <u>New Haven (Ct.) Case Incident Regional Reporting</u> System (CIRRS) Exemplary Project Validation Report	Abt Associates	1976	NCJRS, Microfiche Project Owned
19. Newark (Ca.) Police Department - Project Stop (Master Plan) 1st Year, October/71-September/72	Newark Police Department	1972	NCJRS, Microfiche Project Owned
20. <u>Atlanta - Impact Program - Master Plan</u>	Atlanta Regional		NCJRS, Microfiche Project Owned
21. <u>Riverside (Ca.) Police Department Project ACE</u> (Aerial Crime Enforcement)	R.E. Hoffman	1972	NCJRS, Microfiche Project Owned
22. "Special Police Units in Michigan: An Evaluation"	R.G. Lewis, et al.		Project, Owned
23. "Penn. Community Treatment Services: An Evaluation and Proposed Evaluation Information System"	n Informatics, Inc.	`1972 😞	Project Owned
24. "Systems Analysis Training Program for Beverly Hills Police Department" Volumes I, II, and III	Beverly Hills Police Department	1972	Project Owned(I), NCJRS Document Loan (II, III)
25. "Social Evaluation Research - The Evaluation of Two Police Patrolling Strategies" <u>Journal of</u> <u>Applied Behavior Analysis</u> , Vol. 8, No. 4	Schnelle, et al.	1975	Project Owned
26. "Computerized Scheduling of Police Manpower, Volumes 1 and 2"	N.B. Heller	1973	Project Owned

	Title	Author(s)	Published	Source/Status
27.	"Evaluation of Operations Neighborhood"	D.I. Specht		Project Owned
28.	"Improving Patrol Productivity, Volume I, Routine Patrol; Volume II, Specialized Patrol"	W.G. Gay,et al.	1977	Project Owned
29.	"Final Evaluation for Grant #1161 (Burglary Reduction Program)"	Seattle Police	1975	Project Owned
30.	"Evaluation of a Police-Implemented AVM System: Phase I," A Summary Report	Public Systems Evaluation, Inc.	1976 	Project Owned
31.	"An Evaluation Report of the Worcester Crime Impact Program" and Appendices	Public Systems Evaluation, Inc.	1975	Project Owned
32.	"Examination of Three Data System Projects - High Impact Anti-Crime Program"	L.A. Greenfeld	1975	NCJRS, Microfiche Project Owned
33.	"Salt Lake City - Strategic Patrol and Coordination Effort (SPACE) - Federal Grant Evaluation, 73/74"	-Salt Lake City	1974	NCJRS, Microfiche Projecť Owned
34,	"Albuquerque/Bernalillo County - Criminal Justice Action Plan - 1975 - Concepts in Criminal Justice"	Albuquerque Met. Crim. Just. C.C.	1975	NCJRS, Microfiche Project Owned
35.	"Report on Investigative Effectiveness - * A Comparison of Three Investigative Models"	The Urban Inst.	1974	NCJRS; Microfiche Project Owned
36.	"St. Petersburg - Polica Department - Aviation Unit - Evaluation Report"	St. Petersburg Police Department	1974	NCJRS, Microfiche Project Owned
,37.	"Crime-Correlated Area Model - An Application in Evaluating Intensive Police Patrol Activities"	F.S. Budnick	1972	NCJRS Document Loan
38.	"Evaluation of the Community Centered Community	Wright State Univ.	1971	<u>NCJRS Document Loan</u>
(-, -, 0)	Team Policing Program"			
39.	"Philadelphia - Police Department - West Philadelphia Strike Force Act 1, Act 2, Final Report	J. Cooper, et al.	1974	NCJRS Document Loan

Reader: Edward H. Kaplan

SELECTED SAMPLE OF 200 EVALUATION DOCUMENTS - APPENDIX B

	Reader: Edward H. Kaplan SELECTH	SELECTED SAMPLE OF 200 EVALUATION DOCUMENTS - APPENDIX B			
	Title	Author(s) I	ublished	Source/Status	
40.	"Hawaii - Law Enforcement Program - Evaluation of Selected Projects"	C.T. Araki, et al.	1975	NCJRS Document Loa	
41.	"Los Angeles Police Department - Crime Specific Team Policing-Final Evaluation Team 28"	Los Angeles Police Department	1974	NCJRS Document Loa	
42.	"Personal Patrol Car Programs - Evaluation Report - Prince George's County Police Department"	Anon	1973	NCJRS Document Loa	
43.	"A Review of Six Research Studies on the Relation- ship Between Police Patrol Activity and Crime"	J.S. Dahmann	1974	NCJRS Document Loa	
44.	"An Examination of the Impact of Intensive Police Patrol Activities"	F.S. Budnick	1971	NCJRS Document Loa	
45.	"Crime Reduction in Albuquerque - Evaluation of Three Police Projects"	P.M. Sears	1973	NCJRS Document Loa	
46.	"Examination of Police Patrol Effectiveness - High Impact Anti-Crime Program"	J.S. Dahmann	1975	NCJRS Document Loa	
47.	Policewomen on /Patrol (Final Report)	P.B. Bloch and D. Anderson	1974	Project Owned	
48.	Patroi Staffing in San Diego (One- or Two-Officer Units)	J.E. Boydstun, et al.	1977	Broject Owned	
49.	Field Evaluation of the Hypercube System for the Analysis of Police Patrol Operations: Final Report	The Institute for Public Program Analys	1977 is	Project Owned	
50.	An Experiment to Determine the Feasibility of Holographic Assistance to Fingerprint Identification	Project Search	1972	Project Owned	
51.	Random Digit Dialing, Lowering the Cost of Victimization Surveys	Police Foundation	1976	Project Owned	
52.	The Cincinnati Team Policing Experiment, A Technical Report (Volume I & II)	The Urban Institute	1977	Froject Owned	

Ξō.

۵.

02

يقور معركتك

0

Ġ.

ι¢γ and the C an an an the second second

	Title	Author(s)	ublished	Source/Status
53.	Managing Investigations: The Rochester System	P.B. Bloch and J. Bell	1976	Project Owned
54.	The Kansas City Preventive Patrol Experiment A Technical Report	The Police Foundation	1974 ·	Project Owned
5.	Police Response Time, its Determinants and Effects	Midwest Research Institute	1976 "	Project Owned
6.	San Diego Field Interrogation, Final Report	J.E. Boydstun	1975	Project Owned
7.	Countywide CAPER Project, 1974-1975 Report	CAPER	1975	NCJRS Document Loa
58.	"Patrol Evaluation Research: A Multiple Baseline Analysis of Saturation Police Patrolling During Day and Night Hours" <u>Journal of Applied Behavior Anal</u>	J.F. Schnelle, et al. <u>ysis</u>	1977	Project Owned
9.	The Indianapolis Police Fleet Plan	Urban Institute	1970	Project Owned
0,	An Evaluation Report of an Alternative Approach in Police Patrol: The Wilmington Split-Force Experiment	Public Systems Evaluation, Inc.	1977	Project Owned
1.	Response Time Analysis, Executive Summary, Vol. I/II	Kansas City P.D.	1977	Project Owned
2 -	Three Approaches to Criminal Apprehension in Kansas City: An Evaluation Report	T. Pate, et al.	1976	Project Owned
3.	<u>Operational Analysis of Police Field Force</u> <u>Command & Control in San Jose</u>	Sylvania Electronic Systems	1968	Project Owned
4.	"Connecticut Justice Commission, Summary of Evaluations"	Conn. Justice Comm.	1978	Project Owned
5.	"Urban Field Test of Four Vehicle Location Techniques"	MITRE Corp.	1973	Project Owned
16 .	"Vehicel Location & Status Reporting System (LOCATES), Phase II, Final Report"	City of Montclair Police Department	1974	Project Owned

Je







	Reader: Edward H. Kaplan SELI	ECTED SAMPLE OF 200 EVA	LUATION DOCU	MENTS - APPENDIX B
67.	Title "Automated Status Reporting Police Communications Study: Final Report	Author(s) Applied Technology for Chino P.D.	Published 1971	<u>Source/Status</u> Project Owned
68.	<u>Atlanta Impact Program - Master Plan</u>	Atlanta Regional Commission	1972	NCJRS, Mictofiche Project Owned
	Reader: Cheryl Mattingly			
69.	San Diego Community Profile Final Report	J.E. Boydstun M.E. Sherry	1975	Project Owned
70.	Project New Pride, Denver Colorado	C.H. Blew, et al.	1977	Project Owned
71.	New York City Police Department Street Crime Unit - An Exemplary Project	Abt Associates	1975	NCJRS, Microfiche Project Owned
72.	The Police and Interpersonal Conflict: Third- Party Intervention Approaches	Police Foundation	1976	Project Owned
73.	Community-Based Corrections Program, Polk County		1973	Project Owned
74.	Community-Based Adolescent Diversion Program		1977	Project Owned
75.	"Program Area Local Correctional Institution Rehabilitative System Management and Service Delivery" Final Report	Evaluation Unit of the New Jersey Stat Law Enforcement Pla		Project Owned
76.	"Program Area Improvement of Police Service to Juveniles"	As Above	1977	Project Owned
77.	Preventing Delinquency Through Diversion - The Sacramento County Probation Department 601 Project- A Third Year Report	R. Baron and F. Feeney	1974	NCJRS, Microfiche Project Owned
78.	Pre-Service and In-Service Training of Georgia Correctional Personnel, An Interim Evaluation	J.A. Nosin	1975	NCJRS, Microfiche Project Owned
79.	First Year Development of a Master's Degree Program in Judicial Administration	1 J.L. Fazio	1972	NCJRS, Microfiche Project Owned

0

* ;

	Title	Author(s)	Published	Source/Status
0.	"Executive Summary: Model Evaluation Project: Youth Service Bureaus in Michigan"	Criminal Justice Systems Center Staff		Project Owned
1.	Kansas City (Mo.) Peer Review Panel - An Evaluation Report	Pate, et al.	1976	Project Owned
2.	"The Elementary School Child's Perception of Police and the Police Function" An Evaluation Study of the Officer Friendly Program	University of Chicag	o 1972	Project Owned
3.	"Experiment in Delinquency Prevention and Control"	R. Pooley	1971	Project Owned
4.	Pivotal Ingredients of Police Juvenile Diversion Programs	M. Klein	1975	NCJRS, Microfiche Project Owned
5.	"Santa Clara Criminal Justice Pilot Program - Final Report, Phase I"	American Justice Institute	1971	Project Owned
6.	"Evaluation of Five Drug Treatment and Rehabilitation Projects - Cluster Evaluation"	G. Fink, et al.	1974	NCJRS, Microfiche Project Owned
7.	"Cluster Evaluation of Five Diversion Projects - Final Report"	A.K. Bean and F.R. Campbell	1974	NCJRS, Microfiche Project Owned
8.	"Evaluating Drug Treatment Programs - A Review and Critique of Some Studies on Programs" <u>Drug Forum</u>	B. Sugarman	1974	Project Owned
9.	"Northeast Denver Youth Services Bureau Final Evaluation Report"	Behavioral Research Institute	1974	Project Owned
0.	"Philadelphia Neighborhood Youth Resources Center - An Exemplary Project"	Anon	1975	Project Owned
1.	"Portland State University - Police-Community Relations Evaluation Report"	Portland State University	2	Private Loan
2.	"Effect of Using the Police Radio in Teaching the New Criminal Code to Kentucky Police Officers"	D.J. Wiechman	1973	NCJRS Document Lo

Reader: Cheryl Mattingly

SELECTED SAMPLE OF 200 EVALUATION DOCUMENTS - APPENDIX B

	Title	Author(s)	Published	Source/Status
93.	"Tennessee - Law Enforcement Training Academy - Evaluation Report"	Bettiol, et al.	1974	NCJRS Document Loan
94.	"Massachusetts Police Institute - Evaluation"	A.D. Little	1976	NCJRS Document Loan
95.	"Evaluation of the Washington Criminal Justice Education and Training Center"	Fogarty, et al.	1974	NCJRS Document Loan
96.	"National Crime Prevention Institute - Final Progress Report, Fiscal Year 1975/1976"	National Crime Prevention Institute	1976	NCJRS Document Loan
97.	"Police Management Career Development Seminars Part 2 - Evaluation Report"	Anon	1976	NCJRS Document Loan
98.	"Pilot Police Project - A Description and Assessment of a Police-Community Relations Experiment in Washing		1972	NCJRS Document Loan
99.	"Arrest Decisions as Prelude to ?: An Evaluation of Policy Related Research, Volume I: Administra- tive and Training Script"	M.G. Neithercutt	1974	NCJRS Document Loan.
100.	"Arrest Decisions as Preludes to ?: As Above, Volume II: Study Design, Findings, and Policy Implications"	M.G. Neithercutt W.H. Moseley	1974	NCJRS Document Loan
101.	"Police-Community Action - A Program for Change in Police-Community Behavior Pattterns"	T. Eisenberg	1973	NCJRS Document Loan
102.	"Zero-Zero-Nine: A Report"	D.H. Burns	?	NCJRS Document Loan
103.	"Evaluation Report of the Narcotics Education League's Residental Treatment Program for Chicano Heroin Addicts"	J.H. Langer	1975	NCJRS Document Loan
104.	"Minnesota - 180 Degrees, Inc Community Re-Entry Center - A Preliminary Evaluation Report"	Minn. Governor's Comm. on Crime Prevention & Control	1974	NCJRS Document Loan
105.	"Minnesota - Police-School Liaison Projects - An Evaluation"	As Above	1973	NCJRS Document Loan

Reader: Cheryl Mattingly

SELECTED SAMPLE OF 200 EVALUATION DOCUMENTS - APPENDIX B

La)

E.

8.27

	Title	Author(s)	Published	Source/Status
106.	"Evaluation of the Temple University Human Relations Training Program for the Philadelphia Police Dept."	Bartell Assoc.	1974	NCJRS Document Loan
107.	"New Jersey - Police Training Commission - Mobile Training Units, V.1, Final Report Project Evaluation"	L.A. Cullo	1968	NCJRS Document Loan
108.	"Police Foot Patrol - An Evaluation"	R.T. Lynch	1971	NGJRS Document Loan
109.	"Community Service Officer - Cluster Evaluation"	Booz-Allen and Hamilton, Inc.	1974	NCJRS Document Loan
110.	"West Virginia - Comprehensive Training Program for Correctional Personnel -Final Narrative Report, November 1, 1969 - May 31, 1970"	West Virginia University	1970	NCJRS Document Loan
111.	"Answer to a Challenge - Final Report on In-Service Training for Correctional Personnel"	Eastern Kentucký University	1969	NCJRS Document Loan
112.	"Oregon Correctional Training Systems Project Developmental Phase Final Report"	D.R. Rinehart	1969	NCJRS Document Loan
113.	"Statewide Penal Code Training - An Evaluation of Grants A-70-176-53, A70-176-53CC, and A71-2111-152"	N. Robb	1973	NCJRS, Microfiche Project Owned
114.	"Community Treatment and Research Program for Juvenile Offenders - Final Report"	M.G. Itkin	1975	NCJRS, Mocrofiche Project Owned
115.	"Des Moines Project - Coordinating Community Corrections - Training Handbook"	D. Boorkman, et al.	1975	NCJRS Document Loan
116.	"In-Service Training for Law Enforcement Personnel - Final Report"	M.L. Brazeal	1970	NCJRS Document Loan
117.	"Developmental Laboratory for Correctional Training - Interim Report"	Southern Ill. Teaching & Research	? Ctr.	NCJRS Document Loan
118.	Santa Clara County Pre-Delinquent Diversion Project, Second Year		0 - 10 - 10	
119	Santa Clara County Pre-Delinquent Diversion			

Project, First Year

Reader:	Cheryl	Mattingly

SELECTED SAMPLE OF 200 EVALUATION DOCUMENTS - APPENDIX B

and a second second

	Title	Author(s)	Published	Source/Status
120.	Criminal Justice Education: The End of the Beginning	John Jay College of Crim. Justice	1978	
121.	Crisis Intervention Training - An Experimental Evaluation Program in Immediate Action Decision Making	Trenhelm & Whiteneck	1974	NCJRS Document Loan
122.	National Youth Project Using Mini-Bikes - Annual Report, Nov. 16, 1973 - Dec. 31, 1974	F.Y. Hoshiyama	1975	NCJRS Document Loan
123.	National Youth Project Using Mini-Bikes Annual Report, September 2, 1972 - Nov. 15, 1973	F.Y. Hoshiyama	1974	NCJRS Document Loan
124.	"Impact of Training on Job Related Decisions - An Evaluation of the Colorado Youth Workers Training Center"	Larson & Whiteneck	1973	NCJRS Document Loan
125.	Federal Juvenile Delinquency Programs, Second Analysis & Evaluation, Vol. 1	Office of Juvenile	?	
126.	<u>Time Out: A National Study of Juvenile</u> <u>Correctional Programs</u>	R. Vinter	1976	
127.	Models for Police-Public Interaction and Police Policy Development Procedures in Portsmouth, Virginia	Fitch, Morrow, and Gray	1973 ©	Project Owned
128.	Theory and Practice of Delinquency Prevention in the United States: Review, Synthesis and Assessment	J.P. Walker Ohio State Univ.	1976	NCJRS Document Loan
129.	Police Community Relations Training Program	DeYoung	1968	
	"Evaluation of the Development and Upgrading of Basic Judicial Skills: National College of the State Judiciary, Final Report"	Liacouras, et al.	1974	NCJRS Document Loan
131.	"Behavior & Attitude Modification in a Jail Setting"	Met. Dade County	1971	NCJRS Document Loan

	Reader: Cheryl Mattingly SELECT	ED SAMPLE OF 200 EVA	LUATION DOCUM	ENTS - APPENDIX B
132.	Title Community Treatment and Research Program for Juvenile Offenders - Final Report	Author(s) M.G. Itkin	Published 1975	Source/Status
133.	"Alternate Routes: A Diversion Project in the Juvenile Justice System," <u>Evaluation Quarterly</u>	G.R. Gilbert	1977	Project Owned
134.	"Evaluation and Case Study of a School-Based Delinquency Prevention Program"	P. Higgins	1978	
	<u>Reader: Vicki Bier</u>			
135.	Court Planning and Research: The Los Angeles Experience	D. McGillis & L. Wise	1976	Project Owned
136.	The Major Offense Bureau (MOB) Bronx County District Attorney's Office, New York		1977	Project Owned
137.	"Court Information Systems" Phase 1 Report	NEP	1977	Project Owned
138.	One Day/One Trial: Jury System, Wayne County, MI	K. Carlson	1977	Project Owned
139.	Central Police Dispatch (CPD), Muskegon County, MI		1975 ·	Project Owned
140.	Administrative Adjudication Bureau (AAB) New York State Department of Motor Vehicles	A. Halper	1975	Project Owned
141.	Law Officer Project in the Family Court of New York City - An Evaluation	NYU	1973	NCJRS, Microfiche Project Owned
142.	Philadelphia - Family Court - Research and Planning Unit, Refund Evaluation Report	D. Duffee & K. Wright	1975	NCJRS, Microfiche Project Owned
143.	<u>Philadelphia - Family Court - Research and Planning</u> <u>Unit - Update Evaluation</u>	D. Duffee & K. Wright	1975	NCJRS, Microfiche Project Owned
144.	"Pre-Trial Diversion/Intervention"	Minn. Gov. Comm.	1976	Project Owned

•		TED SAMPLE OF 200 EVA		. Q
145.	Title "Measurement Practice in Intensive & Special Adult Probation" Evaluation Quarterly, Vol. 2, No. 1.	<u>Author(s)</u> Banks, Rardin	Published 1978	<u>Source/Status</u> Project Owned
146.	New Haven (Ct.) Case Incident Regional Reporting System (CIRRS) Exemplary Project Validation Report	Abt Associates	1976	NCJRS, Microfiche Project Owned
147.	St. Louis Court Improvement Project - Project Review and Evaluation Report	St. Louis Comm. on Crime & Law Enforc		NCJRS, Microfiche Project Owned
148.	Philadelphia - Court of Common Pleas - Release on Recognizance Program	R.A. Wilson	1975	NCJRS, Microfiche Project Owned
149.	Evaluation of the National Center for Prosecution Management, 1971 - 1973	Greenwood, et al.	1974	NCJRS Microfiche Project Owned
150.	Seattle Pre-Sentence Counseling Program Exemplary Validation Report	Anon	1975	NCJRS, Microfiche Project Owned
151.	Analysis of Minnesota's Criminal Justice System	S. Coleman	1976	NCJRS, Microfiche Project Owned
152.	Los Angeles County - Sheriff's Department - Reserve Deputy Sherrif Program, Exemplary	Anon	1975	NCJRS, Microfiche Project Owned
153.	Dayton - Police Department - Neighborhood Assistance Officer Program, Exemplary	Anon	1975	NCJRS, Microfiche Project Owned
154.	"Philadelphia - Probation Department - Research and Development Unit - Final Evaluation Report"	J.C. Sternbach	1975	NCJRS, Microfiche Project Owned
155.	"Philadelphia - Court of Common Pleas - Research and Program Development Unit"	J.C. Sternbach	. 1975	NCJRS, Microfiche Project Owned
156.	"Criminal Justice Research Assistance Project - Final Report"	Zimmerman, et al.	1976	NCJRS, Microfiche Project Owned
157.	"Denver - Intensive Probation and Parole Supervision Project - Final Report"	P.W. Hemingway	2 2 2 2 2 2 2 2 2 2 2 2 2 2 2 2 2 2 2	NCJRS, Microfiche Project Owned

1. A.

Reader: Vicki Bier

- C_

SELECTED SAMPLE OF 200 EVALUATION DOCUMENTS - APPENDIX B

تي ينبد و

	Title	Author(s)	Published	Source/Status
158.	"Lancaster County (Pa.) - Volunteers in Probation and Parole - Final Report and Evaluation"	D.W. Trexler	1975	NCJRS, Microfiche Project Owned
159.	"Pretrial Release with Supporting Services for 'High Risk' Defendants - Three-Year Evaluation"	Brown, et al	1973	NCJRS, Microfiche Project Owned
160.	"Evaluation of the Specialized Units Project of the Pennsylvania Board of Probation and Parole"	M.V. Lewis, et al	1974	NCJRS, Microfiche Project Owned
161,	"Massachusetts Police Institution - Evaluation"	A,D. Little	1976	NCJRS Document Loan
162.	"Attorneys As Friends Out of Court: An Evalua- tion of the 1974 California Parole Aide Program"	G. Feis, et al	1975	Project Owned
163,	"Pre-Trial Release in Maryland - A Study of Mary- land District Rule 777"	National Council on Crime & Delinquency	1974	Project Owned
164.	"Cluster Evaluation of Narcotics Coordination Projects Including County-Wide Comp. Narc. Project"	R.E. Dizinno, et al	1974	NCJRS Document Loan
165.	"Community Sponsors and Support Teams in Corrections - An Experiment and It's Evaluation	M.V. Lewis, et al	1974	NCJRS Document Loan
166.	"Probation Officer Case Aide Project - Finel Evaluation - Phase I"	D.W. Beless, E.R. Re	st ?	NCJRS Document Loan
167.	"Probation Officer Case Aide Project - Final Evaluation - Phase II"	E.R. Rest, G.J. Busi	el ?	NCJRS Document Loan
168.	"Orange County (CA) Evaluation Progress of the Alternative Routes Project - Following 19 Months of Development and Demonstration"	G.W. Carter, et al	1973	NCJRS Document Loan
169.	"Parole Officer Aide Program in Ohio - An Exemplary Project"	R.R. Priestino, H.E. Allen	1975	NCJRS Document Loan
170.	"Only Ex-Offenders Need Apply - Exemplary Project"	C.H. Blew, et al	1976	NCJRS Document Loan

0.

Reader: Vicki Bier

damaran alio sat

SELECTED SAMPLE OF 200 EVALUATION DOCUMENTS - APPENDIX B

1

aje Starože	Title	Author(s)	Published	Source/Status
171.	"Report on Administration of the Frogram to Reduce Crime in Minnesota - Law Enforcement Assistance Administration - Minnesota Governor's Commission on Crime Prevention and Control"	U.S. General Accounting Office	1974	NCJRS Document Loan
172.	"Voluntary Selection of Drug Treatment Program Project - Final Report"	CA Dept. of the Youth Authority	1973	NCURS Document Loan
173.	"Evaluation of the California Probation Subsidy Program"	L.L. Kuehn	1973	NCJRS Document Loan
174.	"Evaluation of the Manhattan Criminal Court's Master Calandar Project - Phase I - February 1 - June 30, 1971"	J.B. Jennings	1972	NCJRS Document Loan
175.	"Volunteer Parole Aide Program, 2 Year Evaluation, 1972-1974"	Lipstein and Stebbins	s 1975	Project Owned
176.	"California - Office of Criminal Justice Planning- Strategic Evaluation Plan, Volume I"	J. Fisk	1975	NCJRS, Microfiche
177.	"Volunteer Progr <i>a</i> ms in Corrections: A Survey Report"	Amer. Bar Assoc., ABA Commission on Correctional Fac. and Services	1975	Project Owned
178.	Uniform Parole Reports: A National Correctional Data Systems	M.G. Neithercutt, et al	?	Project Owned
179.	"Criminal and Juvenile Courts in Mecklenburg County, North Carolina: Measurement and Analysis of Performance"	Clarke		Project Owned
180.	"Analysis of the Night and Weekend Arraignment Parts in the Bronx and Queens Criminal Courts"	Jennings		Project Owned
181.	"Scheduling Techniques for Municipal Court Traffic Sessions"	Fath		Project Owned

0°.-.

Reader: Vicki Bier

SELECTED SAMPLE OF 200 EVALUATION DOCUMENTS - APPENDIX B

	n de la companya de l	Author(s)	Published	Source/Status
182.	"Juror Waiting Time Reduction"	Pabst		Project Owned
183.	"National Volunteer Parole Aide Program Final Report and Evaluation - First Funding Period, 1971-1973"	Cochran		Project Owned
184.	"Norfolk Fellowship Foundation, Inc.: Massa- chusetts Correctional Institution, Norfolk"	Abt Assoc.		NCJRS Document Loan
185.	"Legal Services for Prisoners, Inc Topeka, Kansas"	Abt Assoc.		NCJRS Document Loan
186.	"Performance Measures Used in the Impact Program"	Siegel and Garse		NCJRS Document Loan
187.	High Impact Anti-Crime Program - National . Level Evaluation - Final Report"	E. Chelimsky		NCJRS Document Loan
188.	"Marin County TASC Evaluation, 1975"	Pick, et al	e regione e la provinción. Remaining de la companya	NCJRS Document Loan
189.	"The New Haven Pretrial Diversion Program - A Preliminary Evaluation (May 16, 1972 - May 1, 1973"	Freed, et al		Private Loan
190.	"Pre-Trial Intervention: A Program Evaluation of Nine Mcopower-Based Pre-Trial Intervention Projects Developed under the Manpower Adminis- tration, U.S. Dept. of Labor, Final Report"	Abt Assoc.		Project Owned
191.	"Santa Clara County Pretrial Release Program - Pretrial Release Program in an Urban Area"	Santa Clara County Pretrial Release Program		Project Owned
192.	"St. Louis High Impact Anti-Crime Program - Impact Evaluation Plan and Evaluation Progress Report"	MO Law Enforcement Assistance Coun- Cil - Region 5		NCJRS Document Loan
193.	"Evaluation and Case Study of a School-Based Delinquency Prevention Program: The Minnesota Youth Advocate Program"	P.S. Higgins	1978	Project Owned

ept., New York" by Project Screening	dential Community Prototype" g and Validation tional Management corgia" g and Validation g, County of Suffolk	J.L. Regens, W.B. Hobson C.M. Gray, et al Abt Assoc. Abt Assoc.	1978 1978	Project Owned Project Owned NCJRS Document Log NCJRS Document Log
ons: An Analytical H y Project Screening Southeastern Correct Council, Athens, Ge y Project Screening Project Teletraining opt., New York"	Prototype" g and Validation tional Management corgia" g and Validation g, County of Suffolk	Abt Assoc. Abt Assoc.	1978	NCJRŜ Document Lo
Southeastern Correct Council, Athens, Ge ry Project Screening Project Teletraining ept., New York" ry Project Screening	tional Management eorgia" g and Validation g, County of Suffolk	Abt Assoc.		
Project Teletraining pt., New York" by Project Screening	g, County of Suffolk			NCJRS Document Lo.
	and Validation			
	on Law and Justice,	Abt Assoc.		NCJRS Document Lo
luct Four - Assessme Knowledge Concernir	ent of the Present	National Center for State Courts		NCJRS Document Los
		Banks, et al		Project Owned
****	****	**	****	****
		d the following twenty	-five reports	
27, 30, 47, 53, 54	, 60, 62, 69, 75, 76,	81		
	Illinois" Evaluation of Pretr duct Four - Assessme Knowledge Concernin February 1976" ge Assessment - Phas Special Probation ***** oth Tim Eckels and M numbers taken from t 27, 30, 47, 53, 54	Illinois" Evaluation of Pretrial Release Programs - duct Four - Assessment of the Present Knowledge Concerning Pretrial Release , February 1976" ge Assessment - Phase I Evaluation of Special Probation Projects" ***** **** *** oth Tim Eckels and Nancy Reichman have reach numbers taken from this appendix listing) , 27, 30, 47, 53, 54, 60, 62, 69, 75, 76, 5	Illinois" Evaluation of Pretrial Release Programs - National Center iuct Four - Assessment of the Present for State Courts Knowledge Concerning Pretrial Release , February 1976" ge Assessment - Phase I Evaluation of Banks, et al e Special Probation Projects" ***** **** ***** ***** bth Tim Eckels and Nancy Reichman have read the following twenty-	<pre>Illinois" Evaluation of Pretrial Release Programs - National Center luct Four - Assessment of the Present for State Courts Knowledge Concerning Pretrial Release , February 1976" ge Assessment - Phase I Evaluation of Banks, et al a Special Probation Projects"</pre>

			APPEND	IX II	
An Ei	An Empirical Study of Metho		thods Used In Criminal Justice Evalua Final Phase II Chec June 12,		
READER & DATE:					
TITLE:					
	مریند و میں دروان میں بر میں دروان میں				
SUBJECT & ID#:					
AUTHOR & ORGANIZA	TION:				

PUBLICATION DATE: 5.

FUNDING ORGANIZATION, STATE PLANNING AGENCY, OR SPONSOR: 6.

7. NCJRS # OR SALES AGENCY: _____

8. CHECK ONE (if applicable): Exemplary Project

Exemplary Validation Report

National Evaluation Program (NEP)

State Planning Agency

High Impact Anti-Crime Program

9. PERCENT (%) OF BUDGET ALLOCATED TO EVALUATION:

Final Phase II Checklist Page Two

3

 $\{ \cdot \}$

 $\overline{\mathbf{z}}$

-1

10. TOTAL FUNDING OF EVALUATI

TIME ALLOCATED TO EVALUATION: 11. TIMING OF EVALUATION (e.g., before, during or after program implementation): 12. (a) (b) PLANNING OF EVALUATION (before, during, or after program implementation): 13. NUMBER OF EVALUATION PERSONNEL AND BACKGROUNDS: Same as program personnel? What relationship with program? , •• ÷. - 77

14. DID THE EVALUATORS CONSIDER WHETHER PROGRAM GOALS WERE CLEARLY SPECIFIED? (a)

-21 - - <u>-</u> - -(b) DO YOU FEEL THAT THEY WERE CLEARLY SPECIFIED? 15. DID THE EVALUATORS CONSIDER WHETHER THE PROGRAM WAS DIRECTED AT THE APPROPRIATE TARGET POPULATION? (a) (b) DO YOU FEEL THAT IT WAS DIRECTED AT THE APPROPRIATE POPULATION? and the second ÷., 16. DID THE EVALUATORS CONSIDER WHETHER THE PROGRAM WAS IMPLEMENTED AS DESIGNED? (a) 33 DO YOU FEEL THAT IT WAS IMPLEMENTED AS DESIGNED? (b) Ó

6.51

Final	Phase	II	Checklist
	~ .		Page Four
		· ·	rage rour

Outcome Evaluation experimental design quasi-experimental design statistical models formal models
quasi-experimental design statistical models
statistical models
omprehensive Evaluation
3 4 5 6 7
most
TLY TO PROGRAM ACTIVITIES?
<u></u>
M ACTIVITIES TO THE PERFORMAN

e B

20. ARE PROGRAM ACTIVITIES CLEARLY DESCRIBED IN THE EVALUATION?

Ċ.

P

_____ 21. Describe feedback between program staff and evaluation staff. If policy changes or unexpected results cause a need for changes in the evaluation design, was the design flexible enough to account for this? • Was the research designed to yield information that would be useful in a 22. broader context than just evaluating this particular program? بنتر ای منتشد ستنويني 10

Final Phase II Checklist Page Six

23. DAI	A SOURCES:
---------	------------

24.

Informal Material	Observational Data
Administrative Records	Questionnaire Data
already available	Interview Data
gathered esp. for the eval.	Written Documents
SUITABILITY OF DATA SOURCES: 1 2 least	3 4 5 6 7 most
COMMENTS:	
METHODOLOGY:	
Qualitative Analysis	Regression and ANOVA
Participant Observation	Time Series Analysis
Content Analysis (or other analysis of written materials)	Factor Analysis
Descriptive Statistics	Formal Models
Statistical Inference	Other (specify)
SUITABILITY OF METHODOLOGY: 1 0 : least	most
COMMENTS:	
	1. 1. 1. 1. 1. 1. 1. 1. 1. 1. 1. 1. 1. 1

Final	Phase	II (Chec	klist
		Pa	ige	Seven

n televisionen en la seconda en la substance. La seconda en la seconda en

الهذيعين فيبيع وأفراد أأتناوه بالأما

25. IS THE DATA PRESENTATION ADEQUATE?

÷-,

. 6<u>]</u> -

26. ARE THE METHODS OF ANALYSIS CLEARLY DOCUMENTED?

27. ARE THE CONCLUSIONS SUPPORTED BY THE DATA ANALYSIS?

28. IS THERE SOME DISCUSSION OF PROGRAM IMPLEMENTATION AND POLICY IMPLICATIONS?

a service a second second second second

المراجع والمراجع والمستحد المتعا

Contract and and a state for the state of the state of the

29. IS THERE AN INDICATION THAT THE EVALUATION FINDINGS INCLUENCED (a) ACTUAL DECISION-MAKING ?

الهوية بالأعطية بالعج فيصابيه الأعطي

(b) COULD THIS TYPE OF EVALUATION BE ADAPTED FOR USE IN PERIODIC REVIEW?

n 1997 - State Contractor and the State of t

5

Final Phase II Checklist Page Eight

Ö

G

Q

the mark

30. WOULD THIS REPORT BE ACCESSIBLE TO THE AUDIENCES WHO WOULD FIND IT USEFUL?

à

0

Al grade

*

31. IS THERE A DISCUSSION OF PROBLEMS MET IN IMPLEMENTING THE EVALUATION PLAN?

×.14

1

FINAL COMMENTS:

المناجية **المحمد** والمراجعين ال<u>مراجعين</u>

COMPUTER CODE LISTS

Ð

The total system for identifying evaluation reports used in our study consists of a 12-digit number, representing 8 different components. A 6-digit (ID) is assigned to each report and its questionnaire. The first two digits denote the subject code of the report; the second two are the entry number in a subject code, representing the agency or organization that publishes the report. This completes the main ID number. The next single digit indicates the report belongs to either the National Evaluation, or a High Impact Anti-crime program, or a State Planning Agency program. Following this, a single digit number is used to denote Exemplary Projects or Exemplary Validation Program reports. The sixth component in the system indicates the focus of the evaluation, the seventh indicates the source of data used, and the eighth represents the methodology used. A sample printout is as follows:

Enter # request,				
> list 50-00-05 to 81-0	0-05			
Report ID SUBJ ENT NO	AGENCY	NEP EXEMP	FOCUS DATA	METH1 METH2
, 50-01-70 50 . 01	70		· • • • • • • •	1.4
60-02-99 02	99		7 2	4
50-03-99 50 03	99	and an east of the second s	6 1	ng dia Managaran 🖞 🖕 🖓
, 50-04-61 50 04	61.	Q 3	1997 - 1998	이번 이 것 수 있는 것 같아? 이 것 같아?

COMPUTER CODE LIST

Ø

e

SUBJECTS

	00	GENERAL REFERENCE
	01	EVALUATION MANUALS: GENERAL
	02	EVALUATION MANUALS: SPECIFIC
	03	METHODOLOGY: QUALITATIVE
2	04	METHODOLOGY: EXP. DESIGN
	05	METHODOLOGY: TIME SERIES
	06	METHODOLOGY: STATISTICS
	07	METHODOLOGY: MODELS
	08	METHODOLOGY: OTHER
	10	TECHNICAL ASSISTANCE PROGRAMS
. •	11	IN-HOUSE R&D OR PLANNING UNITS
	12	TRAINING UNITS
•	13	OTHER SPECIALIZED ADMINISTRATIVE UNITS
	20	CORRECTIONS: INCARCERATION
	21	CORRECTIONS: PROBATION & PAROLE
	22	CORRECTIONS; JUVENILE DIVERSION
	23	CORRECTIONS: PROGRAMS FOR DRUG ABUSERS
	24	CORRECTIONS: OTHER ALTERNATIVES TO INCARCERATION
	30	POLICE COMMUNITY RELATIONS: GENERAL
	31	POLICE COMMUNITY RELATIONS: STREET SAFETY/CRIME REDUCTION
	32	POLICE/SCHOOL RELATIONS PROGRAMS
	33	POLICE/COMMUNITY TRAINING

SUBJECTS (continued)

أ ي. ا

-

40	PRE-TRTAL RELEASE
41	JURY MANAGEMENT SELECTION
42	COURT SCHEDULING
50	PATROL STRATEGIES: PATROL INTENSITY
51	PATROL STRATEGIES: ONE/TWO. OFFICER
52	PATROL STRATEGIES: DISPATCHING;
53	PATROL STRATEGIES: SECTOR DESIGN
54	PATROL STRATEGIES: RESPONSE TIME
55	PATROL STRATEGIES: OTHER
60	TEAM POLICING: COMMUNITY RELATIONS
61	TEAM POLICING: DECENTRALIZED MANAGEMENT
70	AVM. SYSTEMS
71	CAD (COMPUTER AIDED DISPATCH)
80	INFORMATION SYSTEMS: STATISTICAL
81	INFORMATION SYSTEMS: GEOGRAPHICAL
90	RESOURCE ALLOCATION: COST
91.	RESOURCE ALLOCATION: PRODUCTIVITY
99	MISCELLANEOUS

AGENCIES

ĵ)

Se

- 01 NEW JERSEY SPA
- 02 MINNESOTA SPA
- 03 CALIFORNIA SPA
- 04 CONNECTICUT SPA
- 05 PENNSYLVANIA SPA
- 06 MICHIGAN SPA
- 07 HAWAII SPA
- 08 OREGON SPA
- 09 VIRGINIA SPA
- 10 NORTH CAROLINA SPA
- 11 GEORGIA SPA
- 12 NEW YORK SPA
- 13 MISSOURI SPA
- 20 WASHINGTON CRIMINAL JUSTICE EDUCATION & TRAINING CENTER
- 50 URBAN INSTITUTE
- 51 ABT
- 52 LAW ENFORCEMENT ASSISTANCE ADMINISTRATION
- 53 NATIONAL COUNCIL ON CRIME & DELINQUENCY
- 54 THE RAND CORPORATION
- 55 NATIONAL SCIENCE FOUNDATION
- 56 SYSTEM DEVELOPMENT CORPORATION
- 57 LOS ANGELES POLICE DEPARTMENT

AGENCIES (continued)

Ô

58	KANSAS CITY POLICE DEPARTMENT
59	SEATTLE POLICE DEPARTMENT
60	NEW YORK CITY RAND
61	METRE:
62	AMERICAN BAR ASSOCIATION
69	PUBLIC SYSTEMS, EVALUATION
70	POLICE FOUNDATION-
99	MISCELLANEOUS

÷

13

APPENDIX IV

Report 10 : 03-12-99

11/16/78 0315.5 est Thu

Reader & Date: Cheryly June 21 NCJRS Number: Report Title: Evaluation of the Massachusetts Police Institu Author & Organization: Arthur D. Little Publication Date: Funding Organization: Massachusetts Committee on Criminal Jutsice Abstract: End of Report. SUBJ 3 ENT NO 12 AGENCY 99 NEP 0 EXEMP 0 FOCUS 9 DATA 3 METHI 0 METH2 METH3 An Empirical Study of Methods used in Criminal Justice Evaluations. 8. 9. not answered. 10. not answered. 11, not enswered, 12(a), during 12(b). during 1308 14(a), no COMMENT: Not explicitly, though certainly they spelled them out in great detail. 14(b), yes 15(a), yes COMMENT : Evaluators questioned whethered the program should serve smaller police departments primarily and whether they in fact did so. 15(b), yes 16(a), yes COMMENT: They considered in their discussion of program implementation, in specific cases they reviewed. Evaluators did not directly address this issue.

3m

16(b), ses COMMENT: It seems to be. There is not enough discussion of overall trends in the program to be able to tell easily.

Ŵ

1

 \sim

17. Comprehensive Evaluation SUITABILITY OF EVALUATION FOCUS: 6 COMMENT:

Evaluators had both a process evaluation and an outcome evaluation in the form of a quasi-experimental design. There was an interesting use of a quasi-experimental design to do a qualitative, process-oriented study of a large program containing many projects. They used a randomized, stratified sampling for the experimental group, it was a quasi-experimental design because the control and comparison groups were chosen form a different population. They could not do a strict experimental design because the evaluation was done after the incertion of the program. However, the groups were very carefully chosen and randomization was employed whenever possible. They chose as the population for their control group those police departments who had requested assistance from MFI but had not yet recieved it. While they had per- formance measures, these were specific to particular parts of the overall program-- certain tansible criteria the evaluators felt to be measures of the program's overall success.

18. yes

COMMENT:

On the whole quite sood. Evaluators were careful to consider that satisfaction of clients only a partial measure of the program's success and that impact in behavior, concrete outcomes, were the most important measures.

19(a), yes COMMENT: Evaluators were careful to look at what activities resulted in what outcomes.

19(b). yes

20, yes

COMMENT:

Not simply a general overview of a typical program activity but actual historical accounting of how activities unfolded in different projects.

21(a). yes

COMMENT:

Yes in sense that program staff objected to or questioned certain feedback which the staff then elaborated as a result. This implies, if not continuous feedback, some interval feedback before the final report. 21(b). yes COMMENTS Design flexible because interview questions, the major data source, were flexible and designed to elicit program-specific responses. Also apparant in the insenuity with which evaluators constructed experimental and control groups. 22. no COMMENT: Not really resting a hypothesis. However, the program they are evaluating is a very large one which has many smaller pro- jects under it. 23. Observational Data SUITABILITY OF DATA SOURCES: 6 COMMENT: Rather informal telephone interviews but structed in that there is a definite set of questions as a base. The basic questions, give in the appendix, seem quite thoughtful-- investigative reporting style which is important to unearth the police cheif's perceptions of what really happened. While there is no direct observation, the interviews are not simply standardized surveys but are designed to get a rich, situation-specific response. While main data source was interview datay evaluators used administrative records for a determination of the organization's cost-effectiveness. 24. Qualitative Analysis SUITABILITY OF METHODOLOGY: COMMENT: Notes about this in final comments. 25. yes COMMENT: They give examples of responses 22 44 well 35 evaluator's interpretation and assresation. 26. no (in COMMENT: Telephone interviews are stated as the only form of data sathering but probably information was sathered from MPI files and perhaps some observation of on-going programs as well. (This should got under question 25.) 27. yes 28. yes COMMENT: They particularly listed those which potential clients said they felt would be useful. 29(a) no

 \bigcirc

29(b), yes COMMENT:

Rather efficient because use of telephone interviewing and process oriented rather than oriented solely to measuring impact on long-term goals,

30. 905

Ö

COMMENT:

Executive summary. First sections of report confuses but overall fairly readable and results informative.

31. 10

FINAL COMMENT:

This is one of the most interesting evaluations I have seen. Tł. combines features of a process evaluation -- while done on aspects of the program completed before the evaluation took place -- and features of an experimental design which allows you to look carefully at a small sample in a systematic way and feel relatively confident your findings can be seneralized to the larger population you are actually interested in. The evaluators were faced with looking at a multi- faceted program which had been in operation long before they arrived on the scene. Thes could not examine, with any depth, all of the things the program had done yet they wanted to evaluate the program overall. Their solution was quite creative. They carefully shoke a stratified random sample of molice departments who had made use of the MPI. These were matched, randomizing where possible, with a control sroup of clients awaiting services from MPI and a comparison sroup of police departments who had never made requests. (Why they chose the former as a control group is unclear and a bit They then did structured telephone problematic to me.) interviewing of subjects in various groups. Where "treatment" had been given, they probed not only for the attitudes of subjects but for documentation as to what had actually changed in their depart- ments as a result of the treatment. While this "investigative reporting" method of data collection does not substitute for direct observationy the interviewing was situation specific enough (as revealed by reported subject responses) to so beyond the initial subjective responses of the clients. One problem whith casts some doubt on the evaluators interpretations of data is that they did sound a bit too anxious to praise the projet staff where they could.

 \bigcirc

End of Questionaire.

(n)

