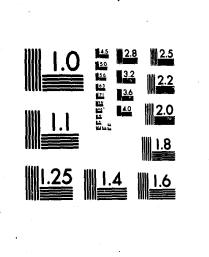
National Criminal Justice Reference Service



This microfiche was produced from documents received for inclusion in the NCJRS data base. Since NCJRS cannot exercise control over the physical condition of the documents submitted, the individual frame quality will vary. The resolution chart on this frame may be used to evaluate the document quality.



MICROCOPY RESOLUTION TEST CHART NATIONAL BUREAU OF STANDARDS-1963-A

Microfilming procedures used to create this fiche comply with the standards set forth in 41CFR 101-11.504.


Points of view or opinions stated in this document are those of the author(s) and do not represent the official position or policies of the U. S. Department of Justice.

National Institute of Law Enforcement and Criminal Justice Law Enforcement Assistance Administration United States Department of Justice Washington, D. C. 20531

JULY 2, 1980

DATE FILMED





MEMBERSHIP GROUP

1

SEARCH GROUP, INCORPORATED

Chairman: Gary D. McAlvey

Vice Chairman: Dr. Robert J. Bradley

Alabama: Ruffin W, Blavlock, Director, Alabama Criminal Justice Information Center Alaska: Susan Knighton, Director, Statistical Analysis Center, Criminal Justice Planning Agency Arizona: Lt. Col. Kenneth C. Forgia, Chief, Criminal Justice Support Bureau, Arizona Department of Public Safety Arkansas: Charles C. McCarthy, Manager, Statistical Analysis Center, ARkansas Crime Information Center California: Michael V. Franchetti, Chief Deputy Attorney General, California Department of Justice Colorado: Paul G. Quinn, Associate Director, Division of Criminal Justice, Department of Local Affairs Connecticut: Benjamin Goldstein, Deputy Director, Justice Commission Delaware: Robert E. Slattery, Comprehensive Data Systems Analyst, Statistical Analysis Center, Governor's Commission on Criminal Justice Florida: Robert L. Edwards, Director, Division of Criminal Justice Information Systems, Department of Law Enforcement Georgia: Walter E. Boles, Director, Crime Information Center, Georgia Bureau of Investigation Hawaii: Lester E. Cingcade, Administrative Director of the Courts, Supreme Court Idaho: Kelly Pearce, Director, Idaho Department of Law Enforcement Illinois: Gary D. McAlvey, Bureau Chief, Bureau of Identification, Division of Support Services, Department of Law Enforcement Indiana: Captain James Kinder, Indiana State Police, Data Systems Iowa: Appointment Pending Kansas: Michael E. Boyer, Director, Statistical Analysis Center Kentucky: Major James H. Hosley, Administrative Services Command, Division of Administration, Bureau of State Police Louisiana: Dr. Hugh M. Collins, Deputy Judicial Administrator, Supreme Court of Louisiana Maine: Robert Wagner, Jr., Director, Bureau of Identification Maryland: Paul E. Leuba, Director, Data Services, Department of Public Safety and Correctional Services Massachusetts: Louis H. Sakin, Executive Director, Criminal History Systems Board, Executive Office of Public Safety Michigan: Henry Verkaik, Systems Analyst, Office of Criminal Justice Programs Minnesota: William J. Swanstrom, Assistant Director - Program, Crime Control Planning Board Mississippi: James Finch, Commissioner, Department of Public Safety Missouri: Dr. Robert J. Bradley, Director, Information Systems, Missouri Highway Patrol Montana: Larry Petersen, Police Planner, Board of Crime Control Nebraska: Lt. Colonel John E. Buist, Assistant Superintendent, Nebraska State Patrol Nevada: Michael de la Torre, Director, Nevada Department of Law Enforcement Assistance New Hampshire: Robert F. Allison, Director, New Hampshire Statistical Analysis Center New Jersey: Captain Herbert E. Plump, Division of State Police, Department of Law and Public Safety New Mexico: Captain David Kingsbury, Commander, Planning and Research Division, New Mexico State Police New York: Frank J. Rogers, Commissioner, Division of Criminal Justice Services North Carolina: William C. Corley, Director, Police Information Network North Dakota: Robert Vogel, University of North Dakota, School of Law Ohio: James R. Wogaman, CJIS/CDS Project Director, Department of Economic and Community Development, Administration of Justice Division Oklahoma: John Ransom, Executive Director, Oklahoma Crime Commission Oregon: Gerald C. Schmitz, Administrator, Data Systems Division, Oregon Executive Department Pennsylvania: Dr. Alfred Blumstein, School of Urban and Public Affairs, Carnegie-Mellon University Puerto Rico: Domingo Rivera Millet, Esq. Director, Center of Criminal Justice Information Rhode Island: Patrick J. Fingliss, Executive Director, Rhode Island Governor's Justice Commission South Carolina: Lt. Carl B. Stokes, South Carolina Law Enforcement Division South Dakota: Harry Martens, Systems Engineer, State Police Radio System Tennessee: Appointment Pending Texas: Darwin Avant, Police Program Specialist, Office of the Governor, Criminal Justice Division Utah: L. Del Mortensen, Director, Bureau of Criminal Identification, Utah Department of Public Safety Vermont: Sergeant Billy J. Chilton, Director, Vermont Criminal Information Center Virginia: Richard N. Harris, Director, Division of Justice and Crime Prevention Virgin Islands: Frank O. Mitchell, Acting Administrator, Law Enforcement Planning Commission, Office of the Governor Washington: John Russell Chadwick, Director, Statistical Analysis Center, Division of Criminal Justice, Office of Financial Management Washington, D.C.: Deputy Chief Charles J. Corcoran, Coordinator, Communications and Data Processing Divisions, Metropolitan Police Department West Virginia: Captain F.W. Armstrong, Department of Public Safety, West Virginia State Police Wisconsin: Paul H. Kusuda, Division of Corrections Wyoming: David G. Hall, Director, Division of Criminal Identification, Office of the Attorney General LEAA APPOINTEES California: Odell Sylvester, Chief, Berkeley Police Department Florida: Everett Richardson, Circuit Judge, Jacksonville

Georgia: Reid Merritt, Judge, Gwinnett Superior Court Georgia: Romae T. Powell, Judge, Fulton County Juvenile Court

Missouri: Alan A. Hamilton, General Manager, Regional Justice Information Service Commission

New York: Agenor L. Castro, New York State Department of Corrections New York: William J. Devine, First Deputy Police Commissioner, New York Police Department

Rhode Island: Walter J. Kane, State Court Administrator

Texas: Charles M. Friel, Ph.D., Assistant Director of the Institute of Contemporary Corrections and the Behavioral Sciences, Sam Houston State University Texas: Enrique H. Pena, Judge, 327th District Court

Texas: Thomas J. Stovall, Jr., Judge, 129th District of Texas

Washington, D.C.: Larry Polansky, Executive Officer, District of Columbia Court System

STAFF

Executive Director: Steve E. Kolodney Deputy Director, Administration: Edward R. Cooper Deputy Director, Programs: George A. Buck

NCJRS

APR 2 & 1040

ou: -----

EVALUATING DONOR SYSTEMS

o

A Software Transfer Technique

National Clearinghouse for Criminal Justice Information Systems

Report of work performed under Grant Number 78-SS-AX-0048, awarded to SEARCH Group, Inc., of Sacramento, California, by the Systems Development Division, Law Enforcement Assistance Administration, U.S. Department of Justice, under the Omnibus Crime Control and Safe Streets Act of 1968, as amended.

Points of view or opinions stated in this report are those of SEARCH Group, Inc., and do not necessarily represent the official position or policies of the U.S. Department of Justice.



ENREH GRUUP inc.

The National Consortium for Justice Information and Statistics 1620 35th AVENUE / SACRAMENTO, CALIFORNIA 95822 / (916) 392-2550

GARY D. MCALVEY, Chairman

STEVE E. KOLODNEY, Executive Director

Copyright ⓒ SEARCH Group, Inc., 1980

Section 1

INTRODUCTION

Your agency has decided to investigate system development options for automating certain information processing functions. Recognizing the costs and time involved in creating unique, new systems, the possibility of transferring a proven, operating information system seems attractive. This guide has been developed to help you evaluate candidate donor systems.

The first problem is to identify alternative systems which to some degree meet The National your basic requirements. Clearinghouse for Criminal Justice Information Systems has been established to encourage the transfer of successful criminal justice information systems (CJIS) and to improve the quality of criminal justice information processing nationwide. To this end, the Clearinghouse offers a variety of services. And, since the Clearinghouse is supported by grants from the Systems Development Division, Law Enforcement Assistance Administration, its services are provided to qualified agencies free of charge.

As part of its activities, the Clearinghouse maintains an Automated Index which catalogues more than 600 criminal justice information systems operating in every state in the United States. The Index

0

distinguishes between Federal, state, regional and municipal jurisdictions and categorizes systems into 88 unique CJIS functions. The following twelve descriptors are used to narrow the search for donor candidates:

- Population range
- Geographical location
- Criminal justice category
- Computer manufacturer/model
- Programming language
- Dedicated/shared environment
- On-line or batch processing
- Governmental level
- System status
- Level of documentation
- Mandatory and optional CJIS functions.

Using these descriptors, the Index is searched and possible donor systems are identified. If the Index uncovers systems which satisfy the criteria, reports, comparable to the one shown in Figure 1, are produced and sent to you.

The additional sections of this guide discuss the criteria for evaluating those candidates which seem to hold promise for successful transfer, and provide a method for ranking the alternatives.

1

Figure 1

SEARCH GROUP, ING. NATIONAL CLEARINGHOUSE FOR CRIMINAL JUSTICE INFORMATION	
PAGE 1 - SYSTEM & COMPUTER HARDWARE DESCRIPTION REFERENCE= 52071	
STATE= WA LOCATION= SNOHOMISH CO.	
CATEGORY= CORRECT, COURTS, LAW ENF, OTHER	
JURISDICTION LEVEL= COUNTY	
SYSTEM NAME= SNOHOMISH CO. OFFENSE REPORTING SYS.	
ACRONYM= SCORE	
ENVIRONMENT= SHARED WITH OTHER GOVERNMENT SYSTEMS	
POPULATION SERVED= 300,000	
RESPONSIBLE AGENCY= SNOHOMISH CO. SYS. SERV.	
AGENCY CONTACT= JAMES WILTSE, CHIEF SNOHOMISH CO. SHERIFF'S OFF. COURTHOUSE	
EVERETT, WASHINGTON 98201	
206/259-9393	
DATA PROC CONTACT= BILL CYDERS/CJIS PROJ SUPER SYSTEMS SERVICES CD. COURTHOUSE	
EVERETT, WASHINGTON 98201	
206/259-9349	
TRANSFERRED FROM ANOTHER AGENCY= NO	
MANUFACTURER MODEL CORE-SIZE	SOFT-WARE
INTERNATIONAL BUS MACH 370/145 768K INTERNATIONAL BUS MACH 370/148 1M	DOS/VS-CICS DOS/VS-CICS
FOR SYSTEM FEATURES SEE PAGE 2	

2

ø

ð

Figure 1 (continued)

NATIONAL	GROUP, INC. CLEARINGHOUSE			
FOR CRIMINAL JUST	ICE INFORMATION	SYSTEMS		
PAGE 2 - SYSTEM FEATURES				
REFERENCE= 52071				
REFERENCE= 52071 FUNCTION ACTIVITY REPORTING ADMINISTRATION/FINANCE ALPHABETIC INDEX ARRESTS ADDRESS INDEX COMMUNICATIONS-MESSAGE SWITCHING COMPUTER-ASSISTED DISPATCH CASE CONTROL CASE DISPOSITION REPORTING	LANGUAGE	DOCUMENT	MODE	STATUS
ACTIVITY REPORTING	COBOL	COMPLETE	ON-LINE	OPERATIONAL
ADMINISTRATION/FINANCE	COBOL	COMPLETE	ON-LINE	OPERATIONAL
ALPHABETIC INDEX	COBOL	COMPLETE	ON-LINE	OPERATIONAL
ARRESTS	COBOL	COMPLETE	ON-LINE	OPERATIONAL
ADDRESS INDEX	COBOL	PARTIAL	ON-LINE	TESTING
COMMUNICATIONS-MESSAGE SWITCHING	COBOL	PARTIAL	ON-LINE	
ADDRESS INDEX COMMUNICATIONS-MESSAGE SWITCHING COMPUTER-ASSISTED DISPATCH CASE CONTROL CASE CONTROL CASE DISPOSITION REPORTING COMMUNICATIONS-OTHER FIELD CONTACT REPORTING MICROGRAPHICS ALIMONY CONTROL CRIMINAL ASSOCIATES CRIMINAL HISTORY DEFENDANT CONTROL EVIDENCE CONTROL EVIDENCE CONTROL EVIDENCE CONTROL EVIDENCE CONTROL UNY MANAGEMENT JUVENILE INDEX JUVENILE RECORDS GEOPROCESSING FIREARMS REGISTRATION PROCESS SERVICE CONTROL RESEARCH/STATISTICS GRANT TRACKING STOLEN LICENSES STOLEN PROPERTY - GUNS STOLEN PROPERTY - VEHICLES STOLEN PROPERTY - VEHICLES STOLEN PROPERTY - OTHER SUBJECTS-IN-PROCESS SUMMONS CONTROL TRAINING TRUST FUND ACCOUNTING UNIFORM CRIME REPORTING WARRANTS/WANTED PERSONS WITNESS CONTROL JURY MASTER LIST - RANDOM SEL. OF	COBOL COBOL COBOL	PARTIAL	ON-LINE	
CASE CONTROL	COBOL	COMPLETE		OPERATIONA
CASE DISPOSITION REPORTING	COBGL	COMPLETE	MIXED	OPERATIONA
COMMUNICATIONS-OTHER	COBOL	COMPLETE	ON-LINE	PLANNING
FIELD CONTACT REPORTING	COBOL	COMPLETE	ON-LINE	OPERATIONA
MICROGRAPHICS	COBOL	COMPLETE	BATCH	OPERATIONA
ALIMONY CONTROL	COBOL	COMPLETE	ON-LINE	
CRIMINAL ASSOCIATES	COBOL	COMPLETE	ON-LINE	OPERATIONA
CRIMINAL HISTORY	COBOL	COMPLETE	ON-LINE	OPERATIONA
DEFENDANT CONTROL	COBOL	COMPLETE	BATCH	OPERATIONA
EVIDENCE CONTROL	COBOL	COMPLETE	ON-LINE	OPERATIONA
PROSECUTION MANAGEMENT	COBOL	COMPLETE	BATCH	OPERATIONA
INMATE RECORDS	COBOL	COMPLETE	ON-LINE	OPERATIONA
JURY MANAGEMENT	COBOL	COMPLETE	BATCH	OPERATIONA
JUVENILE INDEX	COBOL	COMPLETE	ON-LINE	OPERATIONA
JUVENILE RECORDS	COBOL	COMPLETE	ON-LINE	OPERATIONA
GEOPROCESSING	COBOL	COMPLETE	BATCH	TESTING
FIREARMS REGISTRATION	COBOL	COMPLETE	ON-LINE	OPERATIONA
PROCESS SERVICE CONTROL	COBOL	COMPLETE	ON-LINE	OPERATIONA
RESEARCH/STATISTICS	COBOL	COMPLETE	BATCH	OPERATIONA
GRANT TRACKING	COBOL	COMPLETE	BATCH	OPERATIONA
STOLEN LICENSES	COBOL	COMPLETE	ON-LINE	OPERATIONA
STOLEN PROPERTY - GUNS	COBOL	COMPLETE	ON-LINE	OPERATIONA
STOLEN PROPERTY - VEHICLES	COBOL	COMPLETE	ON-LINE	OPERATIONA
STOLEN PROPERTY - OTHER	COBOL	COMPLETE	ON-LINE	OPERATIONA
SUBJECTS-IN-PROCESS	COBOL	COMPLETE	ON-LINE	OPERATIONA
SUMMONS CONTROL	COBOL	COMPLETE	ON-LINE	OPERATIONA
TRAINING	COBOL	COMPLETE	ON-LINE	
TRUST FUND ACCOUNTING	COBOL	COMPLETE	ON-LINE	OPERATIONA
UNIFORM CRIME REPORTING	COBOL	COMPLETE	ON-LINE	
WARRANT CONTROL	COBOL	COMPLETE	ON-LINE	OPERATIONA
WARRANTS/WANTED PERSONS	COBOL	COMPLETE	ON-LINE	OPERATIONA
WITNESS CONTROL	COBOL	COMPLETE	ON-LINE	
JURY MASTER LIST - RANDOM SEL. OF	COBOL	COMPLETE	BATCH	OPERATIONAL

3

SELECTION CRITERIA

When searching for candidate systems to match your agency's particular needs, certain criteria should be considered in the initial evaluations. Final determination will be based on whether there is a sufficient match of requirements to warrant transfer of a donor system.

Assuming that there are two or more candidate systems to consider prior to final selection, each criterion should be evaluated to assess its contribution to the transfer of the best system. The "best" system, obviously, is the one that most nearly matches your requirements. The following portions of this section discuss six evaluation criteria in order of importance.

1. Documentation

The availability and completeness of the system documentation is the most important factor in effecting a successful transfer. No matter how good the system is or how well it matches the recipient's requirements, without adequate documentation, satisfactory transfer will be practically impossible.

Complete documentation fully describes the system requirements and operation in terms that managers, developers, programmers, operators, and users can understand. Included should be procedures to manage, maintain, change and test the system software. In short, documentation provides the necessary information to support the effective management of the system resources and to facilitate the interchange of information.

Federal Information Processing Standards (FIPS) Publication No. 38 provides guidelines "For Documentation of Computer Programs and Automated Data Systems". This publication should be consulted when evaluating the adequacy or completeness of a system's documentation. As a checklist, the following listing has been extracted from FIPS Publication No. 38 to aid in evaluating the donor's documentation package:

(a) Functional Requirements Document. The purpose of the Functional Requirements Document is to provide a basis for the mutual understanding between users and designers of the initial definition of the software, including the requirements, operating environment, and development plan.

(b) Data Requirements Document. The purpose of the Data Requirements Document is to provide, during the definition stage of software development, a data description and technical information about data collection requirements.

(c) System/Subsystem Specification. The purpose of the System/Subsystem Specification is to specify for analysts and programmers the requirements, operating environment, design characteristics, and program specifications (if desired) for a system or subsystem.

(d) Program Specification. The purpose of the Program Specification is to specify for programmers the requirements, operating environment, and design characteristics of a computer program.

(e) Data Base Specification. The purpose of the Data Base Specification is to specify the identification, logical characteristics, and physical characteristics of a particular data base.

(f) Users Manual. The purpose of the Users Manual is to sufficiently describe

the functions performed by the software in non-ADP terminology, such that the user organization can determine its applicability and when and how to use it. It should serve as a reference document for preparation of input data and parameters and for interpretation of results.

(g) Operations Manual. The purpose of the Operations Manual is to provide computer operation personnel with a description of the software and of the operational environment so that the software can be run.

(h) Program Maintenance Manual. The purpose of the Program Maintenance Manual is to provide the maintenance programmer with the information necessary to understand the programs, their operating environment, and their maintenance procedures.

(i) Test Plan. The purpose of the Test Plan is to provide a plan for the testing of software; detailed specifications, descriptions, and procedures for all tests; and test data reduction and evaluation criteria.

(j) Test Analysis Report. The purpose of the Test Analysis Report is to document the test analysis results and findings, present the demonstrated capabilities and deficiencies for review, and provide a basis for preparing a statement of software readiness for implementation.

All of the above-listed documentation may not be necessary in order to effect a satisfactory system transfer. However, for documentation, the general rule is "the more, the better".

Another aspect of documentation is quality. Documents which are not clearly written or lack sufficient detail may be of little value.

in light of the recipient agency's resources, certain documents may be more important than others. These more important documents would receive heavier weighting during the evaluation.

2. Hardware

When considering transfer of software, the recipient agency's machine (hardware) capabilities should at least equal those of the donor, assuming that the software requires full utilization of computer capacity. If the donor uses a large mainframe computer and the recipient has a small mini or microcomputer, it is unlikely that the recipient's machine could accommodate the software. However, the gap between large computers and small computers is closing as technological advances continue to substantially expand the power and capabilities of small computers.

As a checklist, the following list of machine variables should be compared and evaluated against those of the donor:

Manufacturer/Model

If the donor and recipient agency computers are made by the same manufacturer, certain benefits will accrue in the transfer process. Even if the models are different, or if they are the same models with some variations, at least time will be saved by having to deal with the field representatives from only one company. These representatives, computer engineers, can prove valuable in supporting the tasks involved in transfer and should be called upon to answer questions. However, if they are asked to solve specific or lengthy problems associated with transfer, costs may be incurred. Once the donor system has been selected, these technicians can play an important role in troubleshooting problems that arise during the actual installation.

If the computers are the same model, the possibility of system transfer will be enhanced. However, even similar models may have differences in the operating system, language compiler and communications processor. These variables must be identified and evaluated regarding the time and costs required to make them comparable.

If different computer manufacturers are involved, transfer would not necessarily be made more difficult, for certain computers have similar characteristics across manufacturer lines. In fact, it is possible to have more compatibility between computers of different vendors than between models of the same manufacturer. Certain data format features, for instance, such as basic byte configurations, floating point operands, and instruction lengths have a direct bearing on compatibility. These may match between computers of certain different companies, but be different between models of the same manufacturer.

If the donor and recipient computers are not compatible, the extent of the differences must be determined. Too great a dissimilarity between computers would probably rule out the possibility of transfer altogether (see the discussions on storage capacity, central processing units, peripheral equipment and software structure that follow).

Main Storage Capacity

Main storage or memory relates to the work space resident within the computer's central processing unit and utilized for execution of program algorithms, as contrasted to <u>auxiliary storage</u> (disks, tapes, etc.) which houses the mass data awaiting manipulation. The latter is of unlimited capacity and does not present a constraint in transferring or operating a system. However, main storage capacity may be limited and therefore impose constraints on the system transfer.

The fact that the donor computer's main storage capacity exceeds that of the recipient's computer does not automatically preclude a transfer. First, the donor's system may not utilize full main storage capacity. Second, it might be possible to increase existing main storage capacity before maximum limits are reached in the computer. Third, restructuring of files and codes may be possible to more efficiently use memory. Finally, overlays or segmentation of the software may make better use of existing storage space. Programming costs should be calculated for this option.

Central Processing Unit (CPU)

The CPU is the piece of hardware that performs arithmetic calculations and basic manipulations of data.

Registers, an integral part of the CPU, vary in numbers from machine to machine, even within the same manufacturer's model line. It is therefore necessary to verify that the recipient has a sufficient number of registers to perform basic indexing and addressing. Insufficient registers mean the recipient will have to either upgrade his CPU or develop the necessary capabilities for additional registers through the creation of system programs.

The two basic processing modes are batch and on-line. If the batch mode is to be used by the recipient, proper peripheral equipment, such as card readers, card punch, and printers must exist on his machine. When the mode is on-line, the comparison becomes more detailed, for software, such as CICS, COMPLETE, or FASTER must exist on the system. Additionally, a communications processor must be in place to handle the telecommunications network. If these items do not exist, considerable costs will be incurred.

Dynamic Address Translation (DAT) is required for implementation of virtual storage on specific machines. If this is required, and not an available option, the recipient system will not be able to accommodate the donor system.

Peripheral Devices

Determining the degree of match between peripheral devices (printers, card readers, etc.) includes comparing lists of those required with those on hand, and also examining the specifications of each. Printers, for instance, can vary in character sets, the number of characters per line, and in lines per minute print speed. Each specification can have a direct bearing on the success of system transfer.

If the recipient's peripheral equipment is different from that of the donor, changes to the donor software may compensate. If the donor software has input/ output definition residing in tables rather than embedded within the program code, changes can be accomplished with limited effort by the systems staff. On the other hand, if the definitions are embedded within the code, the process becomes more difficult as a function of the number of programs to be changed.

Baud rates, the rate at which information is transmitted from the computer to a peripheral device (e.g. CRT, printer, or punch), usually runs from 1200 to 9600. A rate of 1200 baud will transmit 120 characters per second, while 9600 baud will transmit 960. Two factors play an important role in determining the rate at which data will be transmitted. The first is the limitation of the terminal and the second is the speed at which the user wants data returned; 1-3 seconds (9600) or 3-10 seconds (1200). In addition to baud, paging rate in an on-line environment plays a significant role. If the system already has a heavy online loading, the paging rate could be high, and the addition of a new on-line system could adversely affect the return of data. The only way to alleviate this situation is to add more main storage.

While an exact match between peripheral devices is certainly desirable, failure to match does not necessarily preclude transfer. The key word is <u>compatibility</u>. It might be possible, for instance, to modify the recipient agency's keyboard terminal to emulate that of the donor agency. Other peripheral devices, also, might lend themselves to alteration, but such modifications represent additional costs.

Further, in cases where the recipient agency's peripheral devices cannot be made to match or emulate those of the donor agency, the ability of the computer to handle the required devices must be determined, and the costs of program changes or procurement of equipment must be identified.

In comparing the specific machine variables of the donor with the recipient, the general rule is that the less variables, the greater the chance for accommodating the software transfer. It is essential to match those attributes which are specifically required to operate the candidate software system and to maintain the required interfaces, functions, and capacities.

3. Operating Software

The software structure or modularity of the donor system should be assessed. Items to check include:

Operating System

A very important consideration is the operating system of the donor configuration. The closer the match, the better the chance of a satisfactory transfer. Each manufacturer has developed unique operating systems, e.g., DOS, TOPS-20, MOD-8, and MCP. The recipient needs to evaluate the degree of interchangeability between In some instances his and the donor's. interchangeability will not be possible, and in others it could involve upgrades to the operating system. Some of the specific features of the operating system which analysis include file require access methods and utility programs such as sort, file copy, and file write routines.

Compilers/Interpreters

The compilers/interpeters translate pseudo code into machine language code. Most manufacturers have developed compilers to the federal standards (ANSI). Variances may occur between language compilers, but in most instances adjustments can be made in the programs to accommodate these variances. For compilers that do not meet the ANSI standards, larger variances could restrict transfer of

the system.

Additional Requirements

The software structure may require other features such as data base managers and telecommunication monitors (on-line systems only). If the donor system is running under a data base manager, the recipient has to either have a data base manager with the same features or consider the procurement of one. All machine manufacturers have developed their own unique telecommunication monitors, and software vendors have also developed communication monitors which are generally unique. Compatibility is important.

4. Computer Language

When evaluating computer languages, it is best to keep the selection within the range of languages standardized by the federal government. These include ANSI COBOL, FORTRAN or BASIC, languages used widely by most governmental agencies, and their use supports the transferability of programs from one agency to another. The choice of one of these languages also increases the probability of utilizing computer professionals within the recipient agency. In addition, if federal funding is to be used, the language must be an ANSI standard.

Using the above criteria for selection of a donor's language, it is essential that the recipient have the necessary language compiler to translate the selected program language.

5. System Status

In considering a system for transfer, the status of software development and the relative level of maturity will bear heavily on a final selection.

If the system is in the conceptual or initiation phase, the objectives and general definition of the requirements for the software are being established. Feasibility studies, cost-benefit analyses, and the related documentation prepared during this phase are determined by agency procedures and practices. Although this phase of software development is relatively easy to transfer, it gives only limited help to the recipient agency.

During the system design phase, the requirements for the software are determined and the software is defined, specified, programmed, and tested. Documentation is prepared to complete the record of technical information. If the quality and completeness of documentation is sufficient to fully describe the system software, this phase can be readily transferred with minor modifications.

During the operational phase, the software is maintained, evaluated, and changed as additional requirements are identified. The operational phase offers the recipient the best insight into a candidate system because actual operation can be evaluated. Although complete transfer is rarely feasible without a certain degree of modification, such modifications can be relatively minor in view of the total system development cycle. In this phase of transfer, it behooves the recipient agency to maintain communication with the donor agency, so as to become informed of all new developments and changes being implemented.

Although each phase of software development is transferable, the recipient needs to consider the status of the donor system in making a final selection. It is a question of weighing the matched requirements with the maturity level of software development. Normally, the more mature system will afford a better transfer.

History of Previous Transfers

If the donor system has previously been transferred, whether in part or totally, the donor will be more experienced and therefore more apt to understand the needs and expectations of the recipient agency. Previous transfer also provides an opportunity to talk to the other transfer sites about the transfer process and any operational problems encountered.

4

As a result of prior transfers, the donor may have developed a checklist of procedures relating to the transfer process. Actual time schedules and tasks should also be available, and will aid in planning for the transfer.

Certain systems, such as Basic OBSCIS, PROMIS, POSSE, and MICRONYM are designed and developed specifically for transfer. Naturally, these systems can be transferred more easily than those which have not been similarly designed.

Software Ownership

Ť.

Is the software public domain or proprietary? Public domain systems can be utilized or transferred without incurring any charges for its use. For the most part, these systems have been developed with public funds. A word of caution: not all publicly funded programs are necessarily public domain.

Proprietary ownership refers to those systems that are held under patent, trademark or copyright by a private person or company. In most cases, a capital outlay is required to defer the development costs. Procurement of proprietary systems may not include the receipt of the "know-how" documents, and will thus compel the recipient agency to rely on the vendor for future enhancements, changes, and maintenance.

Federal regulations mandate that federal funds cannot be used to develop or purchase proprietary application software. Candidate systems should, whenever possible, be limited to those within the public domain.

6. Demographics

Donor and recipient agencies should be as much alike as possible. However, slight variations in this factor should not discourage a system transfer.

In the hierarchy of government levels, it is normally easier to transfer a system from a higher to a lower level. For example, it is more probable that a state system could be transferred to a county or large city than the reverse.

When systems are matched between the same governmental level and discipline, the resultant programmatic changes will be, for the most part, minor or cosmetic (screen headings, report headings, etc.). Proper matching will ensure that the same types of jurisdictional needs will be addressed by the two systems.

Population

Population (or crime rate) differences within jurisdictions may effect the transfer process. If the population variances between the donor and recipient agencies is substantial, there will be a commensurate effect on the number of software changes needed to bring the system to operational status. Such changes will be required to accommodate the differences in data storage requirements.

The recipient agency should determine the magnitude of changes required by comparing the variances in data quantities required by the two systems. Upgrading or downgrading of storage mediums may be necessary if the quantities of data are significantly different.

Population matching, although not a strong criterion, considers that jurisdictions with the same relative population will generally have similar data element needs and data storage requirements. In this sense, population matching could swing the selection in favor of a particular candidate system.

EVALUATING DONOR SYSTEMS

Understanding the selection criteria was the first step; evaluating these criteria so as to produce a quantitative measure of transfer suitability is the second. The method* proposed in this section requires only that you evaluate the candidate systems against each criterion using your best judgement.

Exercising judgement based on a large number of facts is difficult when the alternatives exhibit off-setting desirable qualities. Keeping a large number of facts in mind, and using this information effectively, tries our capabilities and often results in uncertainty even after a choice has been made. The decision model that follows "overcomes the (human) memory limitations by allowing the user to selectively evaluate small amounts of the necessary information at any one time. Then, when it becomes necessary for a simultaneous evaluation of all of the pertinent data, the ...computer performs the task with a 'fuzzy' algorithm not unlike that which would be used by a person were he or she is able to do so".**

Evaluation Form

The process begins by completing a "Donor System Evaluation Form" for each system being considered. The form is shown as Figure 2. On it are listed the six selection criteria, each accompanied by a scale that spans the range between zero and 1. The quartile points on the scale are labeled with the characteristics which reflect that level of performance or compatibility. For example, the .75 value on

*Adapted from "Fuzzy Decision Making," by C.P. Whaley, Interface Age, November 1979, pages 87, 90, 91.

**Ibid, pg. 87.

the documentation scale would be chosen if the documentation were fairly complete and understandable, requiring only minor modification during the transfer of the donor system. Similarly, if the recipient site were required to purchase a language compiler (interpreter) in order to implement the applications software, the computer language scale value would be .25.

Although only certain scale values are associated with descriptive text, <u>any</u> scale value may be chosen for each criterion. The quartile points are guideposts only: you must judge the degree of compatibility between your circumstance and the requirements of the donor systems. Subjective evaluation, <u>consistently applied</u>, is what is necessary.

Decision Algorithm

Having completed an evaluation form for each candidate donor system, you are now ready to exercise the decision algorithm. The algorithm is based on the concepts of "fuzzy sets" described in the references listed in the bibliography. Zeros and ones are used when a judgement is not fuzzy (i.e., something either belongs to a category or it does not); numbers in between when it is.

The algorithm is embodied in the computer program listed at the end of this section. The program is written in a most fundamental dialect of BASIC, originally for a Data General Nova 3 computer, and should be easily adaptable to any BASIC interpreter. No special extensions have been used; in fact, string arrays are not assumed. The numbers in "<>" brackets in the print statements are CRT control characters which clear the screen, <12>; dim or restore the intensity, <28>, <29>; or enable/disable the blink, <14>, <15>. These may be removed from the print statements without doing damage to the

Figure 2

1

DONOR SYSTEM EVALUATION FORM

1. Documentation

6					25			i	. 55 . 50 :andable -	·			.75					1.0
Docume	entatio	n		Not Unde	Easily rstood			Underst M	tandable - ajor fication		-1	Unders N	linor				User	s Manual,
								Modii Nec	essary	•		Nedi	fication cessary			Ор		em Specs, g Instructi
									5						١,			
2. Hard	iware																	•
اي ا	.05	.10	.15	.20	.30	.35	.40	.45	. 55 . 50 ike Model	.60	.65	.70	-1	80	.85	.90	.95	J_
0 Misma	itch		S	ame Pe Mair	25 ripheral frame	s -	S	iame Ma Peri	. 50 ike Model oberals	-	S	ame M Peri	.75 ake Mo ipherals	dei -		:	Same I	1.0 Make Mode and
				Upgr	adable			Obta	pherals ainable			Subs	titutabl	e			Per	and ipherals
3. Oper	-																	
L_	.05	.10	.15	.20	.30	.35	.40	.45	.55 .50 ifiable	.60	.65	.70	.75	80	.85	.90	.95	j 1.0
Incompa	atible			Pur	chase				OF .		I	Differe	ent Rele	ease			Ver	Software sion and
				Rec	luired			Ada	ptable			or	Version				R	elease
							•											
4. Corr	puter	Langu	age															
	-	-	•	.20	.30) .35	.40	.45	.55	.60	.65	.70		80	.85	.90	.95	J_
	.05 t Run	-	•	.20 Compile Rec	.30 .25 r Purcha quired) .35 ise	.40	.45 Ava Residen	.55 .50 ilable - it not Used	.60	•65	.70 Di: V	.75 fferent ersion	80	.85	.90	.95	J 1.0 Same 'ersion
L_ 0 Will no	.05 t Run	-	•	.20 Compile Rec	.25 r Purcha quired) .35 Ise	.40	.45 Ava Residen	.55 .50 ilable - it not Used	.60	.65	.70 Di V	.75 fferent ersion	80	.85	.90	.95	Same
L0 Will no on Harc	.05 t Run dware	.10	•	.20 Compile Rec	1.25 r Purcha quired) .35 Ise	.40	.45 Ava Residen	.55 .50 ilable - it not Used	.60	.65	.70 Di V	.75 fferent ersion	80	.85	.90	.95	Same
L_ 0 Will no	.05 t Run dware	.10	•	.20 Compile Rec	quired			Residen	it not Used	1		V	ersion				V	Same 'ersion
L O Will no on Harc 5. Syst	.05 t Run dware cem Sta .05	.10 atus .10	•	.20	,30 .25			.45	.55	1		.70	ersion	80			.95	Same Version
(0 Will no on Harc 5. Syst	.05 t Run dware cem Sta .05	.10 atus .10	.15	.20 Di: Coop	quired) .35	.40	.45 .Ve Coop	it not Used	.60	.65	.70 Prior	ersion	80 er,		.90	.95 Prior	Same Version 1.0 Transfer, Jearby,
(0 Will no on Harc 5. Syst	.05 t Run dware cem Sta .05	.10 atus .10	.15	.20 Di: Coop	.39 .25 stant, erative,) .35	.40	.45 .Ve Coop		.60	.65	.70 Prior	ersion .75 Transfe	80 er,		.90	.95 Prior	Same Version 1.0 Transfer,
(0 Will no on Harc 5. Syst	.05 t Run dware cem Sta .05 erative	.10 atus .10	.15	.20 Di: Coop	.39 .25 stant, erative,) .35	.40	.45 .Ve Coop		.60	.65	.70 Prior	ersion .75 Transfe	80 er,		.90	.95 Prior	Same Version 1.0 Transfer, Jearby,
L_ 0 Will no on Harc 5. Syst 0 Uncoope	.05 t Run dware cem Sta .05 erative	.10 atus .10	.15	.20 Di: Coop	.39 .25 stant, erative,) .35 ed	.40	.45 .45 Coop Never 1		.60 J	.65	.70 Prior D Cooper	ersion .75 Transfe istant, ative D	80 er, onor	.85	.90	.95 Prior N Cooper	Same Version 1.0 Transfer, Jearby,
L_ 0 Will no on Harc 5. Syst 0 Uncoope	.05 t Run dware cem Sta .05 erative	.10 atus .10	.15	.20 Dis Coop Never T	<u> </u>) .35 ed	.40	.45 Ne Coop Never 1	.55 .50 earby, erative, ransferred	.60 J	.65	.70 Prior D Cooper .70	ersion .75 Transfe istant, ative D	80 er, onor	.85	.90	.95 Prior N Cooper	Same Version 1.0 Transfer, Jearby,

Set in the set of t

program.

The program is completely self prompting and interactive. It begins by asking you to name the alternative systems being evaluated. Next, it requests the six criteria values for each system, which you have determined by completing the evaluation forms.

The program then proposes a relationship between each pair of selection criteria, as shown in Figure 3. The weighting scale which defines these relationships is presented in Figure 3 also. These relationships represent the consensus of Clearinghouse experts who have had considerable experience in transferring information systems. In their view, for instance, "documentation" is demonstratedly more important (weighting scale value 7) than "language," and "hardware" is weakly (3) more important than "operating software."

If you accept the consensus of the Clearinghouse experts, the program uses these relationships and the input you provided to determine the best transfer candidate. Should you care to define the relationship between pairs of selection criteria yourself, you may, and the algorithm will use this input to evaluate the alternative systems.

How Good a Transfer?

Again, relying on Clearinghouse expert judgement, an evaluation form was completed for a hypothetical system which exhibited minimal qualities for each selection criterion. When processed through the decision algorithm, the resulting decision value was 14. A decision value of 14 is the lowest that offers reasonable probability of system transfer success. The Clearinghouse recommends that if your best candidate system falls below this value, no transfer be attempted.

Using the Evaluation Model

If you have access to a computer which runs BASIC, you will want to implement the analysis software presented here. If not, merely complete "Donor System Evaluation Forms" for each candidate system and send them to the Clearinghouse. We will be glad to perform the analysis and return the results to you in the next day's mail. Figure 3

CLEA	RING	OUSE DONOR SYSTEM	ANALYSIS	
CRITERIA W				
(USE 2,	4,6 (OR 8 WHEN IMPORTANC	E FALLS BETWEEN)	
1 = F	QUAI	IMPORTANCE, ONE ON	FR THE OTHER	
		MPORTANCE, ONE OVE		
		S IMPORTANCE, ONE C		
			ONE OVER THE OTHER	
9 = A	BSOL(JTE IMPORTANCE, ONE	OVER THE OTHER	
CRITERION		CRITERION	DOMINANT	SCALE
(1)		(2)	CRITERION	VAL.UE
DOCUMENT.	VS	HARDWARE	DOCUMENT.	3
DOCUMENT. DOCUMENT.	VS	OP. SOFT.	DOCUMENT.	5
DOCUMENT.	VS	LANGUAGE	DOCUMENT.	7
DOCUMENT.		STATUS	DOCUMENT.	7
DOCUMENT.		DEMOGRAPHY	DOCUMENT.	9
HARDWARE		OP. SOFT.	HARDWARE	3
HARDWARE		LANGUAGE	HARDWARE	3
HARDWARE		STATUS	HARDWARE	5
HARDWARE		DEMOGRAPHY	HARDWARE	8
OP. SOFT.		LANGUAGE	OP. SOFT.	3
DP. SOFT.		STATUS	OP. SOFT.	4
DP. SOFT.	VS	DEMOGRAPHY	OP. SOFT.	6
	VS	STATUS	LANGUAGE	5
LANGUAGE STATUS	VS	DEMOGRAPHY	LANGUAGE	5
STATUS	VS	DEMOGRAPHY	STATUS	5

PROGRAM LISTING DONOR SYSTEM ANALYSIS

0010 REM SEARCH GROUP, INC. CLEARINGHOUSE DONOR SYSTEM ANALYSIS 0020 REM 0030 REM BY 0040 REM STEVE E. KOLODNEY 0050 REM 0060 REM NOTE: ADAPTED FROM A PROGRAM BY C.P. WHALEY CALLED "FDM", INTERFACE 0070 REM 0080 REM 0070 REM AGE, NOVEMBER 1979, PG. 87-91 0100 REM 0110 DIM V#E33 0120 INPUT "PRINT MATH RESULTS? ", V\$ 0130 DIM AC10, 103, BC103, DC103, EC103, RC103 0140 DIM L\$[80], A\$[10], S[10, 10], D1[10] 0150 DIM XE153, YE153, LE103, C\$E103 0160 ON ESC THEN STOP 0170 FOR I=1 TO 15 0180 LET X[I]=1 0190 READ YEI] 0200 NEXT I 0210 GOSUB 0630 0220 GOSUB 0740 0230 GOSUB 0970 0240 GOSUB 0270 0250 GOSUB 1490 0260 END 0270 REM EIGEN ANALYSIS ROUTINE 0280 FOR I=1 TO M 0270 LET ELIJ=1/M 0300 LET BLIJ=ELIJ 0310 NEXT I 0320 FOR I=1 TO M LET TI=0 FOR J=1 TO M 0330 0340 0350 LET T1=T1+B[J]*A[I,J] 0360 NEXT J LET REIJ=T1 0370 0380 NEXT I 0370 LET S1=0 0400 FOR I=1 TO M 0410 LET S1=S1+R[I] 0420 NEXT I 0430 FOR I=1 TO M 0440 LET ELIJ=RLIJ/S1 0450 NEXT I 0460 FOR I=1 TO M 0470 LET CIIJ=ABS(BIIJ-EIIJ) 0480 IF (CII]-. 001)>0 THEN GOTO 0510 0490 NEXT I 0500 GOTO 0550 0510 FOR I=1 TO M 0520 LET BLIJ=ELIJ 0530 NEXT I 0540 GOTO 0320 0550 LET L9=S1 0560 FOR I=1 TO M 0570 LET DIIJ=ECIJ*M 0580 NEXT I 0590 LET M2=(L9-M)/(M-1) 0600 LET Q=SQR(M2/2)

```
0610 IF V$="YES" THEN GOSUB 1870
0620 RETURN
0630 REM DATA ENTRY ROUTINE
0640 GDSUB 1810
0650 INPUT "ENTER NUMBER OF ALTERNATIVE SYSTEMS: ",N
0660 FOR I=1 TO N
       PRINT TAB(5); "<28>NAME ALTERNATIVE # ")1; "<29>";
INPUT A$
0670
0680
0690
        LET LIJ=LEN(A$)
0700
        IF I>1 THEN LET LCIJ=LCIJ+LCI-1]
        LET L$=L$, A$
0710
0720 NEXT I
0730 RETURN
0740 REM ESTABLISH CRITERIA ROUTINE
0750 COSUB 1810
0760 LET M=6
0770 PRINT "RATINGS OF ALTERNATIVES"
0780 PRINT "-----"
                                       . .
0790 PRINT TAB(5); "<28>ENTER THE VALUE BETWEEN 0 AND 1"
0800 PRINT TAB(5); "TAKEN FROM THE DONOR SYSTEM WORKSHEET<29>"
0810 PRINT
0820 FOR I=1 TO M
        LET ALL, IJ=1
0830
0840
        READ C$
0850
        LET L1=1
        FOR J=1 TO N
0860
0870
          LET L2=L(J]
0880
          LET A$=L$[L1,L2]
0870
          PRINT "<28>ENTER <29>"; C$; "<28> RATING FOR <29>"; A$;
          INPUT SEL, JI
0900
0910
          IF SEI, JJ>1 THEN GOTO 0890
          IF SEI, JICO THEN GOTO C890
0920
0930
          LET L1=L[J]+1
0940
       NEXT J
0950 NEXT I
0960 RETURN
0970 REM CRITERIA WEIGHTING ROUTINE
0980 LET F=0
0990 GOSUB 1810
1000 IF F=1 THEN PRINT "ENTER 1 OR 2 FOR DOMINANT CRITERION, THEN SCALE VALUE"
1010 IF F=1 THEN PRINT "<14>***<15>SEPARATE ENTRIES BY A COMMA<14>***<15>"
1020 PRINT
1030 PRINT
             TAB(5); "CRITERIA WEIGHTING SCALE"
1040 PRINT TAB(5); "<28>USE 2,4,6 OR 8 WHEN IMPORTANCE FALLS BETWEEN(29>"
             TAB(10); "1 = EQUAL IMPORTANCE, "; "<28> ONE OVER THE OTHER<29>"
1050 PRINT
              TAB(10); "3 = WEAK IMPORTANCE, "; "<28> DNE OVER THE OTHER<29>"
1060 PRINT
              TAB(10); "5 = STRONG IMPORTANCE, "; "<28> ONE OVER THE OTHER<29>"
1070 PRINT
            TAB(10); "7 = DEMONSTRATED IMPORTANCE, "; "<28> ONE OVER THE OTHER<29>"
TAB(10); "9 = ABSOLUTE IMPORTANCE, "; "<28> ONE OVER THE OTHER<29>"
1080 PRINT
1090 PRINT
1100 DELAY =5
1110 LET L1=0
                 (1) "; TAB(16); "< (2) "; TAB(40); "DOMINANT", "VALUE"
1120 PRINT "
1130 PRINT "---
                    ----"; TAB(16);"-----"; TAB(40);"-----","----"
1140 FOR I=1 TO M-1
                                                                     a
1150
        RESTORE 2050
        FOR K=1 TO I
1160
1170
          READ C$
1180
        NEXT K
1190
        FOR J=I+1 TO M
1200
          LET L1=L1+1
           READ A$
1210
           IF F=1 THEN GOTO 1270
1220
           PRINT C$; TAB(11); "vs. "; TAB(16); A$; TAB(40);
1230
          IF X[L1]=1 THEN PRINT C$, Y[L1]
IF X[L1]=2 THEN PRINT A$, Y[L1]
1240
1250
1260
          GOTO 1330
```

```
16
```

```
1270
                     PRINT C$; TAB(11); "vs. "; TAB(16); A$; TAB(40);
                     INPUT XEL13, YEL13
1280
1290
                     IF X[L1]>2 THEN GOTO 1270
                     IF XLL11<1 THEN GOTO 1270
IF YLL139 THEN GOTO 1270
1300
1310
                     IF YLL13<1 THEN GOTO 1270
1320
                     LET ACJ, I]=Y[L1]
1330
1340
                     LET ALI, JJ=1/YLL1]
1350
                     IF X[L1]=2 THEN GOTO 1380
                     LET ACI, J]=Y[L1]
LET ACJ, I]=1/Y[L1]
1360
1370
1380
                NEXT J
1390 NEXT I
1400 IF F=3 THEN GOTO 1450
1410 IF F=1 THEN LET F=3
1420 IF F=3 THEN GOTO 0990
1430 PRINT TAB(5); "THESE RELATIONSHIPS REPRESENT THE SECTION AND A STREET AND A ST
1450 INPUT "<28>ENTER OTHER SCALE VALUES? <29>", A$
1460 IF AS="YES" THEN LET F=1
1470 IF F=1 THEN GOTO 0990
1480 RETURN
1490 REM PRINT RESULTS ROUTINE
1500 GOSUB 1810
1510 FOR J=1 TO N
                LET D1[J]=999999
1520
                FOR I=1 TO M
1530
                     LET SEI, JJ=SEI, JJ^DEIJ
1540
1550
                     IF SEL, JIKDIEJI THEN LET DIEJI=SEL, JI
1560
                NEXT I
1570 NEXT J
1580 PRINT
1590 PRINT
1600 PRINT
1610 PRINT
                            TAB(20); "DECISION VALUES"
1620 PRINT TAB(20); "-----
1630 LET L1=1
1640 LET M5=-9999
1650 FOR I=1 TO N
1660
               LET L2=L[1]
               LET AS=LS[L1, L2]
1670
                PRINT TAB(20); A$; TAB(31);
1680
1690
                PRINT USING "####. #", D1EI3*100
1700
                IF DICIJOMS THEN LET C5=I
1710
                IF D1013>M5 THEN LET M5=D1013
1720
                LET L1=L[I]+1
1730 NEXT I
1740 LET L1=1
1750 IF C5>1 THEN LET L1=L[C5-1]+1
1760 LET L2=L[C5]
1770 LET A$=L$[L1, L2]
1780 PRINT
1790 PRINT
                          TAB(20); "<14>"; A$; "<15>"; " IS THE BEST CHOICE"
1800 RETURN
1810 PRINT "<12>"
1820 PRINT
                          TAB(15); "SEARCH GROUP, INC"
1830 PRINT
                            TAB(6); "CLEARINGHOUSE DONOR SYSTEM ANALYSIS"
1840 PRINT
                           TAB(6); "----
1850 PRINT
1840 RETURN
1870 REM MATH RESULTS
1880 PRINT "<12>"
1890 PRINT "EIGENVALUE= ";L9
1900 PRINT
1910 PRINT "EIGENVECTOR. . . "
1920 FOR I=1 TO M
```

17

1930 PRINT E[I] 1940 NEXT I 1950 PRINT 1960 PRINT "ALPHA-VECTOR..." 1970 FOR I=1 TO M 1980 PRINT D[I] 1970 NEXT I 2000 PRINT 2010 PRINT "CONSISTENCY OF MATRIX= "; Q 2020 STOP 2030 RETURN 2040 DATA 2,4,6,7,9,3,4,5,8,3,5,7,3,4,2 2050 DATA "DOCUMENT.", "HARDWARE", "CP. SOFT. ", "LANGUAGE" 2060 DATA "STATUS", "DEMOGRAPHY"

i-i

Section 4

BIBLIOGRAPHY

Saaty, T.L. "A Scaling Method for Priorities in Hierarchical Structures." Journal of Mathematical Psychology, 1977, 15, 234-281.

Whaley, C.P. "Fuzzy Decision Making." Interface Age, November 1979, 87-91.

Yager, R.R. "Multiple Objective Decisionmaking Using Fuzzy Sets." International Journal of Man-Machine Studies, 1977, 9, 375-382.


`

APPENDIX

MASTER "DONOR SYSTEM EVALUATION FORM" SUITABLE FOR REPRODUCTION

DONOR SYSTEM EVALUATION FORM

e i he national



Instructions: Estimate how well the donor system rates on each criterion by circling the appropriate scale value. Review each criterion separately and independently from the others.