
86246 | Felons baroled and n in in it is a second **FY 1901** Sk virginia Department of Corrections FV 1981



# FELONS PAROLED AND DISCHARGED

# Fiscal Year Ending June 30, 1981

### U.S. Department of Justice 86246 National Institute of Justice

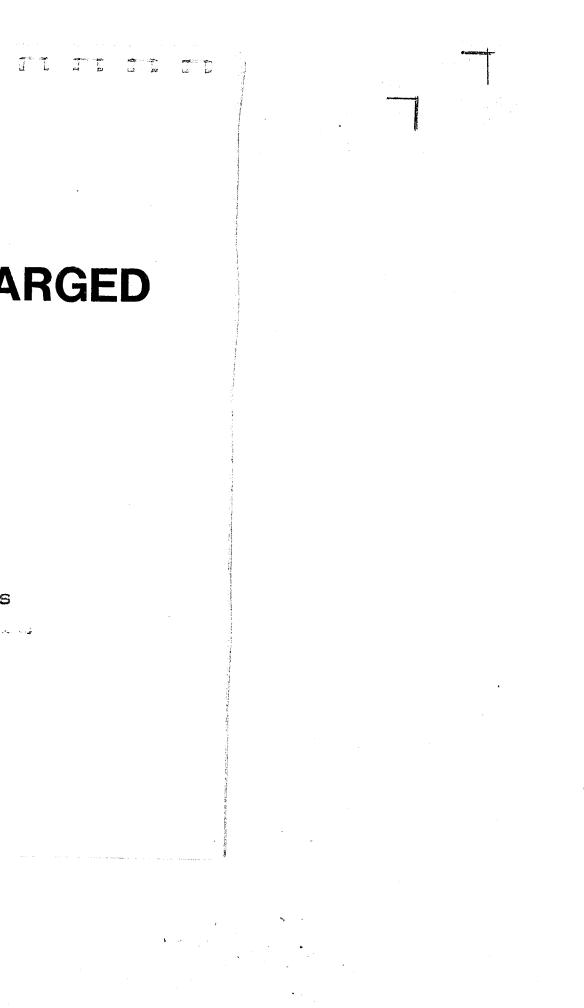
This document has been reproduced exactly as received from the person or organization originating it. Points of view or opinions stated in this document are those of the authors and do not necessarily represent the official position or policies of the National Institute of Justice.

Permission to reproduce this copyrighted material has been granted by Virginia Department of Corrections

to the National Criminal Justice Reference Service (NCJRS).

Further reproduction outside of the NCJRS system requires permission of the copyright owner. NCJRS OCT 8 1982 ACQUISITIONS

Virginia Department of Corrections Division of Program Development and Evaluation - Research and Reporting Unit-



# Virginia Department of Corrections

R. K. Procunier DIRECTOR

Doris R. DeHart, Deputy Director YOUTH & COMMUNITY SERVICES

Robert M. Landon, Deputy Director ADULT INSTITUTIONAL SERVICES

Frank Mueller, Deputy Director ADMINISTRATION & OPERATIONS

S. Cary Gill, Assistant Director CAPITAL OUTLAY & MAINTENANCE Herbert A. Parr, Assistant Director STAFF SUPPORT & SERVICES


Edward E. Schultz, Jr., Assistant Director EMPLOYEE RELATIONS

William E. Weddington, Assistant Director PROGRAM DEVELOPMENT & EVALUATION

> Robert E. Zukowski, Assistant Director FINANCE

P. O. Box 26963 Richmond, Virginia 23261

4/82



**Mailing List Update** Please ADD the name/address indicated below, to the mailing list. Please REMOVE the name/address indicated below, from the mailing list. (Address label attached.) Please REVISE the name/address/number of copies listed on the attached address label, as indicated below. (If more than one, the number of copies will appear in the upper right part of the label.) Please SEND \_\_\_\_\_ additional copies of the current report. Please SEND \_\_\_\_\_ copies of the last annual report. (Specify year: \_ NAME/ADDRESS/NUMBER OF COPIES: 1 1 1 1 1 1 111 111 FPD-FY81 FPD 00074 NCJRS ACQUISITION DEPARTMENT BOX 6000 ROCKVILLE MD 20850 Return this information to: **VIRGINIA DEPARTMENT OF CORRECTIONS RESEARCH AND REPORTING UNIT REPORTING SECTION** P.O. BOX 26963 **RICHMOND, VIRGINIA 23261** 

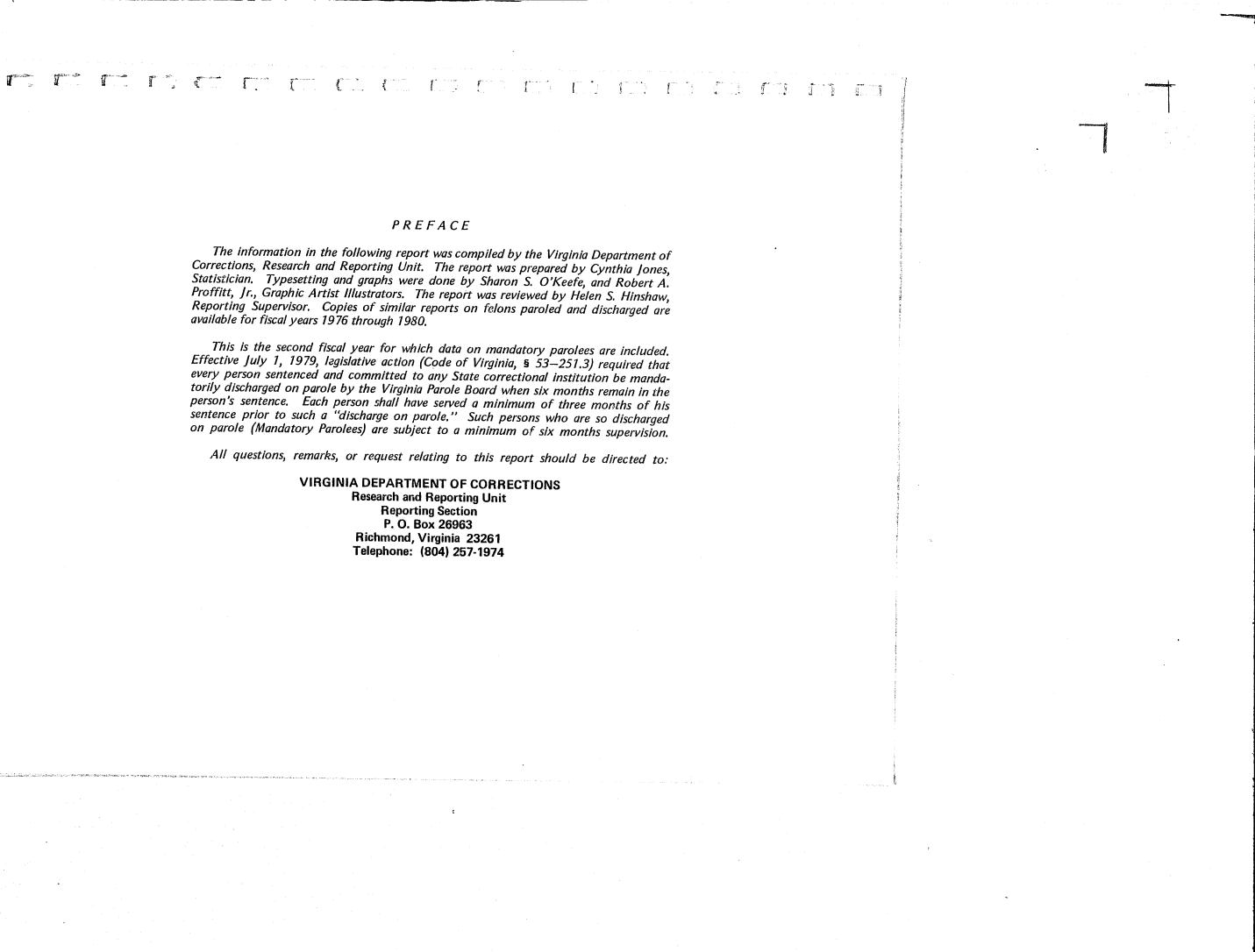
### PREFACE

The information in the following report was compiled by the Virginia Department of Corrections, Research and Reporting Unit. The report was prepared by Cynthia Jones, Statistician. Typesetting and graphs were done by Sharon S. O'Keefe, and Robert A. Proffitt, Jr., Graphic Artist Illustrators. The report was reviewed by Helen S. Hinshaw, Reporting Supervisor. Copies of similar reports on felons paroled and discharged are available for fiscal years 1976 through 1980.

This is the second fiscal year for which data on mandatory parolees are included. Effective July 1, 1979, legislative action (Code of Virginia, § 53-251.3) required that every person sentenced and committed to any State correctional institution be mandatorily discharged on parole by the Virginia Parole Board when six months remain in the person's sentence. Each person shall have served a minimum of three months of his sentence prior to such a "discharge on parole." Such persons who are so discharged on parole (Mandatory Parolees) are subject to a minimum of six months supervision.

All questions, remarks, or request relating to this report should be directed to:

VIRGINIA DEPARTMENT OF CORRECTIONS **Research and Reporting Unit Reporting Section** P. O. Box 26963 Richmond, Virginia 23261 Telephone: (804) 257-1974



# Contents

of Folone Percled and Direk

Gunn	
Figur	e 1 — Term of Sentence Versus Time Served—Felons Paroled and Discharged
	- TABLES -
I	Number of Months Served Prior to Parole or Discharge from the Virginia State Correctional System
II	Felons Discharged from the Virginia State Correctional System by Offense According to Term of Sentence
III	Felons Discretionarily Paroled from the Virginia State Correctional System by Offense According to Term of Sentence
IV	Felons Mandatorily Paroled from the Virginia State Correctional System by Offense According to Term of Sentence.
V	Total Felons Discharged and Paroled from the Virginia State Correctional System by Offense According to Term of Sentence
VI	Term of Sentence Versus Time Served — Felons Discharged from the Virginia State Correctional System
VII	Term of Sentence Versus Time Served — Felons Discretionarily Paroled from the Virginia State Correctional System
VIII	Term of Sentence Versus Time Served — Felons Mandatorily Paroled from the Virginia State Correctional System
IX	Term of Sentence Versus Time Served — Felons Paroled and Discharged from the Virginia State Correctional System
х	Felons Discharged from the Virginia State Correctional System by Offense According to Time Served
XI	Felons Discretionarily Paroled from the Virginia State Correctional System by Offense According to Time Served
XII	Felons Mandatorily Paroled from the Virginia State Correctional System by Offense According to Time Served
XIII	Summary of Outgoing Prisoners
XIV	Ten Year Comparison of Releases

Page . . . . . . . . 1 . . . . . . .2 . . . . . . .3 . . . . . . . . . 4 . . . . . . .5 . . . . . . .6 . . . . . . .7 . . . . . . .8 . . . . . . .9 . . . . . .10 . . . . . .11 . . . . . .12 . . . . .13 .....14 . . . . .15 . . . . .15

# Felons Paroled and Discharged from the Virginia State Correctional Sys Fiscal Year Ending June 30, 1981

### DISCHARGES

A total of 244 felons were discharged during the fiscal year which ended June 30, 1981. Of these, 131 or 53.7% were first releases, 100 or 41.0% were discharged after having been returned as mandatory parole violators, and 13 or 5.3% were discretionary parole violators. In total, there were 113 (46.3%) felons discharged who were violators. First releases served an average of 10 months, while violator releases served an average of 32 months. The average time served by all discharges was 20 months. Of the 244 discharges, 230 or 94.3% served less than 5 years. The longest time served was 8 years, 9 months.

More than half (155 or 63.5%) of the discharged felons had committed Offenses Against Property, while 47 or 19.3% had committed Offenses Against Persons.

There were 160 (65.6%) felons discharged who had sentences of 2 years or less, 53 or 21.7% with sentences of 3 to 5 years, and 31 or 12.7% with sentences of over 5 years. The longest sentence was 17 years.

### DISCRETIONARY PAROLEES

There were 2,303 felons discretionarily paroled during fiscal year 1981. Of these, 2,162 or 93.9% were first releases, 140 or 6.1% were discretionary parole violators and 1 or 0.4% was a mandatory parole violator. In total there were 141 (6.1%) felons discretionarily paroled who were parole violators. First releases served an average of 40 months, while violator releases served an average of 85 months. On the average, the discretionary parolees served 42 months. Of the 2,303 discretionary parolees, 2,227 or 96.7% served less than 10 years. The longest time served was 47 years, 10 months.

Among the discretionary parolees, 1,011 or 43.9% had committed Offenses Against Persons and 979 or 42.5% had commited Offenses Against Property. There were 162 (7.0%) parolees who had terms of 2 years or less. A total of 1,401 (60.8%) had sentences 10 years. Thirteen felons with life sentences were

### MANDATORY PAROLEES

There were 1,400 felons mandatorily paroled of year 1981. Of these, 1,201 or 85.8% were first reli-1.5% were mandatory parole violators, and 178 or discretionary parole violators. In total, 199 or 14 mandatory parolees were violators. First releases se average of 18 months, while violator releases averaged All of the parolees served an average of 22 months. Of mandatory parolees, 1,388 or 99.1% served less that The longest time served was 26 years, 2 months.

Of the 1,400 mandatory parolees, 293 or 20.9% Offenses Against Persons and 763 or 54.5% commit Against Property.

There were 719 (51.4%) parolees who had terms of 2 years or less. A total of 1,335 or 95.4% had a less than 10 years.

## TOTAL DISCHARGES AND PAROLES

There were 3,947 felons discharged or paroled durin 1981. Of these, 3,494 or 88.5% were first releases, w 11.5% were violator releases. The average time se parolees and discharges was 34 months.

### **OTHER OUTGOING RELEASES**

Among the other outgoing felons, there were 6 felon 28 released by court order, and 17 felons who die

-1-

ಕರ್. ವರ್. ಕಿತೆ ಕೆಸ	Q 5	L	3 1	er: C
stem				
sentences s of less t paroled.	han			
during fi leases, 21 12.7% v 4.2% of erved an d 46 mon Of the 1, an 10 ye	l or vere the aths. 400			
6 commi ted Offe				
of sente sentence				
ng fiscal ; while 45 erved by	3 or			
ns pardo: ed.	ned,			

÷ •

FISCAL YEAR ENDED JUNE 30, 1981

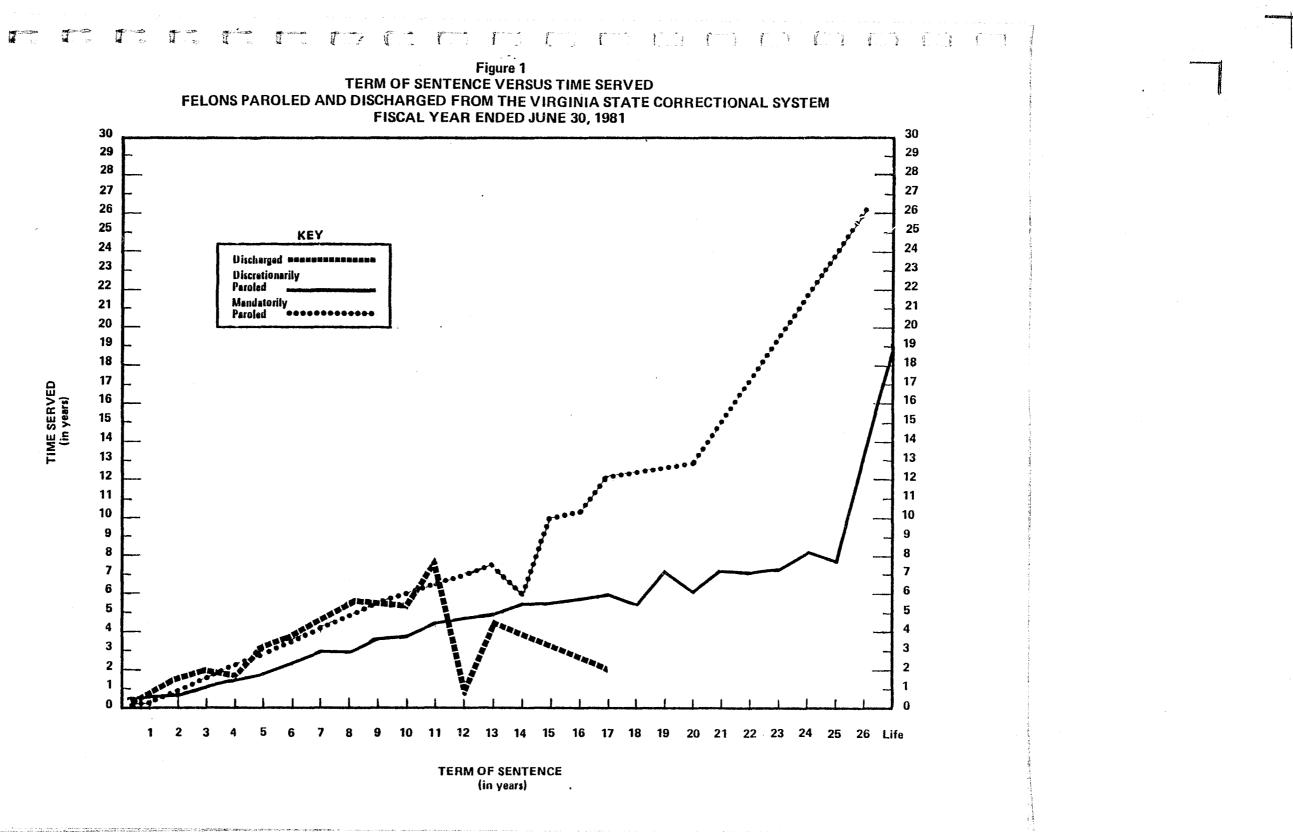



TABLE I	
NUMBER OF MONTHS SERVED PRIOR TO PAROLE OR DISCHARGE	FROM THE
VIRGINIA STATE CORRECTIONAL SYSTEM FOR FISCAL YEAR ENDED	JUNE 30, 1981

	0	DISCHAR	GES	DISCR	ETIONARY F	PAROLES	MAND	ATORY P	AROLES
No. of Months Served*	Total	First Release	Violator Release	Total	First Release	Violator Release	Total	First Release	Violator Release
Under 12 Months	104	85	19	273	272	1	652	643	9
12 – 23 Months	73	38	35	555	553	2	259	233	26
24 – 35 Months	24	5	19	443	433	10	203	157	46
36 – 47 Months	19	2	17	273	251	22	117	74	43
48 – 59 Months	10	1	9	227	209	18	67	37	30
60 – 71 Months	5	-	5	193	172	21	46	27	19
72 – 119 Months	9		9	263	214	49	44	23	21
120 - 179 Months	-	-		47	39	8	11	6	5
180 – 239 Months	-			18	15	3			
240 Months and Over	—			11	4	7	1	1	
TOTAL	244	131	113	2,303	2,162	141	1,400	1,201	199
Average No. of Months Served	20	10	32	42	40	85	22	18	46
Median Month	14	9	24	31	29	70	13	11	41

\*NOTE: Time served in local jails before commitment to the State Correctional System has been included in the calculation of number of months served. -3-



# TABLE II FELONS DISCHARGED FROM THE VIRGINIA STATE CORRECTIONAL SYSTEM BY OFFENSE ACCORDING TO TERM OF SENTENCE FISCAL YEAR ENDED JUNE 30, 1981

.

		-		TER	MO	= SE	ΝΤΕΝ	CE		
OFFENSES	Under 1 Year	1 Year	2 Years	3 Years	4 Years	5 Years	6 - 9 Years	10 - 14 Years	15 - 19 Years	20 Years and over
Offenses Against Persons	9	11	9	3	2	4	6	3		
Offenses Against Property	17	41	38	21	7	11	13	6	1	—
Offenses Against Decency, Morality, Peace, & Good Order			1	2	1		_		_	
Offenses Against Public Justice and Administration	2	_	1	_	1	_	—	- <b>-</b>	_	_
Violation of Traffic and Vehicle Laws	2	14	2			_			_	. —
Offenses Against Public Policy, Economy, and Health		13		1			1	1		
TOTAL	30	79	51	27	11	15	20	10	1	

-4-

:

and the state of the second second

A CONTRACT OF THE AREA TO AN ADDRESS AND A LARGER AND A CONTRACT.

\*

.

.

Life	Total	
-	47	
-	155	
	4	
_	4	
-	18	
	16	
—	244	
		•

.

, .

L.

-

				1												
FELONS DISCRETION	BY OFF	FENSE	LED FF	RDING	HE VIR TO TE	ERM OF	SENT	CORRE ENCE	ECTION/	<b>AL SYSTE</b>	M			a de la marca de la marca de la marca de la marca de la dela de la dela de la dela dela		
							ENTE	NCE						and the second second		
OFFENSES	Under 1 Year	1 Year	2 Years	3 Years	4 Years	5 Years			15 - 19 Years	20 Years and over	Life	Total		an a		
Offenses Against Persons	_	4	24	32	66	108	192	219	138	216	12	1,011		1		
Offenses Against Property	-	14	82	81	182	142	243	150	53	31	1	979				
Offenses Against Decency, Morality, Peace, & Good Order	-	4	2	2	-	5	6	2	1	4		26				
Offenses Against Public Justice and Administration	-	-	1	2	-	4	_	4	_			11				
Violation of Traffic and Vehicle Laws	-	2	9	3	4	-	4	_	_			22				
Offenses Against Public Policy, Economy, and Health		3	17	22	26	57	58	44	14	13		254		j.		
TOTAL		27	135	142	278	316	503	419	206	264	13	2,303				
					E									nen de la composición		
				-	-0											
													week water a strategy day in the state			

. -

.

and the second s

·· •• •

. .

•

1

.

- ·

FELONS MANDATO														•	ĺ.	
FELONS MANDATO																
FELONS MANDATO				TABLI	E IV								and the second			
	BY OFF	ENSE		RDING	TO TE	RM OF	SENT		TIONAL	. SYSTEM						
				ТЕ	RM	OF S	ENTE	NCE				<b></b>	t d'e seature d'e			
OFFENSES	Under 1 Year	1 Year	2 Years	3 Years	4 Years	5 Years	6 - 9 Years	10 - 14 Years	15 - 19 Years	20 Years and over	Life	Total				
Offenses Against Persons	7	32	36	37	26	47	69	25	10	4		293				
offenses Against Property	19	167	194	116	83	73	91	19	1			763	-			
Offenses Against Decency, Morality, Peace, & Good Order	1	7	5	3	2	7	1	3		_	_	29				
offenses Against Public Justice and Administration	2	1	3	1	_		-		_	_	-	7				
iolation of Traffic and Vehicle Laws	1	155	23	6	_	1	2	_			-	188	and the second			
ffenses Against Public Policy, Economy, and Health	8	37	21	17	7	18	9	2	1		_	120	Standing of the state of the st			
OTAL	38	399	282	180	118	146	172	49	12	4		1,400				
													jar Brinnen andra			
				6	<b></b>											
					····	• •						- · ·	 ېن ان ۱			
					•											

# TABLE VTOTAL FELONS DISCHARGED AND PAROLED\* FROM THE VIRGINIA STATECORRECTIONAL SYSTEM BY OFFENSE ACCORDING TO TERM OF SENTENCEFISCAL YEAR ENDED JUNE 30, 1981

	1					· · · · · · · · · · · · · · · · · · ·						·····
				TE	RM	OF S	ENTE	ENCE				
OFFENSES	Under 1 Year	1 Year	2 Years	3 Years	4 Years	5 Years	6 - 9 Years	10 - 14 Years	15 - 19 Years	20 Years and over		Total
Offenses Against Persons	16	47	69	72	94	159	267	247	148	220	12	1,351
Offenses Against Property	36	222	314	218	272	<b>226</b> <sup>°</sup>	347	175	55	31	1	1,897
Offenses Against Decency, Morality, Peace, & Good Order	1	11	8	7	3	12	7	5	1	4	-	59
Offenses Against Public Justice and Administration	4	1	5	3	1	4	_	4			-	22
Violation of Traffic and Vehicle Laws	3	171	34	9	4	1	6			_	-	228
Offenses Against Public Policy, Economy, and Health	8	53	38	40	33	75	68	47	15	13	-	390
TOTAL	68	505	468	349	407	<sup>.</sup> 477	695	478	219	268	13	3,947

\*Discretionary and Mandatory Parole.

--7--

# TABLE VI TERM OF SENTENCE VERSUS TIME SERVED\* FELONS DISCHARGED FROM THE VIRGINIA STATE CORRECTIONAL SYSTEM FISCAL YEAR ENDED JUNE 30, 1981

•

.

			TIME SI	ERVED	
Term of Sentence	Frequency	Mean	Median	Mode	No./% Above M
Under 1 year 1 year — 1 year, 11 months 2 years — 2 years, 11 months 3 years — 3 years, 11 months 4 years — 4 years, 11 months 5 years — 5 years, 11 months 6 years — 6 years, 11 months 7 years — 7 years, 11 months 8 years — 8 years, 11 months 9 years — 9 years, 11 months 10 years — 10 years, 11 months 11 years — 11 years, 11 months	30 79 51 27 11 15 10 4 6  4 3	2 mos. 8 mos. 1 yr. 6 mos. 2 yrs. 1 yr. 9 mos. 3 yrs. 3 mos. 3 yrs. 9 mos. 4 yrs. 8 mos. 5 yrs. 7 mos. 5 yrs. 5 mos. 7 yrs. 8 mos.	2 mos. 8 mos. 1 yr. 3 mos. 2 yrs. 1 yr. 6 mos. 3 yrs. 4 mos. 4 yrs. 4 yrs. 9 mos. 5 yrs. 9 mos. 5 yrs. 2 mos. 7 yrs. 6 mos.	1 mo. 7 mos. 1 yr. 3 mos. 2 yrs. ** 3 yrs. 8 mos. ** 	5/17 32/41 9/18 9/33 5/45 9/60 7/70 2/50 4/67 / 3/75 1/33
12 years — 12 years, 11 months 13 years — 13 years, 11 months 14 years — 14 years, 11 months 15 years — 15 years, 11 months 16 years — 16 years, 11 months 17 years — 17 years, 11 months	1 2  - 1	1 yr. 1 mo. 4 yrs. 6 mos.   2 yrs.			-/ -/ -/ -/


\*Time Served rounded back to the nearest whole month.

.

\*\*Has more than one mode.

-8-

:



- · ·

.

A DEDITING STREET, A STREET, AND A STREET, A

.

		ED FROM THE VIE YEAR ENDED JU		ORRECTIONAL S	YSTEM	a series and the series of the		
		I	TIME SE					
Term of Sentence	Frequency	Mean	Median	Mode	No./% Above Mean	- Alternative States		
					/			
Under 1 year		7	 6	**	-/ 5/18%	輝 (注 ) (二) (二) (二) (二) (二) (二) (二) (二) (二) (		
1 year 1 year, 11 months	27 135	7 mos.	6 mos. 8 mos.	7 mcs	5/18% 48/36%			
2 years – 2 years, 11 months	135	8 mos. 1 yr. 1 mo.		7 mos. 8 mos.	48/30% 58/41%			
3 years – 3 years, 11 months 4 years – 4 years, 11 months	278	1 yr. 1 mo. 1 yr. 6 mos.	1 yr. 1 yr. 6 mos.	1 yr. 10 mos.	132/47%			
5 years – 5 years, 11 months	316	1 yr. 9 mos.	1 yr. 9 mos.	1 yr. 1 mo.	154/49%			
6 years – 6 years, 11 months	169	2 yrs. 3 mos.	2 yrs. 2 mos.	1 yr. 8 mos.	69/41%			
7 years – 7 years, 11 months	84	2 yrs. 11 mos.	2 yrs. 8 mos.	**	32/38%			
8 years – 8 years, 11 months	173	2 yrs. 11 mos.	2 yrs. 9 mos.	1 yr. 9 mos.	75/43%			
9 years – 9 years, 11 months	77	3 yrs. 8 mos.	3 yrs. 7 mos.	4 yrs. 2 mos.	38/49%	مىرىيە بىرىمىرىيە بىرىمىرىيە بىرىمىرىيە بىرىمىرىيە بىرىمىرىيە بىرىمىرىيە بىرىمىرىيە بىرىمىرىيە بىرىمىرىيە بىرىم بىرىمىرىيە بىرىمىرىيە بىرىمىرىيە بىرىمىرىيە بىرىمىرىيە بىرىمىرىيە بىرىمىرىيە بىرىمىرىيە بىرىمىرىيە بىرىمىرىيە بى		
10 years – 10 years, 11 months	194	3 yrs. 8 mos.	3 yrs. 4 mos.	3 yrs. 1 mo.	81/42%	1 T T T T T T T T T T T T T T T T T T T		
11 years – 11 years, 11 months	64	4 yrs. 5 mos.	4 yrs. 5 mos.	**	31/48%			
2 years – 12 years, 11 months	83	4 yrs. 8 mos.	4 yrs. 9 mos.	**	43/52%	a second and a second		
13 years - 13 years, 11 months	41	4 yrs. 11 mos.	4 yrs. 6 mos.	**	15/37%			
4 years – 14 years, 11 months	37	5 yrs. 5 mos.	5 yrs. 2 mos.	**	16/43%			
15 years – 15 years, 11 months	82	5 yrs. 6 mos.	5 yrs. 5 mos.	4 yrs. 2 mos.	39/48%			
6 years - 16 years, 11 months	54	5 yrs. 8 mos.	5 yrs. 9 mos.	5 yrs. 11 mos.	<b>29</b> /54%	3		
17 years – 17 years, 11 months	24	5 yrs. 11 mos.	5 yrs. 10 mos.	**	11/46%	њ <i>г</i>		
18 years – 18 years, 11 months	22	5 yrs. 5 mos.	5 yrs.	**	9/41%			
9 years – 19 years, 11 months	24	7 yrs. 2 mos.	7 yrs. 3 mos.	**	13/54%			
20 years – 20 years, 11 months	103	6 yrs. 1 mo.	5 yrs. 8 mos.	5 yrs. 7 mos. **	43/42%			
21 years – 21 years, 11 months	22	7 yrs. 2 mos.	7 yrs.	**	9/41%			
22 years – 22 years, 11 months	9	7 yrs. 1 mo.	5 yrs. 6 mos.		2/22%			
3 years – 23 years, 11 months	10	7 yrs. 4 mos.	6 yrs. 5 mos.	0	5/50%			٠
24 years – 24 years, 11 months	10	8 yrs. 2 mos.	7 yrs. 11 mos.	9 yrs.	5/50%			
25 years – 25 years, 11 months	24	7 yrs. 9 mos.	7 yrs. 7 mos.	8 yrs. 1 mo. **	11/46%	• · · · · · · · · · · · · · · · · · · ·		
26 years and over Life	86	11 yrs. 4 mos.	10 yrs. 4 mos.	I	33/38% 5/38%			
_118	13	18 yrs. 8 mos.	16 yrs. 5 mos.	20 yrs.	5/38%			

. 1

·····

5

\* .

•

. .

TERM OF SERVIENCE VERSUS TIME SERVED'     FELONS MANDATORILLY PROLED FROM LAS STATE CORRECTIONAL SYSTEM     FIGURE FORMULE STATE CORRECTIONAL SYSTEM     Time of Sentance   Frequency   Mean     TIME SERVED     TIME SERVED     TIME SERVED     No./%     Distribution of the model o	FELONS MANDATO	TERM OF S						•
FISCAL YEAR ENDED JUNE 30, 1981     TIME SERVED     Term of Sentance   Frequency   Mean   Median   Mode   Above Mean     Under 1 year   38   2 mos.   2 mos.   3 mos.   3 mos.   3 mos.     2 years - 2 years, 11 months   399   4 mos.   3 mos.   3 mos.   3 mos.   3 mos.     3 years - 3 years, 11 months   180   1 yr. 7 mos.   1 yr. 7 mos.   1 yr. 7 mos.   2 yrs. 0 mos.   2 yrs. 0 mos.   2 yrs. 0 mos.   3 yrs. 7 mos.   3 yrs. 7 mos.   3 yrs. 7 mos.   3 yrs. 7 mos.   3 yrs. 6 mos.   3 yrs. 7 mos.   3 yrs. 7 mos.   4 yrs. 4 mos.   16/33%     6 years - 9 years, 11 months   45   4 yrs. 11 mos.   4 yrs. 4 mos.   16/33%   9 years - 9 years, 11 months   47   5 yrs. 6 mos.   4 yrs. 4 mos.   16/33%     11 years - 11 years, 11 months   40   7 yrs. 7 mos.   6 yrs. 7 mos.   6 yrs. 7 mos.   6 yrs. 7 mos.   6 yrs. 6 mos.   7 yrs. 6 mos.   17/3%     11 years - 10 years, 11 months   40   7 yrs. 7 mos.   6 yrs. 6 mos.   7 yrs. 10 mos.   17/3%   6 yrs. 6 mos.   7 yrs. 10 mos.   17/3% <t< th=""><th>FELONS MANDATO</th><th></th><th></th><th></th><th></th><th></th><th></th><th></th></t<>	FELONS MANDATO							
Term of Sentance     Frequency     Mean     Median     Mode     Above Mean       Under 1 year     38     2 mos.     2 mos.     2 mos.     3 mos.     3 mos.     3 mos.     76/19%       1 year	· · · · · · · · · · · · · · · · · · ·				RECTIONAL ST			
Tem of Sentence     Frequency     Mean     Median     Mode     No./%       Under 1 year     38     2 mos.     2 mos.     2 mos.     2 mos.     12/32%       1 year     1 year, 11 months     389     4 mos.     3 mos.     12/32%       2 years     2 years, 11 months     282     11 mos.     11 mos.     63/22%       3 years     3 years, 11 months     180     1 yr. 7 mos.     1 yr. 7 mos.     3/21%       4 years     4 years, 11 months     118     2 yrs. 3 mos.     2 yrs. 9 mos.     63/22%       5 years     5 years, 11 months     73     3 yrs. 7 mos.     3 yrs. 7 mos.     2 yrs. 9 mos.     61/42%       6 years     9 years, 11 months     73     4 yrs. 10 mos.     4 yrs. 10 mos.     11/9%       8 years     11 months     7     5 yrs. 6 mos.     6 yrs. 6 mos.     11/9%       9 years     10 years, 11 months     17     5 yrs. 6 mos.     6 yrs. 6 mos.     11/9%       10 years     11 years, 11 months     10     6 yrs. 5 mos.     6 yrs. 6 mos.     7/70%		FISCAL	YEAR ENDED JU	INE 30, 1981				
Tem of Sentence     Frequency     Mean     Median     Mode     No./%       Under 1 year     38     2 mos.     2 mos.     2 mos.     2 mos.     12/32%       1 year     1 year, 11 months     389     4 mos.     3 mos.     12/32%       2 years     2 years, 11 months     282     11 mos.     11 mos.     63/22%       3 years     3 years, 11 months     180     1 yr. 7 mos.     1 yr. 7 mos.     3/21%       4 years     4 years, 11 months     118     2 yrs. 3 mos.     2 yrs. 9 mos.     63/22%       5 years     5 years, 11 months     73     3 yrs. 7 mos.     3 yrs. 7 mos.     2 yrs. 9 mos.     61/42%       6 years     9 years, 11 months     73     4 yrs. 10 mos.     4 yrs. 10 mos.     11/9%       8 years     11 months     7     5 yrs. 6 mos.     6 yrs. 6 mos.     11/9%       9 years     10 years, 11 months     17     5 yrs. 6 mos.     6 yrs. 6 mos.     11/9%       10 years     11 years, 11 months     10     6 yrs. 5 mos.     6 yrs. 6 mos.     7/70%								
Term of Sentance     Frequency     Mean     Median     Mode     Above Mean       Under 1 year     38     2 mos.     2 mos.     2 mos.     3 mos.     3 mos.     76/19%       1 year				TIME SE	RVED			
Under 1 year382 mos.2 mos.2 mos.12/32%1 year1 year, 11 months3994 mos.3 mos.3 mos.12/32%2 years -2 years, 11 months28211 mos.11 mos.11 mos.63/22%3 years -3 years, 11 months1801 yr.7 mos.1 yr.7 mos.2 yrs.3 mos.4 years -4 years, 11 months1182 yrs.3 mos.2 yrs.2 mos.63/36%5 years -5 years, 11 months1182 yrs.3 mos.2 yrs.9 mos.2 yrs.9 mos.7 years -7 years, 11 months733 yrs.7 mos.3 yrs.6 mos.3 yrs.6 mos.2 yrs.9 mos.2 yrs.9 mos.7 years -7 years, 11 months733 yrs.7 mos.3 yrs.6 mos.3 yrs.6 mos.1 /// 3 // 3 // 3 // 3 // 3 // 3 // 3 /								
1 year	Term of Sentence	Frequency	Mean	Median	Mode	Above Mean		
1 year	Under 1 year	38	2 mos.	2 mos.	2 mos.	12/32%	in and the second s	
2 years - 1 years, 11 months   282   11 mos.   11 mos.   11 mos.   63/22%     3 years - 3 years, 11 months   180   1 yr. 7 mos.   1 yr. 7 mos.   1 yr. 7 mos.   38/21%     4 years - 4 years, 11 months   116   2 yrs. 3 mos.   2 yrs. 3 mos.   2 yrs. 9 mos.   63/26%     5 years - 5 years, 11 months   146   2 yrs. 7 mos.   3 yrs. 6 mos.   2 yrs. 9 mos.   61/42%     6 years - 7 years, 11 months   73   3 yrs. 7 mos.   3 yrs. 6 mos.   4 yrs. 10 mos.   2 yrs. 10 mos.     8 years - 8 years, 11 months   37   4 yrs. 3 mos.   4 yrs. 3 mos.   4 yrs. 8 mos.   16/42%     9 years - 10 years, 11 months   15   5 yrs. 6 mos.   5 yrs. 6 mos.   15/33%     10 years - 10 years, 11 months   10   6 yrs. 5 mos.   6 yrs. 7 mos.   6 yrs. 6 mos.     11 years - 13 years, 11 months   8   6 yrs. 11 mos.   7 yrs. 7 mos.   11/49%     11 years - 14 years, 11 months   6   7 yrs. 6 mos.   7 yrs. 10 mos.   7/76%     12 years - 13 years, 11 months   6   10 yrs. 3 mos.   10 yrs. 10 mos.   2/33%     16 years - 16 years, 11 months   10 yrs. 3 mos. </td <td>1</td> <td></td> <td>1</td> <td></td> <td></td> <td></td> <td>2</td> <td></td>	1		1				2	
3 years - 3 years, 11 months   180   1 yr. 7 mos.   1 yr. 7 mos.   1 yr. 7 mos.   38/21%     4 years - 4 years, 11 months   118   2 yrs. 3 mos.   2 yrs. 2 mos.   43/36%     5 years - 6 years, 11 months   146   2 yrs. 10 mos.   2 yrs. 2 mos.   11/2%     6 years - 6 years, 11 months   33   3 yrs. 7 mos.   3 yrs. 6 mos.   2 yrs. 2 mos.   11/2%     7 years - 7 years, 11 months   37   3 yrs. 7 mos.   3 yrs. 6 mos.   3 yrs. 6 mos.   2 yrs. 2 mos.   11/2%     8 years - 9 years, 11 months   37   4 yrs. 3 mos.   4 yrs. 3 mos.   4 yrs. 4 mos.   18/49%     9 years - 9 years, 11 months   17   5 yrs. 6 mos.   5 yrs. 6 mos.   **   8/47%     10 years - 10 years, 11 months   10   6 yrs. 5 mos.   6 yrs. 7 mos.   6 yrs. 3 mos.   11/49%     11 years - 11 years, 11 months   10   6 yrs. 5 mos.   6 yrs. 7 mos.   6 yrs. 7 mos.   6 yrs. 9/7%     12 years - 12 years, 11 months   8   6 yrs. 11 mos.   7 yrs. 10 mos.   7 yrs. 10 mos.   7/7%     13 years - 14 years, 11 months   6   10 yrs. 3 mos.   10 yrs. 11 mos.   -/-   -/-<			1			, , ,	1999 - S. 1997 -	
4 years – 4 years, 11 months   118   2 yrs. 3 mos.   2 yrs. 3 mos.   2 yrs. 2 mos.   43/36%     5 years – 5 years, 11 months   73   3 yrs. 7 mos.   3 yrs. 6 mos.   1/29%     7 years – 7 years, 11 months   37   4 yrs. 3 mos.   4 yrs. 3 mos.   4 yrs. 4 mos.   18/49%     8 years – 8 years, 11 months   17   5 yrs. 6 mos.   5 yrs. 6 mos.   ***   8/47%     10 years – 10 years, 11 months   23   6 yrs.   6 yrs.   6 yrs. 7 mos.   6 yrs. 7 mos.   6 yrs. 7 mos.   6 yrs. 7 mos.   6 yrs. 11/49%     11 years – 11 years, 11 months   2   6 yrs. 5 mos.   7 yrs. 10 mos.   5/83%     14 years – 14 years, 11 months   6   7 yrs. 10 mos.   7 yrs. 10 mos.   7 yrs. 10 mos.   5/83%     14 years – 14 years, 11 months   6   10 yrs.   9 yrs. 11 mos.			3	<b>1</b>		1 r	P 	
5 years - 5 years, 11 months   146   2 yrs. 10 mos.   2 yrs. 0 mos.   2 yrs. 9 mos.   61/42%     6 years - 7 years, 11 months   37   4 yrs. 3 mos.   3 yrs. 6 mos.   3 yrs. 5 mos.   21/29%     7 years - 7 years, 11 months   37   4 yrs. 3 mos.   4 yrs. 4 mos.   18/49%     8 years - 8 years, 11 months   45   4 yrs. 11 mos.   4 yrs. 6 mos.   4 yrs. 4 mos.   15/33%     9 years - 9 years, 11 months   17   5 yrs. 6 mos.   6 yrs. 6 mos.   6 yrs.   6 yrs.   6 yrs.   8 yrs. 11/49%     10 years - 10 years, 11 months   23   6 yrs.   6 yrs.   6 yrs. 6 mos.   7/70%     12 years - 12 years, 11 months   8   6 yrs. 11 mos.   7 yrs. 7 mos.   7 yrs. 10 mos.   11/49%     14 years - 14 years, 11 months   6   7 yrs. 10 mos.   12 yrs.   13 years - 16 years, 11 months   10 yrs. 3 mos.   10 yrs. 4 mos.  <		1	1 -	-				
6 years - 6 years, 11 months   73   3 yrs. 7 mos.   3 yrs. 6 mos.   3 yrs. 5 mos.   21/29%     7 years - 7 years, 11 months   37   4 yrs. 3 mos.   4 yrs. 3 mos.   4 yrs. 4 mos.   18/49%     8 years - 8 years, 11 months   37   5 yrs. 6 mos.   5 yrs. 8 mos.   4 yrs. 3 mos.   4 yrs. 4 mos.   18/49%     9 years - 9 years, 11 months   17   5 yrs. 6 mos.   5 yrs. 6 mos.   5 yrs. 8 mos.   11/49%     10 years - 10 years, 11 months   13   6 yrs.   6 yrs.   6 yrs. 3 mos.   11/49%     11 years - 11 years, 11 months   10   6 yrs. 5 mos.   6 yrs. 7 mos.   6 yrs. 6 mos.   7 yrs. 10 mos.   7 yrs. 10 mos.   11/49%     13 years - 13 years, 11 months   6   7 yrs. 6 mos.   7 yrs. 10 mos.   7 yrs. 10 mos.   7 yrs. 10 mos.   5/83%     14 years - 14 years, 11 months   6   10 yrs.   9 yrs. 11 mos.    -/     15 years - 16 years, 11 months   2   10 yrs. 3 mos.   10 yrs. 4 mos.    -/     18 years - 18 years, 11 months   2   12 yrs. 10 mos.   12 yrs. 8 mos.    -/     19 years - 21 years, 11 months <td></td> <td></td> <td></td> <td></td> <td></td> <td></td> <td></td> <td></td>								
7 years - 7 years, 11 months   37   4 yrs. 3 mos.   4 yrs. 3 mos.   4 yrs. 4 mos.   18/49%     8 years - 8 years, 11 months   45   4 yrs. 11 mos.   4 yrs. 10 mos.   4 yrs. 8 mos.   15/33%     9 years - 9 years, 11 months   17   5 yrs. 6 mos.   5 yrs. 6 mos.   **   8/47%     10 years - 10 years, 11 months   23   6 yrs.   6 yrs.   6 yrs.   6 yrs.   7 ws.   7 ws.   11/49%     11 years - 11 years, 11 months   10   6 yrs. 5 mos.   6 yrs.   7 yrs. 7 mos.    6 /75%     13 years - 13 years, 11 months   8   6 yrs. 11 mos.   7 yrs. 7 mos.     6 /75%     13 years - 15 years, 11 months   2   5 yrs. 11 mos.     -/   2/33%     16 years - 16 years, 11 months   2   12 yrs. 3 mos.   10 yrs. 4 mos.    -/     18 years - 19 years, 11 months   2   12 yrs. 1 mos.     -/     18 years - 19 years, 11 months   2   12 yrs. 1 mos.     -/     19 years - 19 years, 11 months   12 yrs. 10 mos.   12 yrs. 8 mos. </td <td></td> <td></td> <td></td> <td></td> <td></td> <td></td> <td></td> <td></td>								
8 years -8 years, 11 months464 yrs. 11 mos.4 yrs. 10 mos.4 yrs. 8 mos.15/33%9 years, -9 years, 11 months175 yrs. 6 mos.6 yrs. 6 mos.** $8/47\%$ 10 years -10 years, 11 months236 yrs. 5 mos.6 yrs. 7 mos.6 yrs. 3 mos.11/49%11 years, 11 months106 yrs. 5 mos.6 yrs. 7 mos.6 yrs. 7 mos.7/70%12 years -12 years, 11 months86 yrs. 11 mos.7 yrs. 7 mos6/75%13 years, 13 wears, 11 months67 yrs. 6 mos.7 yrs. 10 mos.7 yrs. 10 mos.5/83%14 years -14 years, 11 months25 yrs. 11 mos/15 years, 11 months210 yrs.9 yrs. 11 mos/15 years, 11 months210 yrs. 3 mos.10 yrs. 4 mos2/50%17 years -11 worths212 yrs. 10 mos.12 yrs. 8 mos/18 years -19 years, 11 months212 yrs. 10 mos.12 yrs. 8 mos/19 years -19 years, 11 months312 yrs. 10 mos.12 yrs. 8 mos/20 years -20 years, 11 months312 yrs. 10 mos.12 yrs. 8 mos/23 years -21 years, 11 months//24 years -24 years, 11 months/24 years -24 years, 11 months								
9 years - 9 years, 11 months   17   5 yrs. 6 mos.   6 yrs.   6 yrs. <td></td> <td></td> <td>1 .</td> <td></td> <td></td> <td></td> <td></td> <td></td>			1 .					
10 years - 10 years, 11 months   23   6 yrs.   6 yrs.   6 yrs.   6 yrs.   11/49%     11 years - 11 years, 11 months   10   6 yrs.   5 mos.   6 yrs.   7 mos.   7 yrs.   6 yrs.   6 mos.   7/70%     12 years - 12 years, 11 months   8   6 yrs.   6 mos.   7 yrs.   7 mos.			5 yrs. 6 mos.					
11 years - 11 years, 11 months   10   6 yrs. 5 mos.   6 yrs. 7 mos.			1 -		6 yrs. 3 mos.			
12 years - 12 years, 11 months   8   6 yrs. 11 mos.   7 yrs. 7 mos.    6/75%     13 years - 13 years, 11 months   6   7 yrs. 6 mos.   7 yrs. 10 mos.   5/83%     14 years - 14 years, 11 months   2   5 yrs. 11 mos.    /-     15 years, - 15 years, 11 months   6   10 yrs.   9 yrs. 11 mos.    2/33%     16 years - 16 years, 11 months   4   10 yrs.   3 mos.   10 yrs. 4 mos.    2/50%     17 years - 17 years, 11 months   2   12 yrs. 1 mo.     2/50%     17 years - 18 years, 11 months   2   12 yrs. 1 mo.     -/     18 years - 18 years, 11 months   -     -/   -/     19 years - 20 years, 11 months   -     -/   -/     20 years - 21 years, 11 months   -     -/   -/     21 years - 21 years, 11 months   -			6 yrs. 5 mos.			7/70%		
14 years - 14 years, 11 months   2   5 yrs. 11 mos.    /-     15 years - 15 years, 11 months   6   10 yrs.   9 yrs. 11 mos.    2/33%     16 years - 16 years, 11 months   4   10 yrs.   3 mos.   10 yrs.    2/50%     17 years - 17 years, 11 months   2   12 yrs.   1 mos.    2/50%     17 years - 18 years, 11 months   2   12 yrs.   1 mos.    -/-     18 years - 18 years, 11 months   -     -/-   -/-     19 years - 19 years, 11 months   -     -/-   -/-     20 years - 20 years, 11 months   -     -/-   -/-     20 years - 21 years, 11 months   -     -/-   -/-     22 years - 22 years, 11 months   -     -/-   -/-     23 years - 23 years, 11 months   -     -/-   -/-     24 years - 24 years, 11 months   -     -/-   -/-     25 years - 25 years, 11 months   - <t< td=""><td>12 years - 12 years, 11 month</td><td>8</td><td>6 yrs. 11 mos.</td><td>7 yrs. 7 mos.</td><td></td><td>6/75%</td><td></td><td></td></t<>	12 years - 12 years, 11 month	8	6 yrs. 11 mos.	7 yrs. 7 mos.		6/75%		
15 years - 15 years, 11 months   6   10 yrs.   9 yrs. 11 mos.    2/33%     16 years - 16 years, 11 months   4   10 yrs.   3 mos.   10 yrs.   4 mos.    2/50%     17 years - 17 years, 11 months   2   12 yrs.   1 mo.     2/50%     18 years - 18 years, 11 months   -      -/     19 years - 19 years, 11 months   -	13 years – 13 years, 11 month		7 yrs. 6 mos.	7 yrs. 10 mos.	7 yrs. 10 mos.	5/83%		
16 years - 16 years, 11 months   4   10 yrs. 3 mos.   10 yrs. 4 mos.    2/50%     17 years - 17 years, 11 months   2   12 yrs. 1 mo.     -/     18 years - 18 years, 11 months   -      -/     19 years - 19 years, 11 months   -     -/     20 years - 20 years, 11 months   3   12 yrs. 10 mos.   12 yrs. 8 mos.    -/     20 years - 20 years, 11 months   3   12 yrs. 10 mos.   12 yrs. 8 mos.    -/     20 years - 21 years, 11 months   -      -/     22 years - 22 years, 11 months   -	14 years – 14 years, 11 month	2	5 yrs. 11 mos.			_/_		
17 years – 17 years, 11 months   2   12 yrs. 1 mo.    /     18 years – 18 years, 11 months      /     19 years – 19 years, 11 months          20 years – 20 years, 11 months   3   12 yrs. 10 mos.   12 yrs. 8 mos.			1 .	9 yrs. 11 mos.		2/33%		
18 years - 18 years, 11 months   -   -   -   -   -/-     19 years - 19 years, 11 months   -   -   -   -   -/-     20 years - 20 years, 11 months   3   12 yrs. 10 mos.   12 yrs. 8 mos.   -   -/-     20 years - 21 years, 11 months   -   -   -   -   -/-   -/-     22 years - 22 years, 11 months   -   -   -   -   -/-   -/-     23 years - 23 years, 11 months   -   -   -   -   -/-   -/-     24 years - 24 years, 11 months   -   -   -   -   -/-   -/-     24 years - 24 years, 11 months   -   -   -   -   -/-   -/-     25 years - 25 years, 11 months   -   -   -   -   -/-   -/-     26 years and over   1   26 yrs. 2 mos.   -   -   -/-   -/-		1	1	10 yrs. 4 mos.				
19 years, 11 months   -   -   -   -   -/-     20 years, 20 years, 11 months   3   12 yrs. 10 mos.   12 yrs. 8 mos.   -   -   1/33%     21 years, 21 years, 11 months   -   -   -   -   -   -/-     22 years, 22 years, 11 months   -   -   -   -   -/-   -/-     23 years, 23 years, 11 months   -   -   -   -   -/-   -/-     24 years, 24 years, 11 months   -   -   -   -   -/-   -/-     24 years, 24 years, 11 months   -   -   -   -   -/-   -/-     25 years, 25 years, 11 months   -   -   -   -   -/-   -/-     26 years and over   1   26 yrs. 2 mos.   -   -   -/-   -/-			12 yrs. 1 mo.		<del>6</del>		ан 1971 — Ан 1	
20 years – 20 years, 11 months   3   12 yrs. 10 mos.   12 yrs. 8 mos.    1/33%     21 years – 21 years, 11 months      /     22 years – 22 years, 11 months     /     23 years – 23 years, 11 months     /     24 years – 24 years, 11 months								
21 years - 21 years, 11 months   -   -   -   -/-     22 years - 22 years, 11 months   -   -   -   -/-     23 years - 23 years, 11 months   -   -   -   -/-     24 years - 24 years, 11 months   -   -   -   -/-     24 years - 24 years, 11 months   -   -   -   -/-     25 years - 25 years, 11 months   -   -   -   -/-     26 years and over   1   26 yrs. 2 mos.   -   -   -/-								
22 years – 22 years, 11 months   –   –   –   –   –/–     23 years – 23 years, 11 months   –   –   –   –   –/–     24 years – 24 years, 11 months   –   –   –   –   –/–     24 years – 24 years, 11 months   –   –   –   –   –/–     25 years – 25 years, 11 months   –   –   –   –   –/–     26 years and over   1   26 yrs. 2 mos.   –   –   –/–			12 yrs. 10 mos.	12 yrs. 8 mos.		1/33%	- 100	
23 years - 23 years, 11 months   -   -   -   -   -/-     24 years - 24 years, 11 months   -   -   -   -   -/-     25 years - 25 years, 11 months   -   -   -   -   -/-     26 years and over   1   26 yrs. 2 mos.   -   -   -/-   -/-						T i i		
24 years – 24 years, 11 months   –   –   –   –   –   –/–     25 years – 25 years, 11 months   –   –   –   –   –   –/–     26 years and over   1   26 yrs.   2 mos.   –   –   –/–								
25 years - 25 years, 11 months   -   -   -   -   -/-     26 years and over   1   26 yrs. 2 mos.   -   -   -/-						1 . 1		
26 years and over 1 26 yrs. 2 mos								
						1 . 1		
*Time Served rounded back to the nearest whole month. **Has more than one mode.	26 years and over	1	26 yrs. 2 mos.	Nama Natar Kanas Kanas		_/_		
	*Time Served rounded back to	the nearest who	e month.		**Has more th	an one mode.		
				1				

1

FELONS DISCHARGED A	ND PAROLE	TABLE IX ENTENCE VERSUS D** FROM THE V YEAR ENDED JU	IRGINIA STATE C	ORRECTIONAL	SYSTEM		•
			TIME SE	RVED			
Term of Sentence	Frequency	Mean	Median	Mode	No./% Above Mean	an a su meneral de en	
nder 1 year	68	2 mos.	2 mos.	2 mos.	17/25%	- -	
year — 1 year, 11 months	505	4 mos.	3 mos.	3 mos.	165/33%	12, 19 19 - 19 19	
years - 2 years, 11 months	468	11 mos.	11 mos.	11 mos.	119/25%		
years – 3 years, 11 months	349	1 yr: 4 mos.	1 yr. 6 mos.	1 yr. 6 mos.	229/66%		
/ears - 4 years, 11 months	407	1 yr. 9 mos.	1 yr. 9 mos.	***	205/50%		
/ears - 5 years, 11 months	477	2 yrs. 2 mos.	2 yrs. 1 mo.	1 yr. 1 mo.	199/42%		
rears – 6 years, 11 months	252	2 yrs. 8 mos.	2 yrs. 6 mos.	3 yrs. 5 mos.	114/45%		
ears – 7 years, 11 months	125	3 yrs. 5 mos.	3 yrs. 5 mos.	***	62/50%		
ears – 8 years, 11 months	224	3 yrs. 5 mos.	3 yrs. 4 mos.	1 yr. 9 mos.	103/46%		
ears - 9 years, 11 months	94	4 yrs.	4 yrs. 2 mos.	4 yrs. 2 mos.	52/55%		
ears 10 years, 11 months	221	3 yrs. 11 mos.	3 yrs. 8 mos.	3 yrs. 1 mo.	98/44%		
ears – 11 years, 11 months	77	4 yrs. 10 mos.	4 yrs. 7 mos.	4 yrs. 6 mos.	35/45%	4	
ears – 12 years, 11 months	92	4 yrs. 10 mos.	4 yrs. 9 mos.	***	42/46%	19 - 19 - 19 - 19 - 19 - 19 - 19 - 19 -	
ears – 13 years, 11 months	49	5 yrs. 2 mos.	4 yrs. 7 mos.	***	21/43%		
ears – 14 years, 11 months	39	5 yrs. 6 mos.	5 yrs. 4 mos.	7 yrs. 3 mos.	17/44%		
ears – 15 years, 11 months	88	5 yrs. 9 mos.	5 yrs. 7 mos.	4 yrs. 2 mos.	36/41%		
ears – 16 years, 11 months	58	6 yrs.	5 yrs. 10 mos.	5 yrs. 11 mos.	24/41%	· · · · ·	
ears – 17 years, 11 months	27	6 yrs. 4 mos.	5 yrs. 10 mos.	***	12/44%		
ears – 18 years, 11 months	22	5 yrs. 5 mos.	5 yrs.	***	9/41%	2004 - The second s	
ears - 19 years, 11 months	24	7 yrs. 2 mos.	7 yrs. 3 mos.	* * *	13/50%		
ears - 20 years, 11 months	106	6 yrs. 4 mos.	5 yrs. 10 mos.	***	44/42%		
ears – 21 years, 11 months	22	7 yrs. 2 mos.	6 yrs. 10 mos.	***	9/41%		
ears – 22 years, 11 months	9	7 yrs. 1 mo.	5 yrs. 6 mos.		2/22%	1 1 1 1 1 1 1 1 1 1 1 1 1 1 1 1 1 1 1	
ears – 23 years, 11 months	10	7 yrs. 4 mos.	6 yrs. 5 mos.		5/50%		
ears – 24 years, 11 months	10	8 yrs. 2 mos.	6 yrs. 8 mos.	9 yrs.	5/50%		
ears - 25 years, 11 months	24	7 yrs. 9 mos.	7 yrs. 7 mos.	8 yrs. 1 mo.	11/46%		
ears and over	87	11 yrs. 6 mos.	10 yrs. 7 mos.	***	33/38%	The second	
	13	18 yrs. 8 mos.	16 yrs. 5 mos.		5/38%	e angele a de	

FELONS DISCHARGED A	ND PAROLE	TABLE IX ENTENCE VERSUS D** FROM THE V YEAR ENDED JU	IRGINIA STATE C NE 30, 1981		SYSTEM		
	_		TIME SE	· · · · · · · · · · · · · · · · · · ·	No./%		
Term of Sentence	Frequency	Mean	Median	Mode	Above Mean	truck to be the	
Under 1 year	68	2 mos.	2 mos.	2 mos.	17/25%		
1 year 1 year, 11 months	505	4 mos.	3 mos.	3 mos.	165/33%	the second s	
2 years – 2 years, 11 months	468	11 mos.	11 mos.	11 mos.	119/25%		
3 years – 3 years, 11 months	349	1 yr: 4 mos.	1 yr. 6 mos.	1 yr. 6 mos.	229/66%		
4 years – 4 years, 11 months	407	1 yr. 9 mos.	1 yr. 9 mos.	***	205/50%		
5 years – 5 years, 11 months	477	2 yrs. 2 mos.	2 yrs. 1 mo.	1 yr. 1 mo.	199/42%		
6 years – 6 years, 11 months	252	2 yrs. 8 mos.	2 yrs. 6 mos.	3 yrs. 5 mos.	114/45%		
7 years – 7 years, 11 months	125	3 yrs. 5 mos.	3 yrs. 5 mos.	***	62/50%		
8 years - 8 years, 11 months	224	3 yrs. 5 mos.	3 yrs. 4 mos.	1 yr. 9 mos.	103/46%		
9 years - 9 years, 11 months	94	4 yrs.	4 yrs. 2 mos.	4 yrs. 2 mos.	52/55%	8 1	
0 years - 10 years, 11 months	221	3 yrs. 11 mos.	3 yrs. 8 mos.	3 yrs. 1 mo.	98/44%		
1 years – 11 years, 11 months	77	4 yrs. 10 mos.	4 yrs. 7 mos.	4 yrs. 6 mos.	35/45%	14 2	
2 years – 12 years, 11 months	92	4 yrs. 10 mos.	4 yrs. 9 mos.	***	42/46%		
3 years – 13 years, 11 months	49	5 yrs. 2 mos.	4 yrs. 7 mos.	***	21/43%		
4 years - 14 years, 11 months	39	5 yrs. 6 mos.	5 yrs. 4 mos.	7 yrs. 3 mos.	17/44%		
5 years – 15 years, 11 months	88	5 yrs. 9 mos.	5 yrs. 7 mos.	4 yrs. 2 mos.	36/41%	and solutions	
6 years – 16 years, 11 months	58	6 yrs.	5 yrs. 10 mos.	5 yrs. 11 mos.	24/41%	27 19 19	
7 years – 17 years, 11 months	27	6 yrs. 4 mos.	5 yrs. 10 mos.	***	12/44%		
8 years – 18 years, 11 months	22	5 yrs. 5 mos.	5 yrs.	***	9/41%		
9 years - 19 years, 11 months	24	7 yrs. 2 mos.	7 yrs. 3 mos.	* * *	13/50%	a - La Arra Arra Arra Arra Arra Arra Arra A	
20 years – 20 years, 11 months	106	6 yrs. 4 mos.	5 yrs. 10 mos.	***	44/42%		
21 years – 21 years, 11 months	22	7 yrs. 2 mos.	6 yrs. 10 mos.	***	9/41%		
2 years – 22 years, 11 months	9	7 yrs. 1 mo.	5 yrs. 6 mos.		2/22%		
3 years – 23 years, 11 months	10	7 yrs. 4 mos.	6 yrs. 5 mos.		5/50%		
24 years – 24 years, 11 months	10	8 yrs. 2 mos.	6 yrs. 8 mos.	9 yrs.	5/50%		
5 years – 25 years, 11 months	24	7 yrs. 9 mos.	7 yrs. 7 mos.	8 yrs. 1 mo.	11/46%	a transferration	
8 years and over	87	11 yrs. 6 mos.	10 yrs. 7 mos.	***	33/38%	and the second	
Life	13	18 yrs. 8 mos.	16 yrs. 5 mos.		5/38%		

a state and a second

-11-


### 1.3 E

# TABLE X FELONS DISCHARGED FROM THE VIRGINIA STATE CORRECTIONAL SYSTEM BY OFFENSE ACCORDING TO TIME SERVED FISCAL YEAR ENDED JUNE 30, 1981

				Т	IME	SER	VED			
OFFENSES	Under 1 Year	1 Year	2 Years	3 Years	4 Years	5 Years	6 - 10 Years	11 - 15 Years	16 - 20 Years	Over 2 Year
Offenses Against Persons	9	19	4	4	5	2	4	_		
Offenses Against Property	22	69	30	13	- 7	5	9	-		
Offenses Against Decency, Morality, Peace, & Good Order		2	1	1		_ ·	_	_	_	_
Offenses Against Public Justice and Administration	3	1	_	_	·	·				-
Violation of Traffic and Vehicle Laws	5	12	1				·	_		
Offenses Against Public Policy, Economy, and Health	3	11	1			1			<u> </u>	· · ·
TOTAL	42	114	37	18	12	8	13	_	_	

--12---

.

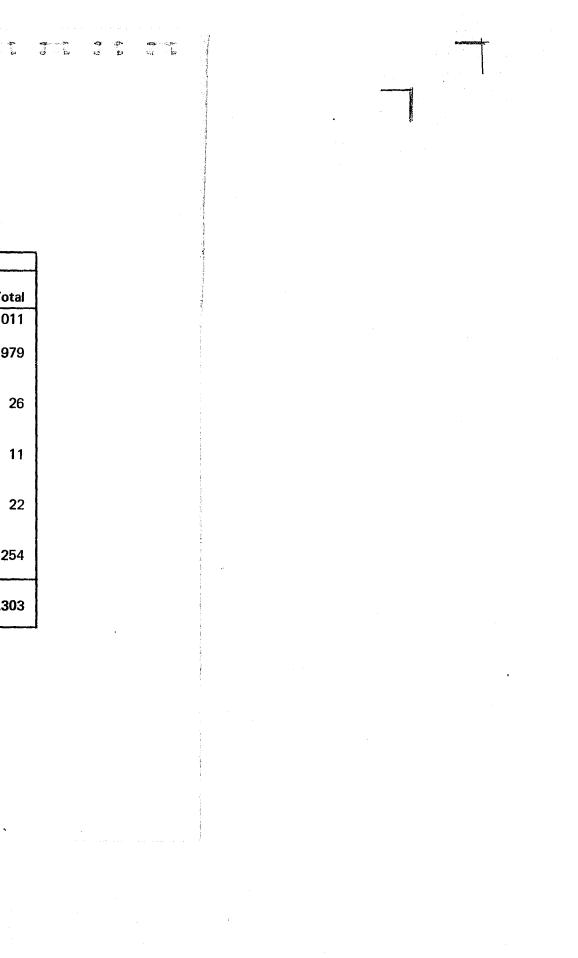


# TABLE XI FELONS DISCRETIONARILY PAROLED FROM THE VIRGINIA STATE CORRECTIONAL SYSTEM BY OFFENSE ACCORDING TO TIME SERVED FISCAL YEAR ENDED JUNE 30, 1981

	1			T	IME	SER	VED	· · · · · · · · · · · · · · · · · · ·			<u> </u>
	Under 1	1	2	3	4	5	6 - 10	11 - 15	16 - 20	Over 20	1
OFFENSES	Year	Year	Years	Years	Years	Years	Years	Years	Years	Years	Tot
Offenses Against Persons	9	137	162	131	127	133	253	32	20	7	1,01
Offenses Against Property	14	270	309	148	90	62	77	8	1	_	97
Offenses Against Decency, Morality, Peace, & Good Order	3	9	1	2	3	1	5	2		-	
Offenses Against Public Justice and Administration		5	4	1		1	_		_	-	1
Violation of Traffic and Vehicle Laws	_	17	1	2	2	_					
Offenses Against Public Policy, Economy, and Health	3	78	81	31	27	10	24		_	-	25
TOTAL	29	516	558	315	249	207	359	42	21	7	2,30

--13---

7



# TABLE XII FELONS MANDATORILY PAROLED FROM THE VIRGINIA STATE CORRECTIONAL SYSTEM BY OFFENSE ACCORDING TO TIME SERVED FISCAL YEAR ENDED JUNE 30, 1981

				Т	IME	SER	VED				Γ
	Under 1	1	2	3	4	5	6 - 10	11 - 15	16 - 20	Over 20	
OFFENSES	Year	Year	Years	Years	Years	Years	Years	Years	Years	Years	1
Offenses Against Persons	38	40	57	59	25	31	35	7	-	1	T
Offenses Against Property	149	248	168	98	44	29	27	-		_	
Offenses Against Decency, Morality, Peace, & Good Order	8	5	5	7	_	1	3	-		_	
Offenses Against Public Justice and Administration	3	2	2	_	_	-	_	-	-		
Violation of Traffic and Vehicle Laws	149	1. j.	5	_	1	1					
Offenses Against Public Policy, Economy, and Health	40	26	24	18	5	1	6	_	_	_	
TOTAL	387	353	261	182	75	63	71	7	_	1	ħ

-14-

.

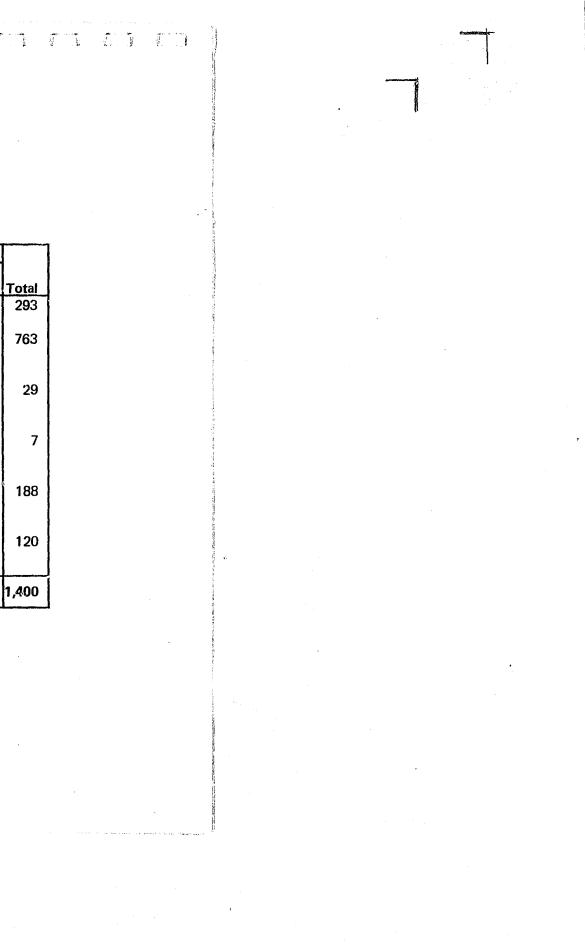


TABLE XIII SUMMARY OF OUTGOING PRISONERS FISCAL YEAR ENDED JUNE 30, 1981

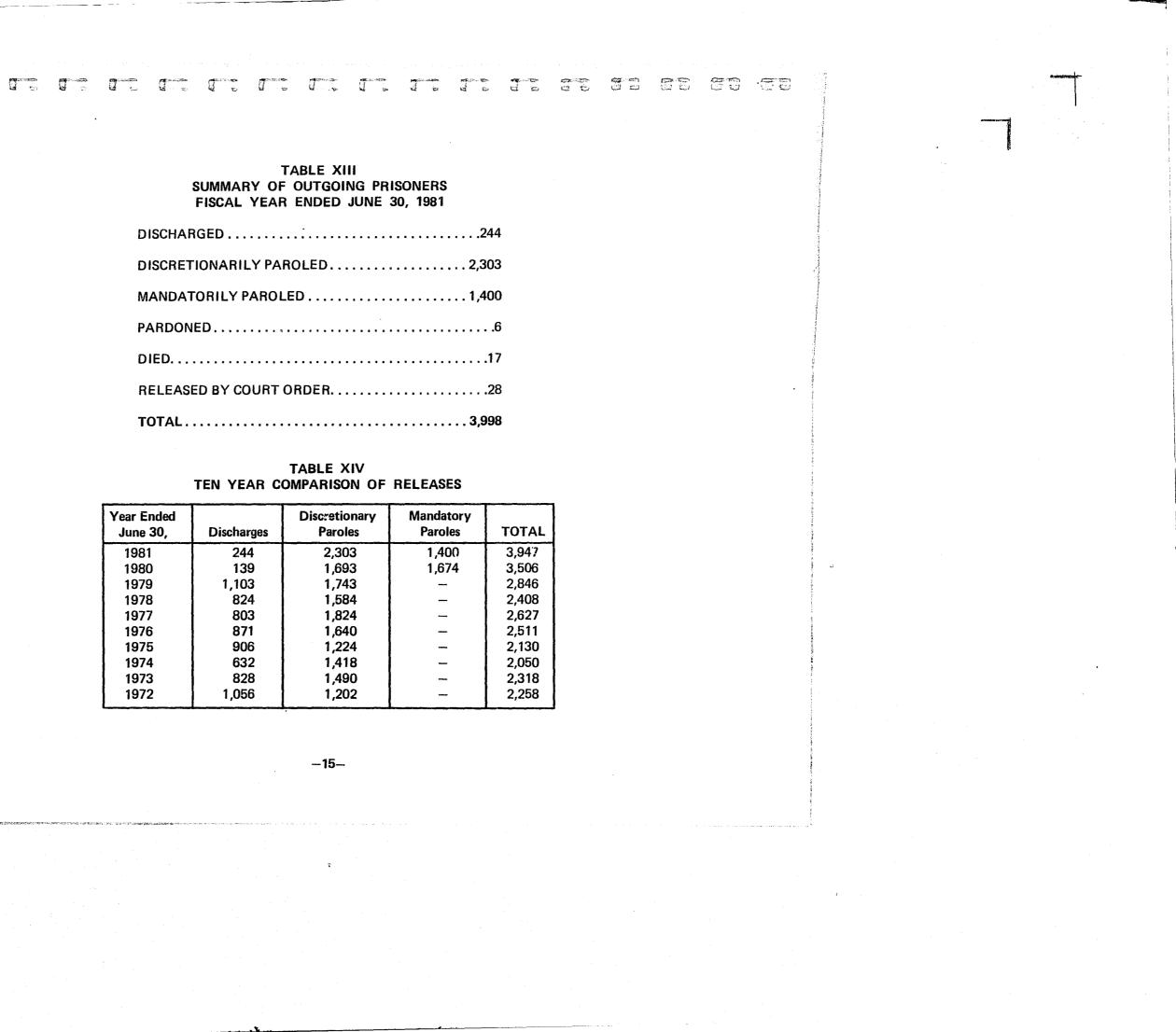
1111111


DISCHARGED
DISCRETIONARILY PAROLED
MANDATORILY PAROLED
PARDONED
DIED17
RELEASED BY COURT ORDER
TOTAL

# TABLE XIV TEN YEAR COMPARISON OF RELEASES

Year Ended June 30,	Discharges	Discretionary Paroles	Mandatory Paroles	TOTAL
1981	244	2,303	1,400	3,947
1980	139	1,693	1,674	3,506
1979	1,103	1,743		2,846
1978	824	1,584	_	2,408
1977	803	1,824		2,627
1976	871	1,640	-	2,511
1975	906	1,224		2,130
1974	632	1,418	_	2,050
1973	828	1,490		2,318
1972	1,056	1,202		2,258

-15-





# END