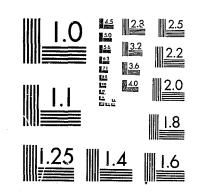
1/25/83

National Criminal Justice Reference Service

ncjrs

This microfiche was produced from documents received for inclusion in the NCJRS data base. Since NCJRS cannot exercise control over the physical condition of the documents submitted, the individual frame quality will vary. The resolution chart on this frame may be used to evaluate the document quality.



MICROCOPY RESOLUTION TEST CHART NATIONAL BUREAU OF STANDARDS-1963-A

Microfilming procedures used to create this fiche comply with the standards set forth in 41CFR 101-11.504.

Points of view or opinions stated in this document are those of the author(s) and do not represent the official position or policies of the U.S. Department of Justice.

National Institute of Justice United States Department of Justice Washington, D.C. 20531

FRANK J. ROGERS COMMISSIONER

U.S. Department of Justice National Institute of Justice

This document has been reproduced exactly as received from the person or organization originating it. Points of view or opinions stated n this document are those of the authors and do not necessarily represent the official position or policies of the National Institute of Justice.

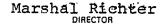
Permission to reproduce this copyrighted-material has been ^{granted by} New York State Division of Criminal Justice Services

to the National Criminal Justice Reference Service (NCJRS)

Further reproduction outside of the NCJRS system requires permission of the copyright owner.



STATE OF NEW YORK EXECUTIVE DEPARTMENT DIVISION OF CRIMINAL JUSTICE SERVICES MAJOR VIOLENT OFFENSE TRIAL PROGRAM 80 CENTRE STREET. 4th FLOOR NEW YORK, NEW YORK 10013 (212) 587-4453



Juvenile Offenders

in

New York State

September 1, 1978-December 31, 1981

Prepared by: Margaret Kilfoyle Debra Lesser

NCJRS

JUVENILE OFFENDERS

JUL 12 1982

On September 1, 1978, 13, 14, and 15 year olds who commitsitions certain violent felonies became subjected to prosecution in the second second adult criminal court system in New York State. These juveniles are classified as "juvenile offenders".

Although juvenile offenders are prosecuted in the adult criminal court system, there are a number of features which mark their prosecution as being unique from the adult proceedings. The most notable of these features is the availability of removal to Family Court, where juveniles are not subject to criminal responsibility. Removal can occur at any point in the criminal prosecution process, from arraignment until sentencing. Another unique feature is the mandatory sentencing structure defined for those juveniles found guilty of offenses for which they are criminally responsible. These sentences range from a minimum of one to three years for a C felony conviction to a maximum of nine years to life for Murder. Amendments have altered this sentencing structure somewhat, allowing these juveniles to receive youthful offender treatment under certain circumstances. Those juveniles who receive youthful offender treatment can be sentenced to either five years probation or to prison time for less than four years.

New York City

During the 40 month period, September 1, 1978 to December 31, 1981, in which the "juvenile offender" legislation has been in effect, there have been 4,572 juveniles arrested in New York City for crimes subject to prosecution in the adult system. This figure represents 86 percent of the J.O. arrests statewide. Kings County has accounted for most of the City arrests, 40%; New York County, 23%; the Bronx, 19%; Queens, 16% and Richmond, 2%. These

7

28%.

As of December 31, 1981, 4,540 juvenile offender cases have been confirmed as having reached Criminal Court.* Of the 4,540 confirmed arrests, 3,864 have been arraigned as juvenile offenders. The District Attorneys declined to prosecute 676 cases in Criminal Court because the facts in these cases did not meet the standards required for juvenile offender complaints to be drawn. This, of course, did not preclude proceedings on these cases in the Family Court.

moved to the Family Court either at the Criminal Court level or by the Grand Jury. An additional 612 (16%) have been dismissed at the Criminal Court or Grand Jury level, and 86 (2%) are still pending in the lower court. Indictments were filed in 1,488 (39%) of the cases arraigned as juvenile offenders since the inception of the law. Data for calendar year 1981 indicates that 38% of the 1,403 arrests reported during this time period have resulted in indictments so far. This figure represents 43% of the arraigned cases, an increase from the 37% indictment to arraignment rate reported

* DCJS has received arrest information for 32 cases (1%) which have not been located in court records as of yet. When located, these are most often found to be cases which do not result in arraignment on juvenile offender charges.

percentages have remained relatively constant over the more than three years since the inception of the legislation.

During calendar year 1981, arrests averaged 117 per month. Robbery arrests continued to dominate the figures, with Robbery 1° accounting for 51% of these arrests and Robbery 2° for an additional

Of the 3,864 juveniles arraigned 1,678 (43%) have been re-

for the period ending December, 1980.

The higher indictment rate on arrests in Queens County which was mentioned in previous reports is leveling off for 1981; although not so much as to affect the cumulative figures, where the Queens indictment rate remains relatively high.

Of the 1,488 indictments handed up, 1,167 had reached disposition by the end of the report period. Citywide, there were 830 convictions to juvenile offender charges, resulting in a 71% J.O. conviction rate. In addition, 134 (12%) juveniles were removed to Family Court after being found guilty of offenses for which they were not criminally responsible. In all, 83% of the indictments disposed resulted in either a juvenile offender conviction or a juvenile delinquency fact-finding.

Removals by the Superior Court prior to disposition are increasing overall as post-conviction removals with non-JO findings decrease. A majority of the Superior Court removals since the initiation of the legislation took place during 1981. The total removal rate for indicted cases has not changed considerably, but cases are being removed without a "conviction" to any offense.

Six hundred and seventy-nine of the 830 convicted juvenile offenders have been sentenced to date. Two hundred and eighty (41%) of those sentenced have received probationary terms under the youthful offender provisions; and an additional 92 (14%) have been sentenced to imprisonment of less than four years as youthful offenders. Three hundred and seven youths (45%) have been sentenced to imprisonment as juvenile offenders. In total, 399 (59%) juvenile offenders have been sentenced to serve time in Division for Youth secure facilities. Seventeen youths (3%) convicted of Murder 2°

have received sentences with maximum terms of life imprisonment, twelve of whom were sentenced during 1981.

mentioned in previous reports are less pronounced when 1981 figures are included. The percentage of cases sentenced under the youthful offender provisions rose significantly in the Bronx, New York, and Queens, while remaining relatively constant in Kings and Richmond Counties. Since almost half of the sentences imposed under the law were imposed during 1981, a truer picture is now emerging of citiwide sentencing patterns.

Figures from Spofford Juvenile Center reveal that 616 of the juvenile offenders whose cases were active during the last six months of 1981 were held in detention. Of these, twelve (2%) had spent over a year in detention. An additional sixteen (3%) had been in detention for more than nine months. Most of these long term detainees have been sentenced and are awaiting placement in Division for Youth facilities.

The table which follows shows that the majority of detained juvenile offenders spend relatively short periods in detention. Thirty-one percent of the juvenile offenders admitted to Spofford during this time period stayed only one day. An additional 27% were there for fewer than ten days. Many of the short term detentions reflect police actions before arraignment rather than court ordered detentions.

3

The disparities between counties in sentencing which were

Length of Detention - Juvenile Offenders

(cases Active 7/1/81-12/31/81)

Days in detention	1	2–10	11-30	31-90	91–150	151-210	211 - 270	271-360	361-450	450 540	Total
Number of Cases	191	168	60	76	33	41	19	16	10	2	616
% of Total	31	27	10	12	5	7	3	3	2	0	100

Victim data has never been reported in every case, nor even in every county, but the data available does reveal certain patterns. As in the past, the typical victim of the juvenile offender is a peer, aged 13 through 19. Twenty-one percent of the victims were classified as being "especially vulnerable". Nine percent of these were extremely young (12 years of age or younger), 11% were elderly (60 years of age or older), and 1% were classified as especially vulnerable due to some physical or mental handicap.

Suburban and Upstate Counties

New York City continues to account for 86% of the juvenile offender arrests in New York State, the Suburban counties for about 8% (391), and the Upstate counties for 6% (335). Outside New York City, the counties with the most substantial number of arrests during the life of the law are; Suffolk, 166; Westchester, 105: Nassau, 103: Erie, 59; Onondaga, 53; Monroe, 48; and Albany, 46.

Marked differences can be seen in the distribution of arrest charges when New York City is compared with the Upstate and Suburban areas. Robbery arrests account for 78% of the New York City arrests, but only 57% of the Suburban arrests and 51% of arrests Upstate. Property crimes such as burglary and arson are much more prevalent outside of New York City. In the Suburban

5

area, they comprise 23% of the arrests; in the Upstate area 24%; but in New York City only 4%. Rape and sodomy continue to account for a more substantial portion of arrests in the Upstate and Suburban areas than in New York City.

In the counties with the greatest number of arrests, the indictment rate ranges from a low of 22% in Erie to a high of 47% in Onondaga. Other rates are: Suffolk, 32%; Monroe 33%; Westchester, 43%; Nassau, 44%; and Albany, 46%. Overall, arrest to indictment rates have increased. The Suburban rate is now 38% as compared to 30% at the end of 1980, and the Upstate rate rose from 37% to 41% when 1981 indictments were included. In total 246 indictments have reached disposition in the non-New York City counties. In the Suburban counties, 102 (84%) have resulted in convictions; in the Upstate counties, 79 (64%) have resulted in convictions. This compares with a 71% conviction rate in New York City.

During the 24 months from 1/1/80 through 12/31/81, 356 juvenile offenders were sentenced statewide to serve time in Division for Youth secure facilities. Twenty-nine (8%) were from Suburban counties, 36 (10%) from Upstate and 291 (82%) from New York City. A large portion (53%) of the Upstate sentences continue to carry maximum terms of six years or greater. By way of comparison, 31% of the Suburban cases, and 35% of the New York City cases had similar sentences.

	JUVI	NILE (OFFEI	DERS	
ARRESTS	S BY	CRIME	AND	COUNTY	

1/1/81 -	12/31/81
----------	----------

	KINGS	BRONX	NEW YORK	QUEENS	RICHMOND	CITYWIDE
ROBBERY 1°	294 (51)	143 (55)	207 (54)	68 (40)	9 (41)	721 (51)
ROBBERY 2°	147 (26)	57 (22)	118 (31)	67 (39)	7 (32)	396 (28)
ASSAULT 1°	24 (4)	4 (2)	9 (2)	3 (2)	0 (0)	40 (3)
BURGLARY 1°	12 (2)	3 (1)	0 (0)	5 (3)	0 (0)	. 20 (1)
BURGLARY 2°	13 (2)	3 (1)	3 (1)	1 (1)	1 (5)	21 (1)
ARSON	3 (1)	4 (2)	3 (1)	2 (1)	1. (5)	13 (1)
RAPE 1°	24 (4)	20 (8)	14 (4)	8 (5)	1 (5)	67 (5)
SODOMY 1°	7 (1)	7 (3)	2 (1)		3 (14)	24 (2)
KIDNAP.	1 (0)	Q (0)	1 (0)	0 (0)	0.(0)	2 (0)
ATTEMPTED MURDER 2°	25 (4)	6 (2)	14 (4)	.10 (6)	0 (0)	55 (4)
MURDER 2°	18 (3)	11 (4)	8 (2)	. 2 (1)	0 (0)	39 (3)
OTHER*	0 (0)	0 (0)	l (0)	0 (0)	0 (0)	1 (0)
UNKNOWN	3 (1)	0 (0)	1 (0)	0 (0)	. 0 (0)	4 (0)
TOTAL	571 (100) (41)	258 (100) (18)	381 (100) (27)	171 (100) (12)	22 (100) (2)	1,403 (100) (100)

A

.

ARRESTS BY CRIME AND COUNTY

9./	/1/78	- 12/	/31/81	

					1
	KINGS	BRONX	NEW YORK	QUEENS	RICH
ROBBERY 1°	855 (47)	462 (53)	520 (49)	328 (46)	35 (4)
ROBBERY 2°	585 (32)	183 (21)	340 (32)	236 (33).	20 (2
ASSAULT 1°	76 (4)	27 (3)	41 (4)	23. (3)	1 (1)
BURGLARY 1°	26 (1)	.5 (1)	.6 (1)	14 (2.).	1 (1
BURGLARY 2°	33 (2)	6 (1)	11 (1)	.13 (2)	2 (2)
ARSON	26 (1)	17 (2)	9 (1)	14 (2)	4. (5)
RAPE 1°	96 (5)	60 (7)	50 (5)	40 (6)	7 (9)
SODOMY 1°	23 (1)	27 (3)	17 (2)		4 (5)
KIDNAP.	3 (0)	1 (0)	1 (0)	1 (0)	0 (0)
ATTEMPTED MURDER 2°	51 (3)	25 (3)	33 (3)	.25 (.3)	2 (2)
MURDER 2°	46 (3)	41 (5)	25 (2)	8 . (1)	. 3. (4)
OTHER*	1 (0)	2 (0)	1 (0)		. 0 (0)
UNKNOWN	13 (1)	16 (2)	12 (1)	5 . (1)	. 2 (2)
TOTAL	1,834 (100) (40)	872 (<u>1</u> 00) (19)	1;066 (100) (23)	719 (100) (16)	81 (10 (2)

	1						
HMOND	CITY	CITYWIDE					
43)	2,200	(48)					
25)	1,364	(30)					
1)	168	(4)					
1)	· 52	(1)					
2)	65	(1)					
5)	. 70	(2)					
9)	253	(6)					
5)	83	(2)					
0)	. 6	(0)					
2)	136	(3)					
4)	123	(3)					
0)	4	(0)					
2)	48	(1)					
L00)	4,572 (100)	(100)					

ш


ţ,

COURT ACTION BY COUNTY CASES ORIGINATING 1/1/81 - 12/31/81

	KINGS	BRONX	NEW YORK	QUEENS	RICHMOND	cr
Declined to Prosecute	60 (11)	17 (7)	76 (20)	10 (6)	6 (27)	16
Removed to Family Court	227 (40)	79 (31)	66 (17)	41 (24)	2 (9)	41
Dismissed	36 (6)	30 (11)	45 (12)	27 (16)	5 (23)	14
Subtotal	323 (57)	126 (49)	187 (49)	78 (46)	13 (59)	72
		· .		1	I	
Pending in Criminal Court	21 (4)	30 (11)	51 (13)	17 (10)	l (4)	12
Pending in Grand Jury	14 (2)	2 (1)	1 (0)	1 (0)	3 (14)	2
Indicted	209 (37)	100 (39)	142 (37)	73 (43)	5 (23)	52
Subtotal	244 (43)	132 (51)	194 (51)	91 (53)	9 (41)	67
Unconfirmed Arrest Reports	4 (1)	0	0	2 (1)	0	
Total	571(100)	258 (100)	381 (100)	171 (100)	22 (100)	140

Note: Numbers in parentheses are percentages

()




COURT ACTION BY COUNTY

9/1/78 - 12/31/81

	KINGS	BRONX	NEW YORK	QUEENS	RICHMOND	CITYW
Declined to Prosecute	256 (14)	109 (12)	245 (23)	57 (8)	9 (11)	676
Removed to Family Court	819 (45)	376 (43)	267 (25)	191 (27)	25 (31)	1,678
Dismissed	139 (7)	102 (12)	193 (18)	161 (22)	17 (21)	612
Subtotal	1,214 (66)	587 (67)	705 (66)	409 (57)	51 (63)	2,966
Pending in Criminal Court	11 (1)	24 (3)	26 (2)	18 (3)	0	79
Pending in Grand Jury	5 (0)	0	0	0	2 (3)	7
Indicted	599 (33)	260 (30)	312 (29)	290 (40)	27 (33)	1,488
Subtotal	615 (34)	284 (33)	338 (31)	308 (43)	29 (36)	1,574
Unconfirmed Arrest Reports	5 (0)	1 (0)	23 (2)	2 (0)	1 (1)	32
Total	1,834(100)	872 (100)	1,066 (100)	719 (100)	81 (100)	4,572

Note: Numbers in parentheses are percentages



ŢĘ	


 \hat{O}

No.

• •	DIS	JUVENILE OFFENDE SPOSITIONS OF INDI		ang serata da na 2010 ang 1	•
	1	1/1/81-12/31/8	81 I	1	I
	KINGS	BRONX	NEW YORK	QUEENS	RICHMOND
GUILTY BY TRIAL	11 (4)	1 (1)	8 (5)	3 (3)	0 、
GUILITY BY ADMISSION	183 (72)	74 (92)	142 (84)	47 (52)	6 (67)
'IOTAL CONVICTIONS	194 (76)	75 (93)	150 (89)	50 (55)	6 (67)
REMOVED WITH NON-J.O. FINDING	6 (2)	2 (2.5)	6 (4)	9 (10)	0
REMOVED BY SUPERIOR COURT	42 (16)	2 (2.5)	7 (4)	14 (16)	1 (11)
TOTAL REMOVALS	48 (18)	4 (5)	13 (8)	23 (26)	1 (11)
ACQUITTED	2 (1)	1 (1)	1 (0)	11 (12)	0
DISMISSED	12 (5 ^j .	1 (1)	5 (3)	6 (7)	2 (22)
SUBTOTAL	14 (6)	2 (2)	6 (3)	17 (19)	2 (22)
	1	•	· .		
IOTAL DISPOSED INDICIMENTS	256 (100)	81 (100)	169 (100)	.90 (100)	9 (100)
PENDING IN	1.50		5.0		

INDICIMENTS						_
PENDING IN SUPERIOR COURT	159		56		2	
TOTAL INDICIMENTS	415	141	225	134	11	


NOIE: Numbers in parentheses are percentages.



. ,	DTO	JUVENILE OFFEND			
	DIS	POSITIONS OF IND. 9/1/78 - 12/31			•
	1	9/1/78 - 12/31/	10/01		
	KINGS	BRONX	NEW YORK	QUEENS	RIC
GUILTY BY TRIAL	18 (4)	7 (4)	13 (5)	10 (4)	2
GUILITY BY ADMISSION	312 (71)	161 (80)	192 (75)	100 (41)	15
TOTAL CONVICTIONS	330 (75)	168 (84)	205 (80)	110 (45)	17
	I	I	1	1	ļ
REMOVED WITH NON-J.O. FINDING	22 (5)	18 (9)	18 (7)	74 (30)	2
REMOVED BY SUPERIOR COURT	58 (13)	3 (1)	15 (6) · · ·		
TOTAL REMOVALS	80 (18)	21 (10)	33 (13)	106 (43)	4
	1	1	1	1	
ACQUITTED	5 (1)	7 (4)	3 (1)	15 (6)	· 0
		4 (2)	15 (6)	. 15 (6)	4
DISMISSED	25 (6)	4 (2)			

TOTAL DISPOSED INDICIMENTS	440 (100)	200 (100)	256 (100)	246 (100)	25 (100)
PENDING IN SUPERIOR COURT	159	60	56	•44 • • • •	2
TOTAL INDICIMENTS	599	260	312	290	27

NOTE: Numbers in parentheses are percentages.



SENTENCES BY COUNTY 9/1/78 - 12/31/81,

	KINGS	BRONX	NEW YORK	QUEENS	RICHMOND	CITYWIDE
5 YEARS PROBATION	141 (52)	33 (23)	57 (38)	43 (45)	6 (40)	280 (41)
JAIL-LESS THAN 4 YRS	20 (7)	23 (16)	27 (18)	21 (22)	1 (7)	92 (14)
Y.O. SUBTOTAL	161 (59)	56 (39)	84 (56)	64 (67)	7 (47)	372 (55)
3 YEARS	6l (22)	14 (10)	17 (11)	13 (14)	4 (26)	109 (16)
4	6 (2)	5 (3)	6 (4)	0	0	17 (3)
4-1/2	9 (3)	15 (10)	9 (6)	4 (4)	0	37 (5)
₉ 5	7 (3)	8 (5)	2 (1),	0	0	17 (3)
6	9 (3)	13 (9)	12 (8)	9 (9)	0	43 (6)
7	8 (3)	14 (10)	2 (1)	3 (3)	0	27 (4)
8	l (0)	4 (3)	1 (1)	0	1 (7) ·	7 (1)
9	3 (1)	7 (5)	5 (3)	2 (2)	0	17 (3)
10	4 (2)	5 (3)	4 (3)	1 (1)	2 (13)	16 (2)
Life	4 (2)	4 (3)	8 (6)	0	1 (7)	17 (3)
J.O. SUBTOTAL	112 (41)	89 (61)	66 (44)	32 (33)	8 (53)	307 (45)

TOTAL SENTENCED	273 (100)	145 (100)	150 (100)	96 (100)	15 (100)	6, 100)
PENDING SENTENCE	* 55	23	55	14	2	149
TOTAL CONVICTIONS	330	168	205	110	17	830

NOTE: All sentences indicated are maximums. For juvenile offenders, the minimum sentence is 1/3 the maximum, except when the sentence is life; then, the minimum sentence can range from five to nine years.

NOTE: Numbers in parentheses are percentages

*: 2 cases were abated while awaiting sentence.

group". NOTE: Numbers in parentheses are percentages.

. L ..

JUVENILE OFFENDERS VICTIMS

AGE	VICTIMS
0 - 12 YEARS	184 (9)
60 +	232 (11)
OTHER E.V.G.	24 (1)
E.V,G. SUBTOTAL	440 (21)

13 - 19	868 (42)
20 - 29	258 (12)
30 - 39	140 (7)
40 - 49	134 (6)
50 - 59	ll8 (6)
OTHER NON-E.V.G.	114 (6)
NON-E.V.G. SUBTOTAL	1632 (79)

TOTAL VICTIMS 2072 (100)

NOTE: E.V.G. denotes that the victim is a member of an "especially vulnerable

NOTE: Numbers on this table relect information gathered from a select group of cases for which victimization data was available.

Η


JUVENILE OFFENDERS STATEWIDE ARRESTS BY COUNTY 9/1/78 - 12/31/81

	SUBURBAN	UPSTATE	NEW YORK CITY	STATEWIDE
Albany Allegany Bronx		¹ 46 (0.9) 1 (0)	872 (16.5)	
Broome Cattaraugus		2 (0) 2 (0)		
Cayuga Chautaugua Chemung Chenango		5 (0.1) 2 (0) 2 (0)		
Clinton Columbia Cortland		2 (0)	٠	
Delaware Dutchess Erie Essex		2 (0) 1 (0) 12 (0.2) 59 (1.1)		
Franklin Fulton Genesee Greene		1 (0º) 1 (0)		
Hamilton Herkimer		2 (0)		
Jefferson Kings Lewis			1834 (34.6)	
Livingston Madison Monroe Montgomery		1 (0) 48 (0.9)		
Nassau New York	103 (2.0)	16 (0.2)	1066 (20.1)	
Niagara Oneida Onondaga Ontario		16 (0.3) 7 (0.1) 53 (1.0)		
Orange Orleans		21 (0.4)		
Oswego Otsego Putnam		2 (0) 3 (0.1) 2 (0)		
Queens Rensselaer		10 (0.2)	719 (13.6)	
Richmond Rockland St. Lawrence	17 (0.3)	6 (0.1)	81 (1.5)	
Saratoga Schenectady Schoharie Schuyler		4 (0.1) 7 (0.1)		-
Seneca Steuben	166 (3.1)	1 (0)		
Suffolk Sullivan Tioga	100 (3.1/	1 (0)		
Tompkins Ulster Warren		10 (0.2)		
Washington Wayne Westchester Wyoming Yates	105 (2.0)	3 (0.1)		
	391 (7.4)	335 (6.3)	4572 (86.3)	5298 (100)

and the second se

I

.



JUVENILE OFFENDERS	
STATEWIDE ARRESTS BY CHA	RGE
9/1/78 - 12/31/81	


	SUBURBAN	UPSTATE	NEW YORK CITY	STATEWIDE
Robbery 1°	147 (38)	113 (34)	2,200 (48)	2,460 (4
Robbery 2°	75 (19)	58 (17)	1,364 (30)	1,497 (2
Assault l°	15 (4)	17 (5)	168 (4)	200 (4
Burglary 1°	27 (7)	13 (4)	52 (1)	92 (2
Burglary 2°	47 (12)	. 35 (10)	65 (1)	147 (3
Arson 1° + 2°	16 (4)	33 (10)	70 (2)	119 (2
Rape l°	29 (7)	27 (8)	253 (6)	309 (6
Sodomy 1°	17 (4)	23 (7)	83 (2)	123 (2
Kidnap 1° + 2°	0 (0)	0 (0)	6 (0)	6 (0
Att. Murder 2°	7 (2)	4 (1)	136 (3)	147 (3
Murder 2°*	11 (3)	12 (4)	123 (3)	146 (3
Other	₩		4 (0)	4 (0
Unknown			48 (1)	48 (1
Total	391 (100)	335 (100)	4,572 (100)	5,298 (1

13.1

*Includes Manslaughter 1° Note: Numbers in parentheses are percentages.

1

 \hat{O}



STATEWIDE INDICTMENTS BY COUNTY

9/1/78 - 12/31/81

	SUBURBAN	UPSTATE	NEW YORK CITY	STATEWIDE
Albany Allegany Bronx Chautaugua Chemung Dutchess Erie		21 (1.1) 1 (.1) 3 (.2) 3 (.2) 2 (.1) 13 (.7)	260 (14.6)	
Genesse Herkimer Kings Livington Monroe Nassau	45 (2,5)	$ \begin{array}{c} 13 (.7) \\ 1 (.1) \\ 1 (.1) \\ 2 (.1) \\ 16 (.9) \end{array} $	599 (33.8)	
Nassau New York Niagara Oneida Onondaga Orange Oswego	45 (2.5)	$\begin{array}{c} 4 & (\ .2) \\ 8 & (\ .4) \\ 25 & (1.4) \\ 7 & (\ .4) \\ 2 & (\ .1) \end{array}$	312 (17.6)	
Queens Rensselaer Richmond Rockland St. Lawrence Saratoga Schenectady	4 (.2)	5 (.3) 11 (.6) 2 (.1) 4 (.2)	290 (16.4) 27 (1.5)	
Steuben Suffolk Ulster	53 (3.0)	2 (.1)		
Wayne Westchester Yate s	45 (2.5)	3 (.2) 1 (.1)		
·	147 (8.3)	138 (7.8)	1488 (83.9)	1773 (100)

Note: Number in parentheses are percentages.

	5/1	.//0 = 12/31/	01		
	SUBURBAN	UPSTATE	N.Y.C.	STATEWIDE	
Guilty-Trial Guilty-Plea	7 (6) 95 (78)	10 (8) 69 (56)	50 (4) 780 (67)	67 (5) 944 (67)	
Total Convictions	102 (84)	79 (64)	830 (71)	1,011 (72)	
Acquitted Dismissed	2(1.5) 2(1.5)		30 (3) 63 (5)	33 (2) 76 (6)	
	4 (3)	12 (10)	93 (8)	109 (8)	
	•				
Other*	16 (13)	33 (26)	244 (21)	293 (20)	
					
	· · · · · · · · · · · · · · · · · · ·				
TOTAL	122 (100)	124 (100)	1,167 (100)	1,413 (100)	
*Includes removals from Superior Court, pleas to non-JO charges, indictment consolidations, and other dispositions.					
Note: Numbers in p	arentheses	are percentag	jes.		
		. · ·			

K

1 ...

JUVENILE OFFENDERS

STATEWIDE DISPOSITIONS OF INDICTED CASES 9/1/78 - 12/31/81

 \mathbf{L}

JUVENILE OFFENDERS STATEWIDE SENTENCES

1/1/80 - 12/31/81

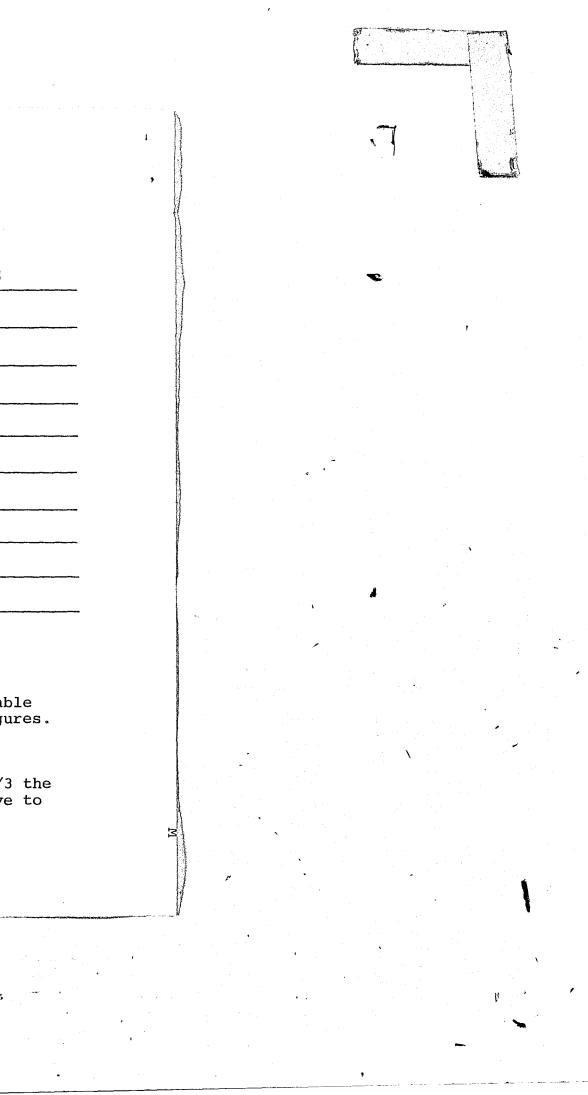
	SUBURBAN	UPSTATE	NEW YORK CITY	STATEWIDE
36 MONTHS**	16 (55)	10 (28)	105 (36)	131 (37)
37 - 53**	3 (10)	5 (14)	39 (13)	47 (13)
54 - 71	1 (4)	2 (5)	45 (15)	48 (14)
72 - 95	5 (17)	12 (33)	58 (20)	75 (21)
96 - 107	0	1 (3)	4 (1)	5 (1)
108 - 143	2 (7)	5 (14)	24 (8)	31 (9)
144 - 180	0	0	4 (1)	4 (1)
	0	0	10 (3)	10 (3)
Life	2 (7)	1 (3)	2 (1)	5 (1)
TOTAL SENTENCES	29 (100) (8)	36 (100) (10)	291 (100) (82)	356 (100) (100)


*At the time of this report, complete 40 month sentencing figures are not available for upstate and suburban counties. See table G for complete New York City figures.

**Includes juveniles sentenced as "youthful offenders".

NOTE: All sentences indicated are maximums; generally, the minimum sentence is 1/3 the maximum. When the maximum sentence is life, the minimum can range from five to nine years.

NOTE: Numbers in parentheses are percentages.





END